

Transportation Planning for the Palm Beaches

Transportation Improvement Program FY 2017-2021

Adopted June 2016 www.PalmBeachMPO.org/TIP

As Amended: #1 September 15, 2016 #2 October 20, 2016 #3 December 12, 2016

2300 North Jog Road • 4th Floor • West Palm Beach, FL 33411 • 561-684-4170

Public participation is solicited without regard to race, color, national origin, age, sex, religion, disability or family status. Persons who require special accommodations under the American with Disabilities Act or translation services for a meeting, free of charge, or for complaints, questions or concerns about civil rights, please contact: Malissa Booth at 561-684-4143 or email MBooth@PalmBeachMPO.org. Hearing impaired individuals are requested to telephone the Florida Relay System at #711.



Transportation Planning for the Palm Beaches

TRANSPORTATION IMPROVEMENT PROGRAM

FY 2017-2021

This Transportation Improvement Program was developed consistent with federal and state requirements. State and federally funded projects were approved by the Palm Beach MPO on June 16, 2016.

Mayor Susan Haynie

MPO Chair

The preparation of this report was financed in part through grants from the Federal Highway Administration and Federal Transit Administration, U.S. Department of Transportation; the Florida Department of Transportation; and participating local governments. The contents of this report do not necessarily reflect the official views or policy of the U.S. Department of Transportation.

2300 North Jog Road ● 4th Floor ● West Palm Beach, FL 33411 ● 561-684-4170 www.PalmBeachMPO.org

2017-2021 TRANSPORTATION IMPROVEMENT PROGRAM PALM BEACH

TABLE OF CONTENTS

Executive Summary	4
Funding Summary	13
Map of Major Projects	15
Project Listing by Type	
SIS Capacity	17
Major MPO Projects	29
Local Initiative Program	34
Transportation Alternative Program	42
Major Maintenance	47
Minor Projects	53
O&M - Roadways	67
O&M - Transit	109
Airports	113
Railroads	122
Seaports	128
Other Federal & State Projects	130
Glossary	Appendix A
MPO Priority Projects	Appendix B
Annual Listing of Obligated Projects	Appendix C
TIP Amendments & Modifications	Appendix D
Eastern Federal Lands Highway Division FY17-20 TIP	Appendix E

EXECUTIVE SUMMARY

Overview

The Transportation Improvement Program (TIP) is a staged program encompassing a five-year period consisting of all regionally significant transportation improvements to all modes of travel in Palm Beach County. The TIP is developed through a continuous, cooperative and comprehensive effort involving the Florida Department of Transportation, the Board of County Commissioners, the Port of Palm Beach, South Florida Regional Transportation Authority and municipalities within the County. Consultation is also carried out with the Miami-Dade and Broward MPO's during the TIP process.

The TIP identifies transportation improvements funded by Federal, State and local sources in order to assist local governments within the Palm Beach MPO area with their transportation planning efforts. The TIP is based on the Florida Department of Transportation's FY 17-21 Work Program for Palm Beach County, and generally moves forward the projects in the time frame from previous TIPs. Please note that the identified projects may experience unforeseen complications and that the DOT work program and the TIP may be amended throughout the year to accommodate this.

To provide for continuity and ease of use, the projects contained in the TIP have been aggregated by type and listed in sections. The TIP provides funding for the following twelve project types:

	PROJECT TYPE	FUNDING	PERCENT OF TOTAL
1.	SIS Capacity	\$ 1,256,818,418	41.8%
2.	MPO Major Projects	\$ 162,543,609	5.4%
3.	Local Initiative Program	\$ 67,137,397	2.2%
4.	Transportation Alternative Program	\$ 11,893,344	0.4%
5.	Major Maintenance	\$ 233,934,900	7.8%
6.	Minor Projects	\$ 132,500,553	4.4%
7.	O&M – Roadways	\$ 407,707,989	13.5%
8.	O&M – Transit	\$ 568,847,766	19.5%
9.	Airports	\$ 64,360,346	2.1%
10.	Railroads	\$ 76,462,949	2.5%
11.	Seaports	\$ 7,500,000	0.2%
12.	Other Federal & State Projects	\$ 2,184,000	0.1%
TOTAL	TIP FY 2017-2021	\$ 3,009,891,271	100%

Time Frame

This document includes a five-year implementation schedule for Fiscal Year 2017 through Fiscal Year 2021 following the federal fiscal calendar which begins on July 1st and ends on June 30th (i.e. Fiscal Year 2017 addresses the dates of July 1, 2016 to June 30, 2017). However, projects utilizing state funds and some projects utilizing local funds are based on a fiscal year beginning October 1st and ending September 30th.

Prioritization

In order to be included in the TIP, a project must be consistent with the MPO adopted long-range transportation plan (LRTP). The adopted LRTP was prepared using estimates of available revenues and project and program costs and is presumed to be cost feasible. The LRTP is referenced in local comprehensive plans and seeks consistency with these plans to the maximum extent feasible. The MPO adopted a list of Priority Projects from the Plan in September and transmitted them to the FDOT for use in preparing the tentative Work Program – these are included in Appendix C and highlighted in the summary of projects section. FDOT then developed the Draft Tentative Work Program and provided the schedule of projects for creation of the TIP. The prioritization of projects in each category is explained in greater detail below.

- <u>SIS Capacity</u> These strategic intermodal system projects are prioritized by FDOT to support regional mobility.
- <u>Major MPO Projects</u> The MPO Board annually prioritizes major highway, transit and freight projects from the list of cost feasible projects in the LRTP based on the Goals, Objectives and Values in the LRTP and the annual analysis of congestion through the congestion management process.
- <u>Local Initiative Program</u> These lower cost, non-regionally significant projects are submitted to the MPO annually by local agencies and prioritized using a project scoring system based on the Goals, Objectives and Values in the LRTP.
- <u>Transportation Alternatives Program</u> These active transportation projects are submitted to the MPO annually by local agencies and prioritized through the Bicycle Trailways Pedestrian Advisory Committee (BTPAC).
- <u>Major Maintenance</u> These projects are proposed by the maintaining agencies based on the condition of the transportation infrastructure. They are larger projects representing an opportunity to enhance existing facilities through scope modifications or additions.
- <u>Minor Projects</u> These projects are advanced by agencies other than the MPO, typically with outside discretionary funding sources (e.g. local gas taxes, local impact fees, county incentive grant funds, highway safety program funds, etc.)
- <u>O&M Roadways</u> These projects are proposed by the maintaining agencies based on the condition of the transportation infrastructure and the need to operate it efficiently.
- <u>O&M Transit</u> These projects are proposed by the transit agencies to continue to operate existing services.
- <u>Airports, Railroads and Seaport</u> These projects are identified by the facility owner/operators consistent with their respective master plans.
- Other Federal & State Projects Projects shown in this section include final funding, often for administrative tasks, to complete earlier projects shown in other sections.

Summary of Projects

The following tables highlight the status of MPO Priority Projects, projects scheduled for construction in FY 2017, and some of the more significant changes between the adopted FY 16-20 TIP and the FY 17-21 TIP

Table 1: Major MPO Projects

			,					F	undi	ng in TI	IP (\$100	0's)		
Rank	Proj. No.	Project	Location	Improvement	Total Cost	< FY 17	FY 17	FY 18		FY	19	FY 20	FY 21	Summary
1	2296643	SR 7	60th St to Northlake Blvd.	Construct new 4 lane road	\$63,262	\$9,650	CST \$48,783	ROW \$4	23	ROW	\$127	ENV \$3,078	ROW \$371	Advanced from FY 20 to FY 17
2	2296644	SR 7	Okeechobee Blvd. to 60th St	Widen from 2 to 4 lanes	\$16,061	\$16,061								Construction NTP anticipated 2017
3	4193452	Southern Blvd / SR 80	L-8 Canal to W of Forest Hill	Widen from 4 to 6 lanes	\$59,317	\$5,980	PE \$4,034	CST \$48,	604	ROW	\$699			
4	4279381	SR 7	Broward Co Line to Glades Rd	Construct buffered bike lanes, shared use pathways, transit shelters and turn lane improvements	\$13,035	\$2,844	CST \$10,190							Advanced from FY 19 to FY 17
5	2331662	Glades Rd	SR 7 to Federal Highway	Construct Additional westbound lane from Airport Rd. to I-95, other turn lane extensions.	\$9,591	\$4,266	CST \$5,325							
6	4353431	FEC Railroad Crossings	Countywide	Capital for Safety/Quiet Zone infrastructure on FEC corridor	\$6,442									Fund North County
7	4297671	Tri Rail Support Facility	Northern Layover Facility	Construct new facility to enhance operation and maintenance of existing system, support Jupiter extension	\$36,150	\$4,050	CAP \$13,066	CAP \$7,	000	CAP S	\$12,034			
8	4170317	Tri Rail - New Service Extension	West Palm Beach to Jupiter	Extend commuter rail service onto the FEC corridor via the Northwood Crossover and construct 3 new stations – 45th Street, PGA Blvd, and Toney Penna Dr.	\$75,000									Fund remaining capital costs, resolve FEC access fee, establish local O&M funding source
9a	4347352	Palm Tran - Support Facility	Delray Beach: Congress Ave	Expand existing maintenance facilities	\$9,800	\$1,500								Advanced from FY 17 to FY 16
9b	4347342	Palm Tran - Support Facility	West Palm Beach: Electronics Way	Expand existing maintenance facilities										Palm Tran no longer pursuing project
10	4304581	Tri Rail	East side of Military Tr S of Glades Rd	Construct second Tri Rail station in Boca Raton on CSX/SFR corridor	\$18,500		CAP \$1,500	CAP & \$17,	000					
11	2296584	Atlantic Ave	SR 7 to W of Lyons Rd	Widen from 2 to 4 lanes	\$16,900	\$40	PE \$1,710					ROW \$3,000	ROW \$8,000	Fund Construction
12	4383861	US 1	Camino Real to Indiantown Rd	New express bus service with associated multimodal corridor improvements	\$54,500							PLN \$520	PLN \$1,500	
13		Boutwell Road	Lake Worth Road to 10th Ave North	Widen from 2 to 3 lanes	\$9,200									Fund Construction

Table 2: Local Initiative Program

		local iiiitia	tive Program		Total				Fund	ing in TIP (\$1	NNO's)		
Rank	Proj. No.	Project	Location	Improvement	Cost	< FY 17	F۱	/ 17	FY 18	FY 19	FY 20	FY 21	Summary
1	4351581	Southern Blvd.	At Sansbury's Way Intersection	Add EB right, second WB left and widen C-51 canal bridge	\$8,117	\$835	ENV		RRU \$7,242 CST				,
2	4351591	SE Avenue G	Main St. to SE 9th St/ Gove Elementary School	Construct sidewalk on the S side of SE Ave G	\$739	\$209	CST	\$530					
3	2298963	SR 710 Beautification	W of Australian Ave to Dixie Hwy	Install median irrigation and landscaping	\$1,220		PE	\$105	CST \$1,115				
4	4351601	Palmetto Park Rd	SR 7 to NW 2nd Ave	Construct 10-ft+ multi-use pathway on the south side of roadway	\$3,155	\$572			CST \$2,583				
5	4328832	PGA Blvd	Mirasol/Ave of Champions to US 1	Install Adaptive Traffic Control System	\$2,118	\$355	CST	\$1,763					
6	4317611	Palm Tran	Systemwide Fare Collection	Implement Easy Card interface, Mobile ticketing	\$1,320	\$1,320							
7	4328833	W Indiantown Road	Island Way to US 1	Install Adaptive Signal Technology. Install patterned pavement crosswalk improvements at signalized intersections from 67th Road to Alt A1A. (combined w/ 436895.1)	\$3,922		PE	\$520		CST \$3,402			
8	2297444	US 1	11th Street to Silver Beach Blvd.	Install decorative street lights on east side of corridor	\$1,420				PE \$360				Reduce limits to 12th Street to 27th Street to coincide with Riviera Beach utility burial, Fund Construction
9	4383841	Australian Ave.	1st Street to Blue Heron Blvd.	Install decorative street lighting	\$3,434					PE \$180		CST \$3,254	
10	4368931	Congress Ave.	Columbia Medical Plaza to Blue Heron Blvd.	Install decorative street lighting	\$2,402		PE	\$510		CST \$1,887		ENV \$5	
11	4368941	Bridge Replacement	Florida Mango Rd (L-2) Seminole Dr (L-16) Sandalfoot (E-1-E) New England Bl (E-1) Barwick Rd (L-30) El Claire Ranch (L-30)	Replace bridges; introduce bike/ped facilities where missing and maximize vertical clearance to promote waterway navigation.	\$6,424		PE	\$1,010	ENV \$40		CST \$5,374		
12	4344271	SR. 80	at CR 880 Intersection	Install street lighting	\$345	\$285			CST \$60				
13	4368961	Lowson Blvd/ SW 10th St	Military Trail to SE 6th Ave	Install bike lanes and sidewalks (via LAP)	\$4,792				PE \$5		CST \$4,787		

Table 2: Local Initiative Program (Continued)

			tive Program	(Total			Fund	ing in TIP (\$1	000's)		
Rank	Proj. No.	Project	Location	Improvement	Cost	< FY 17	FY 17	FY 18	FY 19	FY 20	FY 21	Summary
14	4368971	Fiber Optic Cable Installation	Seminole Pratt - SR 80 to Northlake Blvd, Lyons Rd - Lantana Rd to Boynton Beach Blvd, Lawrence Rd - Hypoluxo Rd to Boynton Beach, Military Trail - Linton Blvd to Glades/Butts Rd	Install fiber optic communication cable to connect additional traffic signals to ITS network	\$3,462			PE \$260		CST \$3,202		
15	4368991	Hamlin Blvd	190th St to 180th Ave N	Construct a 6-ft pathway	\$910			PE \$160		CST \$750		
16	4383871	Video Camera Detection	27 mast arm traffic signals with loop detection	Replace inductive loops with video camera detection	\$1,310			PE \$310				Fund Construction
17	4383881	Clint Moore Road	Congress Ave to NW 2nd Ave.	Construct 8-ft+ shared use pathway on the south side of the corridor	\$1,505			PE \$310				Fund Construction
18	4383891	Swinton Ave	S 10th St to NE 4th St	Widen to provide two 10-ft travel lanes, 4-ft bike lanes and 6-ft sidewalks. Add street lighting, drainage, landscaping.	\$2,110			PE \$360				Fund Construction
19	4383901	Two New WPB Trolley Routes	Tri-Rail Station to northern and southern WPB	Purchase seven (7) vehicles to support new trolley service	\$1,505				CAP \$1,505			
20	4383921	Palm Tran Bus Shelters	Various locations along existing bus routes	Construct 30 transit shelters	\$600				CAP \$600			
21	4383961	WPB Trolley Shelters	Seven locations along existing trolley lines	Construct trolley shelters	\$571					CAP \$571		
22	4383941	Homewood Blvd	Old Germantown Rd to Lowson Blvd	Install bike lanes and sidewalks	\$1,261				PE \$360			Fund Construction
23	4383951	George Bush Blvd	NE 2nd Ave to A1A	Widen to provide two 10-ft travel lanes, 5-ft bike lanes and 5-6 ft sidewalks. Add street lighting, drainage, landscaping.	\$2,927				PE \$510			Fund Construction
24	4383991	New Boca Raton Trolley	Tri-Rail Station to Downtown and Downtown Circulator	Purchase seven (7) vehicles to support new trolley service	\$1,505					CAP \$1,505		

Table 2: Local Initiative Program (Continued)

					Total			Fund				
Rank	Proj. No.	Project	Location	Improvement	Cost	< FY 17	FY 17	FY 18	FY 19	FY 20	FY 21	Summary
25	4384001	Existing Delray	Tri-Rail Station to	Replace four (4) vehicles	\$860					CAP \$860		
25	4384001	Beach Trolley	Atlantic Ave/A1A	Replace four (4) vehicles	\$60U					CAP \$860		
26	4384021	NE 5th Ave	Boca Raton Road to	Construct 6-ft sidewalk on	\$885				PE \$360			Fund Construction
20	4384021	NE SUI AVE	NW 20th St	west side	2002				PE \$300			Fund Construction
	4352071	Reserve Box		Construction funding for					\$382	\$1,541	\$26,161	
	43520/1	Reserve Box		Local Initiative Projects					Ş36Z	\$1,541	\$20,101	

Table 3: Transportation Alternatives Program

				Aiternatives		Total				Fund	ing in TIP (\$1000	's)		
Rank	Applicant	Proj. No.	Project	Location	Improvement	Cost	-	Y 17	F	Y 18	FY 19	FY 20	FY 21	Summary
1	Lake Worth	4350841	5th Avenue	South A Street to South F Street	Improve city right-of-way to construct shared-use path, benches, landscaping and decorative crosswalks	\$1,164	TA, LF	\$1,159						
2	Delray Beach	4350801	NE 2nd Ave	George Bush Blvd to NE 13th St	Construct sidewalks, add designated bike lanes, reduce vehicle travel lane widths, install landscaping	\$733	TA, LF	\$729						
3	West Palm Beach	4351461	Tamarind Ave	Banyan Blvd to Palm Beach Lakes Blvd	Construct sidewalk on west side of corridor, install pedestrian lighting and landscaping	\$959	TA, LF	\$953						
4	Delray Beach	4368721	NE 2nd Ave	NE 13th St to NE 22nd St	Construct sidewalks, add designated bike lanes, reduce vehicle travel lane widths, install landscaping	\$1,629			TA, LF	\$1,624				
5	Palm Beach County	4369301	Safe Routes to Schools	Australian Ave - 9th St to 13th St Kirk Road - Forest Hill Blvd to Pot O' Gold St. Military Trail – Dolphin Dr to Old Military Tr	Install overhead school zone flashers	\$482			TA, LF	\$476				

Table 3: Transportation Alternatives Program (Continued)

		•			i rogram (oor	Total			Func	ling in	TIP (\$1000	's)		
Rank	Applicant	Proj. No.	Project	Location	Improvement	Cost	FY 17		FY 18		FY 19	FY 20	FY 21	Summary
6	West Palm Beach	4369321	North Shore Neighborhood	Residential Streets bounded by 45th St, Congress Ave, Australian Ave and Lake Mangonia	Construct ADA compliant ramps and sidewalks, enhanced crosswalks, and signage	\$574		TA, LF	\$568					
7	Royal Palm Beach	4368741	Okeechobee Blvd	Folsom Rd to SR 7 and Partridge Lane south of Okeechobee Blvd.	Install pedestrian and roadway lighting	\$1,542		TA, LF	\$1,537					
8	Delray Beach	4382891	Seacrest Blvd	NE 22nd Street to Gulfstream Blvd	Add green bike lanes,wider sidewalks, brick crosswalks and school zone lighting	\$1,704	PE \$5			TA, LF	\$1,699			
9	Tequesta	4287181	US 1	Beach Rd to Martin County Line	Add buffered bike lanes, street trees and signage.	\$3,749	ENV \$60	TA, DS, DDR	\$3,689					Construction in FY 18 to coordinate with RRR project
10	Wellington	4383061	Binks Pointe Pathway	Binks Forest Dr. to Flying Cow Road	Construct Multi-use pathway to connect to Wellington Environmental Preserve	\$549	PE \$7			TA, LF	\$542			
11	Royal Palm Beach	4382901	ADA Update	Various	Upgrade existing sidewalks to ADA standards in residential neighborhoods	\$839	PE \$5			TA, LF	\$834			
12	Belle Glade	4382911	Missing Sidewalks	Various	Construct missing sidewalks near schools	\$877	PE \$180			TA, LF	\$697			
13	West Palm Beach	4383851	ADA Update	Various	Upgrade existing sidewalks to ADA standards near schools	\$879	PE \$5			TA, LF	\$874			

Table 4: FY 2017 Construction/Implementation Projects

Project Number	Location	Improvement	Funding
229664.3	SR-7 From 60th Street To Northlake Blvd.	New 4L Divided Road	Federal & State - \$53.6M
434273.2	I-95 from C-18 To Martin County Line	Resurfacing	State - \$5.4M
233166.2	Glades Road From SR-7 To US-1	Intersection Improvement	State - \$5.3M
427938.1	SR-7 From Broward County Line To Glades Road	Bike Lane/Shared Use Path & Intersection Improvements	Federal & State - \$10.1M
428719.1	Military Trail From Lake Worth Road To S Of Southern Blvd.	Resurfacing	Federal & State - \$10.2M
431645.1	Military Trail At Northlake Blvd.	Add Westbound right turn lane	State & Local - \$700K

Table 4: FY 2017 Construction/Implementation Projects (Continued)

Project	, <u>-</u>		
Number	Location	Improvement	Funding
432349.1	SR-7 From .7 Miles North of Clint Moore Road to Atlantic Ave.	Resurfacing & New Sidewalk on East	State - \$4.9M
435144.1	Blue Heron From 200Ft W. of Ave. S to 200Ft E. of Ave. S	Increase Radii for Heavy Vehicles, upgrade pedestrian facilities	State - \$859K
437165.1	Boynton Beach Blvd. @ Winchester Park Blvd.	Upgrade to Mast Arms	State - \$525K
435101.1	Lyons Road From Norte Lago to Pine Springs Drive	Reconstruct Road for Cornering Safety	State - \$3.9M
2003501	Camino Real Over Intracoastal Waterway	Bridge Rehabilitation	County – \$6.0M
2013526	Flavor Pict From SR-7 to Lyons Rd	New 2L Facility	County – \$4.5M
2013528	Haverhill Rd From N. of Caribbean Blvd to SR-710	Upgrade from 2L to 5L Facility	County – \$9.0M
2013522	Hood Rd From E. Turnpike to W. of Central Blvd	Upgrade from 2L to 4L Facility	County – \$6.4M
2013527	Lyons Rd From Clint Moore Rd to Atlantic Ave	Upgrade from 2L to 4L Facility	County – \$9.7M
2003503 A	Northlake Blvd From E. of Seminole Pratt Whitney Rd to E. of Hall Blvd	Upgrade from 2L to 4L Facility	County – \$3.0M
2013529	Roebuck Rd From Jog Rd to Haverhill Rd	Upgrade from 2L to 5L Facility	County – \$3.2M
1997511	Seminole Pratt Whitney Rd From Orange Blvd to S. of Northlake	Upgrade from 2L to 4L Facility	County – \$7.4M
2003514	Silver Beach Rd From E. of Congress Ave to Old Dixie Hwy	Upgrade from 2L to 3L Facility	County – \$4.0M

Table 5: Proposed Modifications to Existing Projects

Project Number	Location	Improvement	Funding
433109.4	I-95 From Broward County Line to South of Glades Road	Managed Lanes	Federal & State – \$50.4M in FY17
433109.5	I-95 From South of Glades Road to Linton Blvd.	Managed Lanes	Federal & State – \$98.9M in FY19
406144.1	Florida Turnpike from Lantana Plaza to Lake Worth Rd	Widen 4 to 8 Lanes	Turnpike - \$155M in FY18
417132.1	Florida Turnpike from Glades Rd to Atlantic Ave	Widen 6 to 8 Lanes	Turnpike - \$229M in FY20
418214.1	Florida Turnpike from Palm Beach C/L to Glades Rd	Widen 6 to 8 Lanes	Turnpike - \$224M in FY21

Public Involvement Process

The Palm Beach MPO adopted the FY 2017-2021 TIP at a public meeting of the MPO Board on June 16, 2016. The following opportunities for public review and comment were offered for more than 30 days prior to the public meeting:

- Website The Draft FY 2017-2021 TIP document in PDF form, Notice of the Public Meeting and an online public comment form were posted to www.PalmBeachMPO.org.
- Newspaper advertising Provided notice of the Public Meeting and advised of the various opportunities for viewing the Draft TIP document and for asking questions and offering public comments as follows: Palm Beach Post Display ads were published in the main section of the paper on May 19, 2016 and June 5, 2016; Spanish translated display ads were published in free weekly editions of el Latino Semanal on May 27, 2016 and June 10, 2016.
- MPO Office document review Opportunities for members of the public to review a copy of the Draft TIP and ask questions at the MPO office were noticed on the website and in all newspaper ads.
- Public libraries Public notices were emailed to all Palm Beach County public library branches and all municipal libraries with a request to post attached notices for public review, including online access of the Draft FY 2017-2021 TIP document for public review and comment.
- MPO Committees The Draft TIP was recommended for approval by the MPO's Technical Advisory Committee (TAC), Citizens Advisory Committee (CAC) and Bicycle Trailways Pedestrian Advisory Committee (BTPAC).
- MPO Board meeting Public comments were heard at the publicly noticed MPO Board meeting on June 16, 2016.

Funding

A typical project includes a Project Development and Environment (PD&E) phase, a Design (PE) phase, a Right of Way (ROW) phase and a Construction (CST) phase. Costs on the TIP pages will have historical costs, five years of the current TIP and projected future costs to complete the project consistent with the CF Plan. For some ongoing programs, such as resurfacing, safety or operational project, there may not be a total cost provided but rather additional details on that program.

The Transportation Improvement Program (TIP) is financially constrained for each year. Federally funded projects identified in the TIP can be implemented using current proposed revenue sources based on the Florida Department of Transportation Tentative Work Program and locally dedicated transportation revenues. All Projects funded by the Florida Department of Transportation (FDOT) with federal or non-federal dollars are included in a balanced 36-month forecast of cash and expenditures and a five-year finance plan supporting the FDOT Work Program. All local government projects (non-federally funded) that are included in the TIP are part of member local government's capital improvement programs. The following table provides a summary of federal, state and local funding codes as well as the dollar amounts allocated to projects within each funding code by fiscal year. Note that all project costs are shown in year of expenditure dollars, meaning the costs reflect the adjusted value of the work at the time the funds will be expended on the project.


Palm Beach MPO	Transportation	Improvement Prov	gram - EV 2017 - 1	2021
	Hallsbullation	111101075115111 F10	ulalli - F 1 2011 - 2	<u> </u>

Fund Code/ Federal	Name	2017	2018	2019	2020	2021	Total
5307	FEDERAL TRANSIT ADMINISTRATION	49,308,503	26,703,650	27,003,650	23,638,650	25,896,650	152,551,103
5311	FTA RURAL	307,535	307,535	307,535	307,535	307,535	1,537,675
5339	FEDERAL TRANSIT ADMINISTRATION	6,637,601	0	0	0	0	6,637,601
ACBR	ADVANCE CONSTRUCTION (BRT)	5,020,000	0	0	0	1,800,000	6,820,000
ACNP	ADVANCE CONSTRUCTION NHPP	63,403,513	28,665,560	49,962,325	39,573,736	25,442,209	207,047,343
ACSU	ADVANCE CONSTRUCTION (SU)	7,299,823	0	0	0	0	7,299,823
CM	CONGESTION MITIGATION - AQ	2,199,190	0	0	0	0	2,199,190
FAA	FEDERAL AVIATION ADMIN	7,312,500	840,000	3,075,000	3,375,000	0	14,602,500
FTA	FEDERAL TRANSIT ADMINISTRATION	205,185	0	0	0	0	205,185
HSP	HIGHWAY SAFETY PROGRAM	1,753,110	756,934	1,070,058	4,410,825	0	7,990,927
NHRE	NAT HWY PERFORM - RESURFACING	2,441,793	0	0	0	0	2,441,793
RHH	RAIL HIGHWAY X-INGS - HAZARD	1,127,659	•	0	0	0	1,127,659
RTA	SFRTA SURFACE TRANSPORTATION PROGRAM, ANY AREA	666,000	666,000	666,000	666,000	666,000 0	3,330,000
SA SU	SURFACE TRANSPORTATION PROGRAM, ANY AREA SURFACE TRANSPORTATION PROGRAM, PALM BEACH MPO	17,372,435 36,149,414	13,916,938 15,822,653	12,814,096 19,014,783	111,000 19,809,423	19,830,307	44,214,469 110,626,580
TALT	TRANSPORTATION ALTS- ANY AREA	230,853	1,500,865	1,681,680	19,009,423	19,630,307	3,413,398
TALU	TRANSPORTATION ALTS- >200K	1,597,136	1,597,043	1,558,544	0	0	4,752,723
Federal Subtota		203.032.250	90,777,178	117,153,671	91,892,169	73,942,701	576,797,969
State	u	203,032,200	30,777,170	111,100,011	31,032,103	13,342,701	010,101,000
BG	BLOCK GRANT	5,025,177	5,155,087	5,325,275	5,591,538	5,759,284	26,856,361
BNBR	AMENDMENT 4 BONDS (BRIDGES)	0	0	0	0	100,000,000	100,000,000
BRRP	STATE BRIDGE REPAIR & REHAB	4,316,971	5,128,534	1,552,866	1,093,709	0	12,092,080
CIGP	COUNTY INCENTIVE GRANT PROGRAM	500,000	0	2,852,481	1,574,883	1,672,052	6,599,416
D	UNRESTRICTED STATE PRIMARY	15,549,229	15,429,099	15,810,723	16,199,726	13,731,308	76,720,085
DDR	DISTRICT DEDICATED REVENUE	28,741,543	40,891,338	25,810,916	15,526,699	39,038,253	150,008,749
DI	ST S/W INTER/INTRASTATE HWY	33,111,173	150,000	58,061,270	75,335,598	12,420,000	179,078,041
DIH	STATE IN-HOUSE PRODUCT SUPPORT	1,087,796	1,218,616	1,232,021	389,524	1,023,118	4,951,075
DIS	STRATEGIC INTERMODAL SYSTEM	0	0	3,000,000	0	0	3,000,000
DITS	STATEWIDE ITS - STATE 100%.	1,364,100	1,398,203	1,433,157	1,468,986	1,505,711	7,170,157
DPTO	STATE - PTO	3,508,329	12,452,777	9,098,995	375,000	0	25,435,101
DS	STATE PRIMARY HIGHWAYS & PTO	50,193,499	22,975,672	10,530,508	3,654,905	22,781,836	110,136,420
FCO	PRIMARY/FIXED CAPITAL OUTLAY	85,000	0	0	0	0	85,000
GMR	GROWTH MANAGEMENT FOR SIS	7,475,804	8,620,103	1,195,997	0	0	17,291,904
PKBD	TURNPIKE MASTER BOND FUND	0	0	0	378,543,320	226,498,074	605,041,394
PKYI	TURNPIKE IMPROVEMENT	18,225,244	165,337,041	7,766,607	4,487,648	2,354,500	198,171,040
PKYR PORT	TURNPIKE RENEWAL & REPLACEMENT SEAPORTS	18,654,050	9,800,866 0	21,544,506 0	528,737 0	41,155 0	50,569,314
SIWR	2015 SB2514A-STRATEGIC INT SYS	750,000 0	0	23,846,504	0	0	750,000 23,846,504
TCOR	TRANSIT CORRIDOR	865,000	865,000	23,040,304	0	0	1,730,000
TDTF	TRANS DISADV - TRUST FUND	2,732,998	2,732,998	2,732,998	2,732,998	2,732,998	13,664,990
TRIP	TRANS REGIONAL INCENTIVE PROGM	2,308,881	27,025,587	2,852,049	616,247	2,732,990	32,802,764
TRWR	2015 SB2514A-TRAN REG INCT PRG	2,300,001	481,540	2,032,043	010,247	0	481,540
State Subtotal	2010 OBZOTAK TIVWINEO INOT FINO	194,494,794	319,662,461	194,646,873	508,119,518	429,558,289	1,646,481,935
Local		,,,	3.0,002,.00	,,	333,113,513	,,	3,6 13, 10 1,000
ADR	ADVERTISING REVENUE	723,000	723,000	723,000	723,000	723,000	3,615,000
ADV	AD-VALOREM	49,920,622	49,715,045	50,905,245	52,143,052	33,807,970	236,491,934
BOCA	BOCA RATON	375,000	375,000	375,000	375,000	375,000	1,875,000
CENW	CENTURY WEST	375,000	375,000	375,000	375,000	375,000	1,875,000
DOSS	DIVISION OF SENIOR SERVICES	339,669	339,669	339,669	339,669	339,669	1,698,345
FBR	FAREBOX REVENUE	11,720,769	11,720,769	11,720,769	11,720,769	11,720,769	58,603,845
GT	LOCAL OPTION GAS TAX	75,379,000	53,329,000	44,229,000	46,229,000	33,474,000	252,640,000
IF.	IMPACT FEE	53,420,000	18,250,000	20,060,000	12,000,000	0	103,730,000
LF	LOCAL FUNDS	29,063,025	34,138,524	44,986,759	16,241,883	1,672,052	126,102,243
Local Subtotal		221,316,085	168,966,007	173,714,442	140,147,373	82,487,460	786,631,367
Grand Total		618,843,129	579,405,646	485,514,986	740,159,060	585,988,450	3,009,911,271

TIP 2017-2021 (April 1, 2016 Import with Amendments 1 & 2)

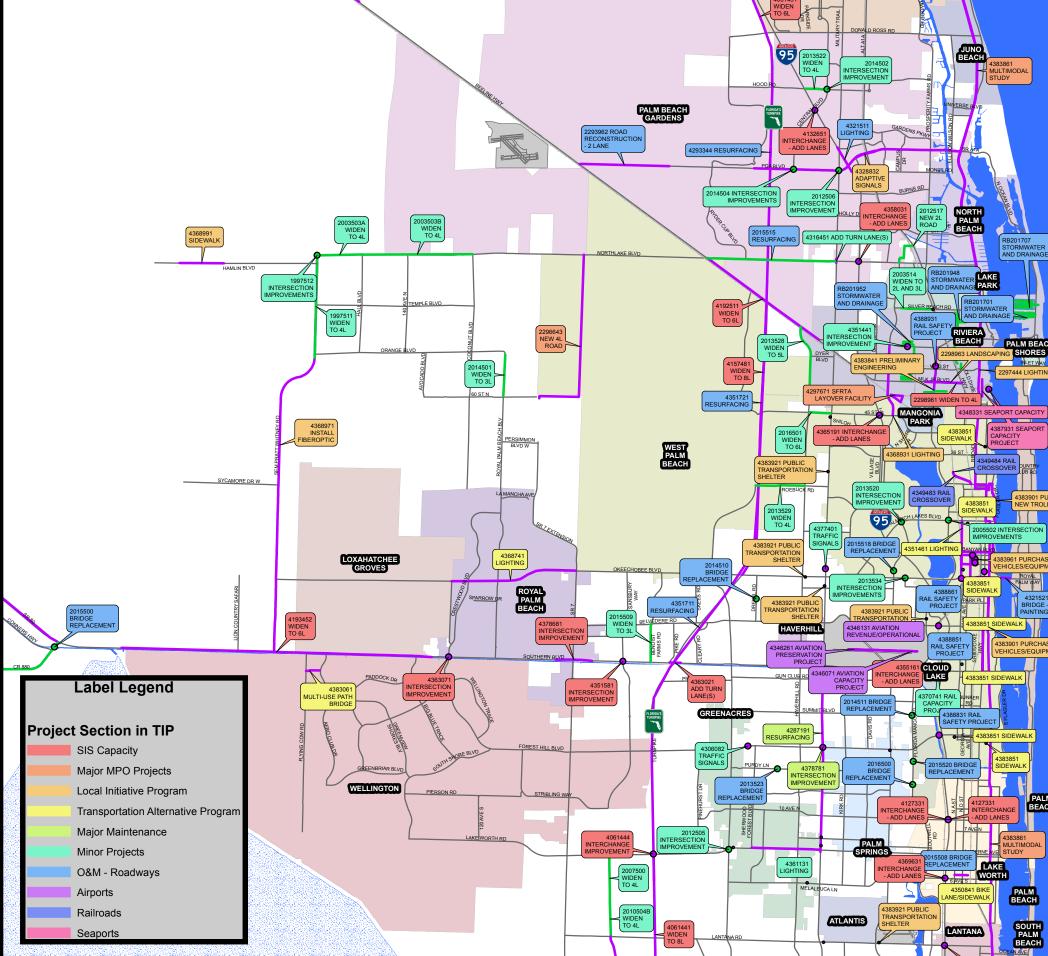
Understanding the TIP

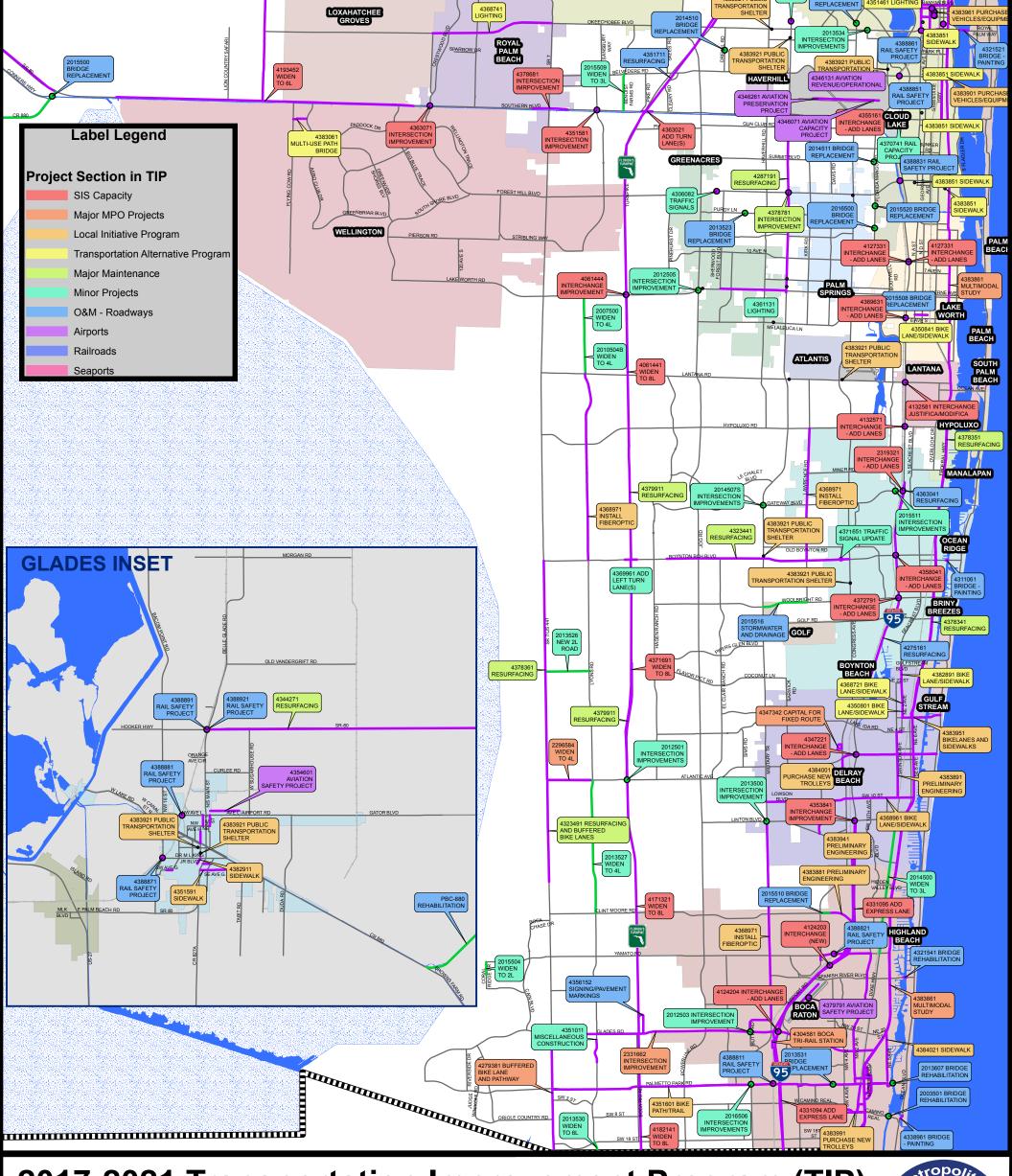
The following informational guide has been developed to assist the reader in understanding the layout and content of the TIP report.



- 1. Project Name.
- 2. Project Limits or Description.
- 3. FDOT Financial Management Number.
- 4. Length of the project in miles.
- 5. Identifies whether the project is part of the Strategic Intermodal System.
- 6. Identifies whether the project is a Regionally Significant Project.
- 7. Shows the Type of Work accomplished by the project.
- 8. Identifies the lead agency for the project.
- 9. Identifies the number of existing lanes, the number of lanes to be improved and the number of lanes to be added by the project.
- 10. Identifies how the project is referenced in the Long Range Transportation Plan (LRTP). Portions of the LRTP have been included as Appendix E to facilitate connecting the TIP projects with the LRTP.
- 11. Provides any explanatory notes for the project.
- 12. Identifies each phase, unique fund code and funding amount by fiscal year. The phase code explanations are shown in the glossary on page G1. The names of the various fund codes and funding totals for each code are shown on page 11.
- 13. Identifies any funds already encumbered/expended for the project in previous years.
- 14. Identifies any funds expected to be necessary for the project in future years beyond the five year period addressed in the TIP.
- 15. Identifies the total project cost including prior years, the current TIP and future years.

etropolita 2017-2021 Transportation Improvement Program (TIP) PALM Federal/State Projects BEACH **Local Projects** ng orga PALM BEACH





2017-2021 Transportation Improvement Program (TIP)

- Federal/State Projects
- Local Projects



Section 1 - SIS Capacity

Phase	Fund Source	2017	2018	2019	2020	2021	Total
	/SR-710 FROM NORTHLAKE ADD LANES & RECONSTRU		N BLVD/SR-708 - Proj# 41925	11	Length: 3.142 MI Lead Agency: FD0 LRTP#: Pages 112		
Description: AD	D 2 LANES (2+2) PD& E UND	ER 419348-1			· ·		
ROW	DS	0	846,705	1,023,538	0	0	1,870,243
ROW	DIH	0	18,000	0	0	0	18,000
CST	DI	0	0	0	75,060,598	0	75,060,598
CST	ACNP	0	0	0	25,000,001	0	25,000,001
Т	otal	0	864,705	1,023,538	100,060,599	0	101,948,842
	Prior Years Cost	3,823,933	Future Years Cost		To	tal Project Cost	105,772,775
Type of Work: Description: WII	(/SR-710 FROM W. OF AUSTR ADD LANES & RECONSTRU DEN & RECONST 2L TO 4L/IN PROJECT "C" 1/2 R/W FUNDS	CT ICLUDES WORK ON DI	XIE 200 METERS S OF NEW CO	DNNECTOR TO 13TH SPANISH RIVER BRII	Length: .819 MI Lead Agency: FD0 LRTP#: Pages 112 ST./ PD&E UNDER 4118041 COS DGE PROJECTS PER MPO REQU	<mark>2-116</mark> ST TO BE DEVELOPED	D/10MPO 01:
ROW	SU	4,921	0	371,232	0	0	376,153
ROW	ACNP	90.000	882.022	0.1,232	0	0	972,022
ROW	SA	15,985	0	0	0	0	15,985
ROW	SIWR	0	0	56,876	0	0	56,876
ROW	DS	0	0	00,070	863,059	0	863,059
	otal	110,906	882,022	428,108	863,059	0	2,284,095
	Prior Years Cost	64,583,530	Future Years Cost		To	tal Project Cost	66,867,625
	LAKE WORTH RD INTCHG M INTERCHANGE IMPROVEME		4061444		Length: 3.396 MI Lead Agency: FD(LRTP#: Pages 91-		
RPY	PKYI	0	1,499,999	0	1,499,998	0	2,999,997
	otal	0	1,499,999	0	1,499,998	0	2,999,997
	Prior Years Cost	46,866,349	Future Years Cost		To	tal Project Cost	49,866,346

Phase	Fund Source	2017	2018	2019	2020	2021	Total
	WIDENING ATLANTIC TO BO ADD LANES & RECONSTRUC		S) - Proj# 4371691		Length: 5.075 Lead Agency: LRTP#: Pages	: FDOT	
PE	PKYI	0	4,500,000	0	0	0	4,500,000
CST	PKBD	0	0	0	149,364,124	2,100,000	151,464,124
	otal	0	4,500,000	0	149,364,124	2,100,000	155,964,124
	Prior Years Cost	3,777,584	Future Years Cost			Total Project Cost	159,741,708
	WIDENING FROM GLADES T ADD LANES & RECONSTRUC		ANES) - Proj# 4171321		Length: 5.937 Lead Agency: LRTP#: Pages	: FDOT	
PE	PKYI	4,500,000	0	0	0	0	4,500,000
CST	PKYI	0	0	0	127,650	0	127,650
CST	PKBD	0	0	0	224,179,196	0	224,179,196
RRU	PKBD	0	0	0	5,000,000	0	5,000,000
ENV	PKYI	0	0	0	0	200,000	200,000
т	otal	4,500,000	0	0	229,306,846	200,000	234,006,846
	Prior Years Cost	4,453,100	Future Years Cost			Total Project Cost	238,459,946
	WIDENING FROM PGA BLVD ADD LANES & RECONSTRUC		(4 TO 6 LANES) - Proj# 4061	451	Length: 6.842 Lead Agency: LRTP#: Pages	: FDOT	
PDE	PKYI	0	0	0	990,000	0	990,000
т	otal	0	0	0	990,000	0	990,000
	Prior Years Cost		Future Years Cost	99,044,296		Total Project Cost	100,034,296
	WIDENING FROM SR710 TO ADD LANES & RECONSTRUC		i) - Proj# 4157481		Length: 10.82 Lead Agency: LRTP#: Pages	: FDOT	
PDE	PKYI	8,205,000	0	0	0	0	8,205,000
PE	PKYI	0	45,000	0	0	0	45,000
ENV	PKYI	0	0	1,000,000	0	0	1,000,000
Т	otal	8,205,000	45,000	1,000,000	0	0	9,250,000
	Prior Years Cost	5,101	Future Years Cost	441,974,255		Total Project Cost	451,229,356

Phase	Fund Source	2017	2018	2019	2020	2021	Total
	WIDENING LANTANA PLAZA ADD LANES & RECONSTRUC		TO 8 LANES) - Proj# 4061441		Length: 7.027 Lead Agency: LRTP#: Pages	FDOT	
CST	PKYI	0	155,299,512	2,326,000	0	0	157,625,512
RRU	PKYI	0	500,000	0	0	0	500,000
T-	otal	0	155,799,512	2,326,000	0	0	158,125,512
	Prior Years Cost	16,251,109	Future Years Cost	88,371		Total Project Cost	174,464,992
	WIDENING PALM BEACH C/L ADD LANES & RECONSTRUC		O 8 LANES) - Proj# 4182141		Length: 2.800 Lead Agency: LRTP#: Pages	FDOT	
CST	PKYI	0	0	0	0	284,500	284,500
CST	PKBD	0	0	0	0	221,398,074	221,398,074
RRU	PKBD	0	0	0	0	3,000,000	3,000,000
T	otal	0	0	0	0	224,682,574	224,682,574
	Prior Years Cost	6,506,276	Future Years Cost	1,200,000		Total Project Cost	232,388,850
Type of Work:	TH AVE NORTH IN LAKE WO INTERCHANGE - ADD LANES	·			Length: .010 N Lead Agency: LRTP#: Pages	FDOT	
Description: RE	BUILD I-95 INTERCHANGE TO	O ADDRESS CROSSR	OADS NO R/W REQUIRED				
PDE	SA	0	300,000	0	0	0	300,000
PDE	DIH	0	30,000	0	0	0	30,000
PDE	DDR	0	0	1,000,000	0	0	1,000,000
PE	DIH	0	0	0	0	30,000	30,000
PE	DI	0	0	0	0	2,620,000	2,620,000
T	otal	0	330,000	1,000,000	0	2,650,000	3,980,000
	Prior Years Cost		Future Years Cost	35,888,136		Total Project Cost	39,868,136

Phase	Fund Source	2017	2018	2019	2020	2021	Total
Type of Work:	H AVENUE SOUTH - Proj# 4 INTERCHANGE - ADD LANES	•			Length: 2.416 Lead Agency: LRTP#: Pages	: FDOT	
Description: SO	ME WORK IS OFF-SHS ON 61	H AVENUE EAST AND	WEST OF I-95.				
PE	DIH	0	50,000	0	0	0	50,000
PE	DS	0	750,000	0	0	0	750,000
ROW	ACNP	0	0	0	0	4,818,146	4,818,146
Т	otal	0	800,000	0	0	4,818,146	5,618,146
	Prior Years Cost	974,851	Future Years Cost	6,805,370		Total Project Cost	13,398,367
Type of Work:	LANTIC AVE/SR-806 INTERCINTERCHANGE - ADD LANES	Í		NIGE MASTER DI AN #4	Length: .964 I Lead Agency: LRTP#: Pages	: FDOT	
•							
ROW	DS	678,304	226,966	1,549,765	0	0	2,455,035
ROW	DIH	70,000	34,000	0	0	0	104,000
RRU	DDR	0	450,000	0	0	0	450,000
CST	DS	0	97,657	0	0	0	97,657
ROW	DDR	0	815,034	0	0	0	815,034
RRU	ACNP	0	1,443,048	0	0	0	1,443,048
CST	SA	0	315,900	0	0	0	315,900
CST	ACNP	0	4,929,418	0	0	0	4,929,418
	otal	748,304	8,312,023	1,549,765	0	0	10,610,092
	Prior Years Cost	2,434,509	Future Years Cost			Total Project Cost	13,044,601
	DYNTON BEACH BLVD/SR-80 INTERCHANGE - ADD LANES		E - Proj# 4358041		Length: 2.523 Lead Agency: LRTP#: Pages	: FDOT	
PE	ACNP	0	0	0	0	5,150,000	5,150,000
Т	otal	0	0	0	0	5,150,000	5,150,000
	Prior Years Cost	1,028,259	Future Years Cost	13,823,592		Total Project Cost	20,001,851

Phase	Fund Source	2017	2018	2019	2020	2021	Total
	ATEWAY BLVD. INTERCHA INTERCHANGE - ADD LAN				Length: 2.946 MI Lead Agency: FD LRTP#: Pages 112		
PE	ACNP	0	0	0	6,000,000	0	6,000,000
RRU	ACNP	0	0	0	50,000	0	50,000
	Total	0	0	0	6,050,000	0	6,050,000
	Prior Years Cost	1,021,375	Future Years Cost	46,471,808	То	tal Project Cost	53,543,183
Type of Work:	LADES ROAD/SR-808 - Pro INTERCHANGE - ADD LAN	ÉS			Length: 2.554 MI Lead Agency: FD LRTP#: Pages 91-	-92	
Description: I-9 SR-808/GLADE	95 AT GLADES RD. INTERCH ES ROAD FROM BUTTS ROA	ANGE IMPROVEMENTS, I AD TO FAU ITEM NO LONG	NCLUDING WIDENING GLAD GER IDENTIFIED AS "OVST" F	ES RD FROM 6 LANES PER M.CLASGENS 10/2	S TO 8 LANES 2011 MPO PRIOR 20/14	ITY #2. ALSO INCLUD	ES
PE	DIH	2,402	0	0	0	0	2,402
RRU	DDR	50,000	0	0	0	0	50,000
ROW	DS	346,500	81,000	2,079,108	1,013,648	498,005	4,018,261
ROW	DIH	20,000	53,000	53,000	0	0	126,000
ENV	DS	40,000	0	0	0	0	40,000
ROW	DDR	0	153,000	153,000	2,774,078	153,000	3,233,078
	Гotal	458,902	287,000	2,285,108	3,787,726	651,005	7,469,741
	Prior Years Cost	2,159,344	Future Years Cost	57,516,354	То	tal Project Cost	67,145,439
_	YPOLUXO ROAD - Proj# 41 INTERCHANGE - ADD LAN				Length: .010 MI Lead Agency: FD LRTP#: Pages 112		
PDE	DDR	0	0	300,000	0	0	300,000
PDE	DIH	0	0	25,000	0	0	25,000
PE	ACNP	0	0	0	0	2,250,000	2,250,000
7	Total	0	0	325,000	0	2,250,000	2,575,000
	Prior Years Cost		Future Years Cost	20,311,438	То	tal Project Cost	22,886,438

Phase	Fund Source	2017	2018	2019	2020	2021	Total
	NTANA ROAD - Proj# 41325 INTERCHANGE JUSTIFICA/M				Length: .010 N Lead Agency: LRTP#: Pages	: FDOT	
Description: INT	ERCHANGE MODIFICATION				•		
PDE	DDR	0	0	300,000	0	0	300,000
PDE	DIH	0	0	30,000	0	0	30,000
PE	DIH	0	0	0	0	30,000	30,000
PE	DI	0	0	0	0	2,000,000	2,000,000
T	otal	0	0	330,000	0	2,030,000	2,360,000
	Prior Years Cost		Future Years Cost	26,894,676		Total Project Cost	29,254,676
Type of Work: Description: AD	NTON BOULEVARD INTERCH INTERCHANGE IMPROVEME DEBAUX LANE TO EBLINTO DEBRIJ AND ERRIJ @ CON	NT	1 CONGRESS AVE TO SB ON-RA . REALIGN NB & SB RAMP TEF	AMP. ADD WB AUX LAN	Length: 2.066 Lead Agency: LRTP#: Pages E TO WB LINTON BLOD FAMP I	: FDOT s 112-116 ROM E OF WATERFORD T	O NB
PE	DIH	2.713	0	0	0	0	2.713
ROW	ACNP	4,564,335	0	0	0	0	4,564,335
ROW	DI	514,000	0	0	0	0	514,000
ROW	SA	180,000	64,476	0	0	0	244,476
ROW	DS	1,951,505	452,750	0	0	0	2,404,255
ENV	DS	100,000	432,730	0	0	0	100,000
PDE	DIH	5,000	0	0	0	0	5,000
RRU	SA	5,000 N	500,000	500,000	0	0	1,000,000
CST	SA	0	0	5,069,355	0	0	5,069,355
CST	ACNP	0	0	6,456,781	0	0	6,456,781
	otal	7,317,553	1,017,226	12,026,136	0	0	20,360,915
	Prior Years Cost	2,313,437	Future Years Cost	,,	<u> </u>	Total Project Cost	22,674,352
Type of Work:	ORTHLAKE BOULEVARD INTI	•	358031		Length: 1.423 Lead Agency: LRTP#: Pages	: FDOT	
Description: INT	ERCHANGE IMPROVEMENTS						
PE	DIH	0	0	0	0	100,000	100,000
PE	DI	0	0	0	0	1,900,000	1,900,000
	otal	0	0	Ŏ	0	2,000,000	2,000,000
	Prior Years Cost	2,286,413	Future Years Cost	69,975,938		Total Project Cost	74,262,351

Phase	Fund Source	2017	2018	2019	2020	2021	Total
_	A BOULEVARD/CENTRAL B NTERCHANGE - ADD LANES	•	32651		Length: 2.010 Lead Agency LRTP#: Page	: FDOT	
Description: IMF	R - INTERCHANGE MODIFICA	TION REPORT IJR - IN	TERCHANGE JUSTIFICATION	REPORT			
ROW	DIH	0	0	0	0	180,000	180,000
ROW	DDR	0	0	0	0	10,337,067	10,337,067
T	otal	0	0	0	0	10,517,067	10,517,067
	Prior Years Cost	4,159,053	Future Years Cost	91,246,136		Total Project Cost	105,922,256
	UTHERN BLVD/SR-80. INTER INTERCHANGE - ADD LANES		T Proj# 4355161		Length: 4.293 Lead Agency LRTP#: Page	: FDOT	
PE	ACNP	0	0	0	0	7,625,000	7,625,000
T	otal	0	0	0	0	7,625,000	7,625,000
	Prior Years Cost	2,521,465	Future Years Cost	105,914,902		Total Project Cost	116,061,367
Type of Work:	SAFETY PROJECT		IN CO LINE - Proj# 4342733		Length: 2.572 Lead Agency LRTP#: Page	: FDOT	
Description: AN	TICIPATED SAFETY PROJEC	1					
PE	HSP	0	756,934	0	0	0	756,934
CST	HSP	0	0	0	4,410,825	0	4,410,825
T	otal	0	756,934	0	4,410,825	0	5,167,759
	Prior Years Cost		Future Years Cost			Total Project Cost	5,167,759

Phase	Fund Source	2017	2018	2019	2020	2021	Total
	M BROW/PALM BCH CO LINE ADD SPECIAL USE LANE	TO SOUTH OF GLAD	ES RD Proj# 4331094		Length: 2.884 MI Lead Agency: FDC LRTP#: Pages 112		
Description: CD	C ON SEGMENT 433109-1 ; P	ALM BEACH COUNTY	(3B-1)		v		
DSB	DI	29,989,783	150,000	900,000	0	0	31,039,783
DSB	ACNP	53,454,098	256,750	0	0	0	53,710,848
RRU	DI	1,400,000	0	0	0	0	1,400,000
ENV	DI	300,000	0	0	0	0	300,000
PE	DI	907,390	0	0	0	0	907,390
INC	ACNP	0	0	700,000	1,050,000	0	1,750,000
Т	otal	86,051,271	406,750	1,600,000	1,050,000	0	89,108,021
	Prior Years Cost	50,000	Future Years Cost		Tot	al Project Cost	89,158,021
Type of Work: I	M BROWARD/PALM BEACH OPRELIM ENG FOR FUTURE OF RRIDOR DESIGN CONSULTA	CAPACITY	·	433109 1	Length: 9.100 MI Lead Agency: FDC LRTP#: Pages 112		
PE	SA	154,486	575.240	0	0	0	729,726
PE PE	DS	1,000,000	656.315	0	0	0	1,656,315
PE PE	DDR	1,000,000	413,959	250.000	0	0	663,959
CST	DIH	0	413,959	/	0	0	
PE	ACNP	0	0	50,000	0	0	50,000 500,000
CST	ACNP	0	0	500,000	· ·	•	,
	otal	1,154,486	1,645,514	1,500,000 2,300,000	1,000,000 1,000,000	1,000,000 1,000,000	3,500,000 7,100,000
	Prior Years Cost		Future Years Cost		Total	al Project Cost	7,100,000
	M BROWARD/PALM BEACH (PRELIM ENG FOR FUTURE (ON BLVD Proj# 4331091		Length: 8.100 MI Lead Agency: FDC LRTP#: Pages 112		
Description: CO	RRIDOR CONSULTANT FOR MENT DBF ON 433109-4	DESIGN OF I-95 EXPR	ESS LANES IN PALM BEACH	I COUNTY (3B) 32-02 - RE	EVENUE STUDY BY THE TURNS		WORK FOR
PE	DS	300,000	0	0	0	0	300,000
PE	ACNP	0	0	500,000	0	0	500,000
To	otal	300,000	0	500,000	0	0	800,000
	Prior Years Cost	4,950,563	Future Years Cost		Total	al Project Cost	5,750,563

Phase	Fund Source	2017	2018	2019	2020	2021	Total
Type of Work:	// NORTH OF GLADES ROAD INTERCHANGE (NEW)		·		Length: 3.800 Lead Agency: LRTP#: Pages	FDOT s 112-116	
Description: 201 PROJECT COM	1 MPO PRIORITY #2 IMD FU IMENTS**)	NDS SEE SEG 1 FOR C	COMMENTS NEW INTERCHANG	GE AT SPANISH RIVER E	BL/FAU & ADD AUXILARY	LANES **SEE WP45 FOR	ADDITIONAL
DSB	DS	809,363	0	0	0	0	809,363
ROW	DDR	52,000	75,649	0	0	0	127,649
ROW	SA	150,000	0	0	0	0	150,000
T	otal	1,011,363	75,649	0	0	0	1,087,012
	Prior Years Cost	85,008,612	Future Years Cost			Total Project Cost	86,095,624
	/I S OF 45TH STREET TO N C INTERCHANGE - ADD LANE		55191		Length: 1.565 Lead Agency: LRTP#: Pages	FDOT	
	&E STUDY TO DOCUMENT T . TO SOUTH PLACE.	HE ENVIRONMENTAL	& SOCAL ENVIRONMENT IMPA	ACTS WHICH RESULT IN	WIDENING THE I-95 EXIT	RAMPS & 45TH STREE	ΓFROM
PE	DIH	0	0	0	0	100.000	100.000
PE	DI	0	0	0	0	5,900,000	5,900,000
Te	otal	0	0	0	0	6,000,000	6,000,000
	Prior Years Cost	1,785,369	Future Years Cost	86,818, <i>4</i> 20		Total Project Cost	94,603,789
	II SOUTH OF GLADES RD. TO ADD SPECIAL USE LANE	O SOUTH OF LINTON E	BLVD Proj# 4331095		Length: 5.695 Lead Agency: LRTP#: Pages	FDOT	
Description: 3B-	2						
RRU	DDR	0	300,000	0	0	0	300,000
ENV	DS	0	200,000	0	0	0	200,000
DSB	DIH	0	0	271,638	0	0	271,638
DSB	ACNP	0	0	40,305,544	266,400	2,700,000	43,271,944
DSB	DI	0	0	54,483,170	100,000	0	54,583,170
DSB	GMR	0	0	100,000	0	0	100,000
DSB	DS	0	0	1,086,170	0	100,000	1,186,170
RRU	DI	0	0	1,450,000	175,000	0	1,625,000
ENV	DI	0	0	100,000	0	0	100,000
PE	DI	0	0	1,128,100	0	0	1,128,100
INC	ACNP	0	0	0	200,000	200,000	400,000
T	otal	0	500,000	98,924,622	741,400	3,000,000	103,166,022
	Prior Years Cost	127,218	Future Years Cost	2,000,000		Total Project Cost	105,293,240

Phase	Fund Source	2017	2018	2019	2020	2021	Total
	M SOUTH OF WOOLBRIGHT F INTERCHANGE - ADD LANES		VOOLBRIGHT ROAD - Proj#	4372791	Length: 6.662 MI Lead Agency: FD LRTP#: Pages 91		
Description: AD SEACREST BL	D LANE TO I-95 NB ON RAMP VD. EAST OF INTERCHANGE	; WIDENING WOOLBR TO ACCOMMODATE A	IGHT RD. TO LENGTHEN EB A IN ADDITIONAL LEFT TURN L	AND WB STORAGE AREA	AS FOR ACCESS TO NB AND SEDICATED RIGHT TURN LANE	SB I-95 OFF RAMPS; W	/IDEN EB
PDE	DDR	0	300,000	1,000,000	0	0	1,300,000
PDE	DIH	0	20,000	20,000	0	0	40,000
PE	ACNP	0	0	0	0	1,120,000	1,120,000
Т	otal	0	320,000	1,020,000	0	1,120,000	2,460,000
	Prior Years Cost		Future Years Cost	34,050,756	То	tal Project Cost	36,510,756
Type of Work:	LVD/SR-80 AT FOREST HILL INTERSECTION IMPROVEME	NT			Length: .519 MI Lead Agency: FD LRTP#: Pages 91	-92	
Description: FR LEG OF THE IN	OM 660 FT WEST OF FORES [*] ITERSECTION WIDEN BRIDG	T HILL BLVD. TO 1400 I E 934213 OVER C-51 C	FT EAST OF FOREST HILL BL' CANAL, CHANNELIZE NB RIGH	VD. CONSTRUCT A THIF IT TURN LANE; ON THE	RD LEFT TURN LANE ON SR-8 EAST LEG OF THE INTERSEC	0 WB APPROACH;N TH TION CONSTRUCT AN	HE SOUTH I
ENV	ACNP	50,000	0	0	0	0	50,000
CST	DIH	0	0	0	158,842	0	158,842
RRU	ACNP	0	0	0	222,000	0	222,000
CST	ACNP	0	0	0	4,400,154	0	4,400,154
Т	otal	50,000	0	0	4,780,996	0	4,830,996
	Prior Years Cost	601,000	Future Years Cost		To	tal Project Cost	5,431,996
	LVD/SR-80 AT SANSBURY WA	_	4351581		Length: .327 MI Lead Agency: FD LRTP#: Pages 12		
Description: 20 TRAFFIC SEPA	15 MPO PRIORITY #1-LI ADD I ARATOR TO LYONS AT SOUT	EASTBOUND RIGHT TI H APPROACH. WIDEN	JRN LANE AND 2ND WESTBC LOW LEVEL BRIDGE OVER C	OUND LEFT TURN LANE -51 CANAL. **SEE WP45	TO SR 80 AT LYONS ROAD. A FOR ADDITIONAL PROJECT	DD RECEIVING LANE / COMMENTS**	AND
ENV	SA	40,000	0	0	0	0	40,000
CST	LF	0	2,125,447	0	0	0	2,125,447
RRU	SU	0	322,647	0	0	0	322,647
CST	SU	0	1,148,581	0	0	0	1,148,581
CST	SA	0	3,344,155	0	0	0	3,344,155
CST	DDR	0	301,549	0	0	0	301,549
Т	otal	40,000	7,242,379	0	0	0	7,282,379
	Prior Years Cost	834,855	Future Years Cost		To	tal Project Cost	8,117,234

Phase	Fund Source	2017	2018	2019	2020	2021	Total
Type of Work:	ADD LANES & REHABILITA	TE PVMNT	TO FOREST HILL/CRESTWO	OOD BLVD Proj# 4193452	Length: 7.215 MI Lead Agency: FDOT LRTP#: Pages 112-110	*SIS*	
Description: 201	15 MPO PRIORITY #3 C202=	ARCHAEOLOGICAL WO	DRK				
ROW	SU	2,202,176	967,794	698,559	0	0	3,868,529
ROW	DS	1,832,239	0	0	0	0	1,832,239
CST	TRIP	0	586,926	0	0	0	586,926
CST	DS	0	16,600,341	0	0	0	16,600,341
CST	DIH	0	266,999	0	0	0	266,999
CST	DDR	0	18,607,030	0	0	0	18,607,030
CST	SU	0	671,626	0	0	0	671,626
CST	TRWR	0	481,540	0	0	0	481,540
CST	SA	0	303,973	0	0	0	303,973
CST	ACNP	0	10,117,911	0	0	0	10,117,911
T-	otal	4,034,415	48,604,140	698,559	0	0	53,337,114
	Prior Years Cost	5,980,149	Future Years Cost		Total P	roject Cost	59,317,263
	LVD/SR-80. FROM PIKE ROA ADD TURN LANE(S)	D TO E. OF NB TURNPI	KE RAMPS - Proj# 4363021		Length: .358 MI Lead Agency: FDOT LRTP#: Pages 91-92	*SIS*	
Description: PR	O IECT EROM SIS/CONCERT	DEVELOPMENT LINIT	ADD WESTROLIND PIGHT-TI	IDN I ANE AT THE INTERSECTI		ADD WESTBOLIND	1
Description: PR RIGHT-TURN A	OJECT FROM SIS/CONCEPT AT THE INTERSECTION OF S	DEVELOPMENT UNIT:	ADD WESTBOUND RIGHT-TO DUND TURNPIKE RAMPS.	JRN LANE AT THE INTERSECTI		ADD WESTBOUND)
RIGHT-TURN A	AT THE INTERSECTION OF S	R-80 AT THE NORTHBO	DUND TURNPIKE RAMPS.		ION OF SR-80 AT PIKE RD. A		
RIGHT-TURN A RRU	AT THE INTERSECTION OF S DS	DEVELOPMENT UNIT: R-80 AT THE NORTHBO 0 0	DUND TURNPIKE RAMPS. 10,000	0		0	10,000
RIGHT-TURN A RRU CST	AT THE INTERSECTION OF S DS DS	R-80 AT THE NORTHBO	DUND TURNPIKE RAMPS. 10,000 1,206,801	0 0	ION OF SR-80 AT PIKE RD. <i>I</i> 0 0	0 0	10,000 1,206,801
RIGHT-TURN A RRU CST CST	AT THE INTERSECTION OF S DS	R-80 AT THE NORTHBO 0 0	DUND TURNPIKE RAMPS. 10,000 1,206,801 105,300	0	ION OF SR-80 AT PIKE RD. /	0	10,000 1,206,801 105,300
RIGHT-TURN A RRU CST CST	AT THE INTERSECTION OF S DS DS DIH Otal	R-80 AT THE NORTHBO 0 0 0 0 0	10,000 1,206,801 105,300 1,322,101	0 0 0	ON OF SR-80 AT PIKE RD. <i>I</i> 0 0 0 0 0	0 0 0 0	10,000 1,206,801 105,300 1,322,101
RIGHT-TURN A RRU CST CST	AT THE INTERSECTION OF S DS DS DIH	R-80 AT THE NORTHBO 0 0	DUND TURNPIKE RAMPS. 10,000 1,206,801 105,300	0 0 0	ON OF SR-80 AT PIKE RD. A 0 0 0 0 Total P	0 0 0	10,000 1,206,801 105,300
RIGHT-TURN A RRU CST CST T SOUTHERN BL Type of Work:	DS DS DIH Otal Prior Years Cost LVD/SR-80. RAMPS AND SR- ADD TURN LANE(S)	R-80 AT THE NORTHBO 0 0 0 0 0 287,010 7/US-441 - Proj# 43786	10,000 1,206,801 105,300 1,322,101 Future Years Cost	0 0 0 0	O O OF SR-80 AT PIKE RD. A O O O Total P Length: .914 MI Lead Agency: FDOT LRTP#: Pages 91-92	0 0 0 0 croject Cost	10,000 1,206,801 105,300 1,322,101 1,609,111
RIGHT-TURN A RRU CST CST T SOUTHERN BL Type of Work: Description: FR	DS DS DS DIH Otal Prior Years Cost LVD/SR-80. RAMPS AND SR- ADD TURN LANE(S) OM SR-7 SOUTH OF C-51 CA	R-80 AT THE NORTHBO 0 0 0 0 287,010 7/US-441 - Proj# 43786	10,000 1,206,801 105,300 1,322,101 Future Years Cost	0 0 0	ON OF SR-80 AT PIKE RD. A 0 0 0 Total P Length: .914 MI Lead Agency: FDOT LRTP#: Pages 91-92 R-80 EB/WB RAMPS TO ACC	0 0 0 0 voject Cost *SIS*	10,000 1,206,801 105,300 1,322,101 1,609,111
RIGHT-TURN A RRU CST CST T SOUTHERN BL Type of Work: Description: FRI	DS DS DIH Otal Prior Years Cost LVD/SR-80. RAMPS AND SR- ADD TURN LANE(S) OM SR-7 SOUTH OF C-51 CA TURN LANES. WIDEN NB SE	R-80 AT THE NORTHBO 0 0 0 0 287,010 7/US-441 - Proj# 43786 ANAL TO NORTH OF SR R-7 AND SB SR-7 TO ACC	DUND TURNPIKE RAMPS. 10,000 1,206,801 105,300 1,322,101 Future Years Cost 681 2-80 WB RAMPS INTERSECTION COMMODATE ADDITIONAL TU	0 0 0 0 ON IMPROVEMENTS, WIDEN SI IRN LANES. WIDENING OF BRIE	ON OF SR-80 AT PIKE RD. A 0 0 0 Total P Length: .914 MI Lead Agency: FDOT LRTP#: Pages 91-92 R-80 EB/WB RAMPS TO ACC DGES OVER C-51 CANAL RE	0 0 0 0 *roject Cost *SIS*	10,000 1,206,801 105,300 1,322,101 1,609,111
RIGHT-TURN A RRU CST CST T SOUTHERN BL Type of Work: Description: FR RIGHT & LEFT PE	DS DS DIH Otal Prior Years Cost LVD/SR-80. RAMPS AND SR- ADD TURN LANE(S) OM SR-7 SOUTH OF C-51 CA TURN LANES. WIDEN NB SR- DIH	R-80 AT THE NORTHBO 0 0 0 0 287,010 7/US-441 - Proj# 43786	10,000 1,206,801 105,300 1,322,101 Future Years Cost 681 2-80 WB RAMPS INTERSECTION COMMODATE ADDITIONAL TU	0 0 0 0 ON IMPROVEMENTS, WIDEN SI IRN LANES. WIDENING OF BRIE 0	ON OF SR-80 AT PIKE RD. A 0 0 0 Total P Length: .914 MI Lead Agency: FDOT LRTP#: Pages 91-92 R-80 EB/WB RAMPS TO ACC OGES OVER C-51 CANAL RE	0 0 0 0 vroject Cost *SIS*	10,000 1,206,801 105,300 1,322,101 1,609,111
RIGHT-TURN A RRU CST CST T SOUTHERN BL Type of Work: Description: FR RIGHT & LEFT PE PE	DS DS DIH Otal Prior Years Cost LVD/SR-80. RAMPS AND SR-ADD TURN LANE(S) OM SR-7 SOUTH OF C-51 CATURN LANES. WIDEN NB SEDIH ACNP	R-80 AT THE NORTHBO 0 0 0 0 287,010 7/US-441 - Proj# 43786 ANAL TO NORTH OF SR R-7 AND SB SR-7 TO AC 0	DUND TURNPIKE RAMPS. 10,000 1,206,801 105,300 1,322,101 Future Years Cost 681 8-80 WB RAMPS INTERSECTION COMODATE ADDITIONAL TU 0 0 0	0 0 0 0 ON IMPROVEMENTS, WIDEN SI IRN LANES. WIDENING OF BRIE 0 0	ON OF SR-80 AT PIKE RD. A 0 0 0 Total P Length: .914 MI Lead Agency: FDOT LRTP#: Pages 91-92 R-80 EB/WB RAMPS TO ACC OGES OVER C-51 CANAL RE 0 0	0 0 0 0 vroject Cost *SIS* COMODATE ADDIT EQUIRED 10,000 479,063	10,000 1,206,801 105,300 1,322,101 1,609,111 TIONAL 10,000 479,063
RIGHT-TURN A RRU CST CST T SOUTHERN BL Type of Work: Description: FR: RIGHT & LEFT PE PE ENV	DS DS DS DIH Otal Prior Years Cost LVD/SR-80. RAMPS AND SR- ADD TURN LANE(S) OM SR-7 SOUTH OF C-51 CA TURN LANES. WIDEN NB SE DIH ACNP ACNP	R-80 AT THE NORTHBO 0 0 0 0 287,010 7/US-441 - Proj# 43786 ANAL TO NORTH OF SR R-7 AND SB SR-7 TO AC 0	10,000 1,206,801 105,300 1,322,101 Future Years Cost 681 2-80 WB RAMPS INTERSECTION COMMODATE ADDITIONAL TU	0 0 0 0 0 ON IMPROVEMENTS, WIDEN SI IRN LANES. WIDENING OF BRIE 0 0 0	ON OF SR-80 AT PIKE RD. A 0 0 0 Total P Length: .914 MI Lead Agency: FDOT LRTP#: Pages 91-92 R-80 EB/WB RAMPS TO ACC OGES OVER C-51 CANAL RE 0 0 0 0	0 0 0 0 vroject Cost *SIS* COMODATE ADDIT EQUIRED 10,000 479,063 100,000	10,000 1,206,801 105,300 1,322,101 1,609,111 TIONAL 10,000 479,063 100,000
RIGHT-TURN A RRU CST CST To SOUTHERN BL Type of Work: Description: FR: RIGHT & LEFT PE PE ENV	DS DS DIH Otal Prior Years Cost LVD/SR-80. RAMPS AND SR-ADD TURN LANE(S) OM SR-7 SOUTH OF C-51 CATURN LANES. WIDEN NB SEDIH ACNP	R-80 AT THE NORTHBO 0 0 0 0 287,010 7/US-441 - Proj# 43786 ANAL TO NORTH OF SR R-7 AND SB SR-7 TO AC 0 0 0	DUND TURNPIKE RAMPS. 10,000 1,206,801 105,300 1,322,101 Future Years Cost 681 8-80 WB RAMPS INTERSECTION COMODATE ADDITIONAL TU 0 0 0 0	0 0 0 0 ON IMPROVEMENTS, WIDEN SI IRN LANES. WIDENING OF BRIE 0 0	ON OF SR-80 AT PIKE RD. A 0 0 0 Total P Length: .914 MI Lead Agency: FDOT LRTP#: Pages 91-92 R-80 EB/WB RAMPS TO ACC OGES OVER C-51 CANAL RE 0 0	0 0 0 0 vroject Cost *SIS* COMODATE ADDIT EQUIRED 10,000 479,063	10,000 1,206,801 105,300 1,322,101 1,609,111 TIONAL 10,000 479,063

Section 2 - Major MPO Projects

Phase	Fund Source	2017	2018	2019	2020	2021	Total
	E/SR-806 FROM SR-7/US-441 FUNDING ACTION	TO WEST OF LYONS F	Length: .000 MI *Non-SIS* Lead Agency: FDOT LRTP#: Pages 112-116				
Description: 20	15 MPO PRIORITY #11 RESEF	RVE FOR FM#229658-4					
ROW	DS	0	0	0	1,755,968	8,000,000	9,755,968
ROW	DDR	0	0	0	1,244,032	0	1,244,032
Т	Total	0	0	0	3,000,000	8,000,000	11,000,000
	Prior Years Cost		Future Years Cost			Total Project Cost	11,000,000
Type of Work:	E/SR-806 FROM SR-7/US-441 ADD LANES & RECONSTRUC	CT	•		Length: 1.000 Lead Agency: LRTP#: Pages	FDOT	
Description: PD	0&E UNDER 229658-1; WIDEN	2L TO 4L 2015 MPO #1	1 RESERVE UNDER FM#438403	3-1			
PE	DIH	10,000	0	0	0	0	10,000
PE	DS	1,700,000	0	0	0	0	1,700,000
Т	Total	1,710,000	0	0	0	0	1,710,000
	Prior Years Cost	39,863	Future Years Cost			Total Project Cost	1,749,863
Type of Work:	D/SR-808 FROM SR-7 TO US- INTERSECTION IMPROVEME	ENT			Length: 7.615 Lead Agency: LRTP#: Pages	FDOT	
Description: TS	M PROJECT. INCLUDES 2015	MPO PRIORITY #5. AD	DITIONAL WESTBOUND LANE	FROM I-95 TO AIRPO	RT ROAD		
CST	DS	5,182,182	0	0	0	0	5,182,182
CST	DIH	116,710	0	0	0	0	116,710
CST	DDR	25,625	0	0	0	0	25,625
Т	Total	5,324,517	0	0	0	0	5,324,517
	Prior Years Cost	4,266,222	Future Years Cost			Total Project Cost	9,590,739
PALM TRAN N	IEW DELRAY MAINTENANCE	FACILITY - Proj# 434	7342			*Non-SIS*	
Type of Work:	CAPITAL FOR FIXED ROUTE				Lead Agency: LRTP#: Pages		
CAP	5307	1,694,224	0	0	0	0	1,694,224
CAP	5339	6,637,601	0	0	0	0	6,637,601
Т	Total Total	8,331,825	0	0	0	0	8,331,825
	Prior Years Cost	1,500,000	Future Years Cost			Total Project Cost	9,831,825

Phase	Fund Source	2017	2018	2019	2020	2021	Total
	UPPORT FACILITY Â- DELRA CAPITAL FOR FIXED ROUTE		47352		Lead Agency: PALI LRTP#: Pages 112-		
Notes: SU (TRA	NSFER TO FTA); 2013 MPO T	RANSIT #4					
CAP	5307	3,022,844	0	0	0	0	3,022,844
CAP	SU	1,500,000	0	0	0	0	1,500,000
т	otal	4,522,844	0	0	0	0	4,522,844
	Prior Years Cost	7,768,917	Future Years Cost		Tota	l Project Cost	12,291,761
Type of Work:	ER MAINTENANCE FACILITY FIXED GUIDEWAY IMPROVE 15 MPO #7 GRANT# FL-95-X09	MENTS			Length: .000 MI Lead Agency: SFR ¹ LRTP#: Pages 112-		
CAP	SU	13,065,944	0	12,034,056	0	0	25,100,000
CAP	SA	0	1.100.000	0	0	0	1,100,000
CAP	GMR	0	5,900,000	0	0	0	5,900,000
Т	otal	13,065,944	7,000,000	12,034,056	0	0	32,100,000
	Prior Years Cost	4,050,000	Future Years Cost		Total Project Cost		36,150,000
Type of Work:	TATION STUDY AREA, N. OF RAIL REVENUE/OPERATION		F PALMETTO PK RD - Proj	# 4304581	Length: .000 MI Lead Agency: FDO LRTP#: Pages 112-		
Description: 201	15 MPO #10						
CAP	GMR	1,500,000	0	0	0	0	1,500,000
CAP	TRIP	0	8,500,000	0	0	0	8,500,000
CAP	SU	0	8,500,000	0	0	0	8,500,000
Т	otal	1,500,000	17,000,000	0	0	0	18,500,000
	Prior Years Cost		Future Years Cost		Tota	l Project Cost	18,500,000

Phase	Fund Source	2017	2018	2019	2020	2021	Total
Type of Work:	TH STREET TO NORTH LAK NEW ROAD CONSTRUCTION	N	Length: 4.103 MI *Non-SIS* Lead Agency: FDOT LRTP#: Pages 112-116				
Description: (NC	ORTH PROJECT) 2015 MPO F	PRIORITY #1; NEW ALIG	SNMENT, 4 LANE DIVIDED HWY				
CST	ACSU	1,859,763	0	0	0	0	1,859,763
CST	DS	24,785,644	0	0	0	0	24,785,644
CST	DIH	296,102	0	0	0	0	296,102
ROW	DDR	358,000	0	0	217,938	0	575,938
CST	DDR	7,080,337	0	0	0	0	7,080,337
CST	SU	4,444,321	0	0	0	0	4,444,321
CST	SA	9,958,955	0	0	0	0	9,958,955
ROW	SU	0	184,000	126,876	0	371,436	682,312
ROW	DS	0	239,025	0	0	0	239,025
ENV	SU	0	0	0	860,551	0	860,551
ENV	DDR	0	0	0	2,000,000	0	2,000,000
Te	otal	48,783,122	423,025	126,876	3,078,489	371,436	52,782,948
	Prior Years Cost	829,042	Future Years Cost			Total Project Cost	53,611,990
	EECHOBEE BLVD/SR-704 T ADD LANES & RECONSTRU	СТ	OKEECHOBEE BLVD/SR-704	TO 60 STREET - Proj#	Lead Agency:	FDOT	
Description: SO	UTH PROJECT 2010 MPO PF		ng/Improve/Addl): 2/ 2/ 2		LRTP#: Pages	112-116	
CST	ACSU	5.440.060	0	0	0	0	5,440,060
CST	SU	10,402,797	0	0	0	0	10,402,797
CST	DDR	218.223	0	0	0	0	218,223
	otal	16,061,080	0	Ŏ	0	Ö	16,061,080
	Prior Years Cost		Future Years Cost			Total Project Cost	16,061,080

Phase	Fund Source	2017	2018	2019	2020	2021	Total
	ROM BROWARD/PB CO/LINE BIKE LANE/SIDEWALK	TO GLADES ROAD/SR-808	- Proj# 4279381		Length: 2.600 MI Lead Agency: FDO LRTP#: Pages 112-		
Description: TRA	ANSIT/NEPA PD&E STUDY; F CTION IMPROVEMENTS.	PREVIOUSLY 425063-3 2015	MPO PRIORITY #4 CONST	RUCT BUFFERED BIKE	E LANES, SHARED USE PATH &	SIDEWALKS SIGNAL	, TRANSIT,
ENV	SU	50,000	0	0	0	0	50,000
CST	DS	4,857,305	0	0	0	0	4,857,305
CST	DIH	138,783	0	0	0	0	138,783
CST	SU	1,741,408	0	0	0	0	1,741,408
CST	DDR	3,402,899	0	0	0	0	3,402,899
To	otal	10,190,395	0	0	0	0	10,190,395
	Prior Years Cost	2,844,188	Future Years Cost		Tota	l Project Cost	13,034,583
US-1/SR-5 FRO Type of Work: I	M CAMINO REAL ROAD TO PTO STUDIES	WEST PALM BEACH INTER	MODAL CENTER - Proj#	4383861	Length: 17.639 MI Lead Agency: FDO LRTP#: Pages 112-		
Description: 201 CHANGE	5 MPO PRIORITY #12 MULTI	MODAL CORRIDOR STUDY	MPO PURSUING NORTH	ERN LIMIT CHANGE TO	BE INDIANTOWN ROAD, PEND		MAKE THE
PLN	SU	0	0	0	520,000	0	520,000
PLN	DS	0	0	0	0	1,500,000	1,500,000
To	otal	0	0	0	520,000	1,500,000	2,020,000
	Prior Years Cost		Future Years Cost		Tota	l Project Cost	2,020,000

Section 3 - Local Initiative Program

Phase	Fund Source	2017	2018	2019	2020	2021	Total
Type of Work:	AFFIC CONTROL SYSTEM - PATMS - ARTERIAL TRAFFIC	MGMT	Length: 4.756 MI Lead Agency: FDOT LRTP#: Pages 124-				
Description: 201	5 MPO #5-LI LIMITS: AVENUE	E OF CHAMPIONS TO U	JS-1 LIAISON: ACKERT				
CST	CM	507,943	0	0	0	0	507,943
CST	SU	1,197,847	0	0	0	0	1,197,847
CST	SA	57,645	0	0	0	0	57,645
T	otal	1,763,435	0	0	0	0	1,763,435
	Prior Years Cost	354,523	Future Years Cost		Total	Project Cost	2,117,958
Type of Work:	AVENUE FROM 1ST STREET PRELIMINARY ENGINEERING 5 MPO PRIORITY #9-LI DECC	3	•		Length: 1.100 MI Lead Agency: FDOI LRTP#: Pages 124-		
PE	SU	0	0	179,640	0	0	179,640
CST	SU	0	0	0	0	3.254.392	3,254,392
	otal	Ö	Ŏ	179,640	0	3,254,392	3,434,032
	Prior Years Cost		Future Years Cost		Total	Project Cost	3,434,032
	/SR-710 FROM W. OF AUSTR LANDSCAPING	ALIAN AVE TO OLD DI	XIE HWY Proj# 2298963		Length: .819 MI Lead Agency: FDOT LRTP#: Pages 124-		
Description: PD	&E, RIGHT-OF-WAY ACQUISI ON PER FDOT POLICY. 2015 I	TION, ROADWAY DESI MPO #3-LI (IRRIGATION	GN & ROADWAY CONSTRUCTI NAND LANDSCAPE)	ON DONE UNDER 2298	396-1. BOLD LANDSCAPE SEPA	RATED FROM ROADV	VAY
PE	DIH	5,000	0	0	0	0	5,000
PE	DS	100,000	0	0	0	0	100,000
CST	DIH	0	46,508	0	0	0	46,508
CST	DDR	0	1,068,332	0	0	0	1,068,332
T	otal	105,000	1,114,840	0	0	0	1,219,840
	Prior Years Cost		Future Years Cost		Total	Project Cost	1,219,840

Phase	Fund Source	2017	2018	2019	2020	2021	Total
Type of Work:	EYS - NEW SERVICE - Proj# PURCHASE VEHICLES/EQUI	PMENT			Length: .000 MI Lead Agency: SFRTA LRTP#: Pages 124-13		
Description: 201	15 MPO PRIORITY #24-LI TRI-	RAIL STATION TO DOV	VN LOWN AND DOWN LOWN CIF	RCULATOR FLEX TO S	SFRTA; PURCHASE 7 TROLLEYS		
CAP	SU	0	0	0	1,505,000	0	1,505,000
T	otal	0	0	0	1,505,000	0	1,505,000
	Prior Years Cost		Future Years Cost		Total I	Project Cost	1,505,000
Type of Work: Description: 201	ACEMENT AT VARIOUS LOC BRIDGE REPLACEMENT 15 MPO PRIORITY #11-LI SAN	IDALFOOT @ E-1-E CAI	NAL (BRIDGE #934403) NEW EN	NGLAND BLVD. @ E-1	Length: .129 MI Lead Agency: FDOT LRTP#: Pages 124-13 CANAL (BRIDGE #934904) EL CLA		-30 CANAL
	119) SEMINOLE DR. @ L-16 C	- :					
PE	SU	1,010,000	0	0	0	0	1,010,000
ENV	SU SU	0	40,000	0	0	0	40,000
CST T	otal	1, 010,000	0 40,000	0	5,374,220 5,374,220	0	5,374,220 6,424,220
	Prior Years Cost	.,,	Future Years Cost		· · ·	Project Cost	6,424,220
	ROAD FROM CONGRESS A PRELIMINARY ENGINEERING		Proj# 4383881		Length: 1.337 MI Lead Agency: FDOT LRTP#: Pages 124-13	*Non-SIS*	
Description: 201	15 MPO PRIORITY #17-LI 8 FT	SHARED USED PATH	ON SOUTH SIDE				
PE	SU	0	310,000	0	0	0	310,000
· -	otal	ŏ	310,000	Ö	Ö	Ö	310,000
	Prior Years Cost		Future Years Cost		Total I	Project Cost	310,000

Phase	Fund Source	2017	2018	2019	2020	2021	Total
CONGRESS AV		REET TO BLUE HERON	I BOULEVARD - Proj# 43689:	31	Length: 1.250 MI Lead Agency: FDOT LRTP#: Pages 124-1		
Description: 201	5 MPO PRIORITY #10-LI						
PE	SU	510,000	0	0	0	0	510,000
CST	SU	0	0	1,887,428	0	0	1,887,428
ENV	SU	0	0	0	0	5,000	5,000
	otal	510,000	0	1,887,428	0	5,000	2,402,428
	Prior Years Cost		Future Years Cost		Total	Project Cost	2,402,428
Type of Work:	CH TROLLEYS - REPLACEME PURCHASE VEHICLES/EQUI	PMENT			Length: .000 MI Lead Agency: SFRT. LRTP#: Pages 124-1		
Description: 201	15 MPO PRIORITY #25-LI TRI-	RAIL STATION TO ATLA	ANTIC AVENUE/SR-A1A FLEX	TO SFRTA PURCHASE	4 TROLLEYS		
CAP	SU	0	0	0	860,000	0	860,000
To	otal	0	0	0	860,000	0	860,000
	Prior Years Cost		Future Years Cost		Total	Project Cost	860,000
Type of Work: Description: 201	COMMUNICATION CABLE, VA	MGMT NOLE PRATT FROM S	R-80 TO NORTHLAKE BLVD.;	LYONS ROAD FROM BO	Length: 22.031 MI Lead Agency: FDOT LRTP#: Pages 124-1 DYNTON BEACH BLVD. TO LANTA L FROM BUTTS ROAD TO LINTOI	<mark>31</mark> ANA RD.; LAWRENCE	E RD. FROM
PE	SU	0., BOTTS ROAD I ROW	260,000	0	0	0	260,000
CST	SU	0	260,000	0	3,201,674	0	3,201,674
	otal	0	260,000	Ö	3,201,674	o O	3,461,674
	Prior Years Cost		Future Years Cost		Total	Project Cost	3,461,674
	H BOULEVARD FROM NE 2N PRELIMINARY ENGINEERING		- Proj# 4383951		Length: .273 MI Lead Agency: FDOT LRTP#: Pages 124-1		
Description: 201	5 MPO PRIORITY #23-LI ADD	ING BIKE AND PEDEST	RIAN FACILITIES, STREET LI	GHTING, DRAINAGE AN			
PE	SU	0	0	510,000	0	0	510,000
т	otal	0	0	510,000	0	0	510,000
	Prior Years Cost		Future Years Cost		Total	Project Cost	510,000

Phase	Fund Source	2017	2018	2019	2020	2021	Total
HAMLIN BOUL Type of Work:	EVARD FROM 190TH STREE SIDEWALK	T TO 180TH AVENUE N	ORTH - Proj# 4368991		Length: 1.000 MI Lead Agency: FDOT LRTP#: Pages 124-1	*Non-SIS*	
Description: 201	15 MPO PRIORITY #15-LI				-		
PE	SU	0	160,000	0	0	0	160,000
CST	SU	0	0	0	750,256	0	750,256
	otal	0	160,000	0	750,256	0	910,256
	Prior Years Cost		Future Years Cost		Total	Project Cost	910,256
Type of Work:	BOULEVARD FROM OLD GEF PRELIMINARY ENGINEERING IS MPO PRIORITY #22-LI INS	G	OWSON BOULEVARD - Pro	oj# 4383941	Length: .450 MI Lead Agency: FDOT LRTP#: Pages 124-1:	*Non-SIS* 31	
PE	SU	0	0	360,000	0	0	360,000
т	otal	0	0	360,000	0	0	360,000
	Prior Years Cost		Future Years Cost		Total	Project Cost	360,000
Type of Work:	ROAD FROM ISLAND WAY T ATMS - ARTERIAL TRAFFIC	MGMT		TERRECTIONS FROM 67	Length: 3.644 MI Lead Agency: FDOT LRTP#: Pages 124-1 TH RD TO ALT. A1A (FOMERLY 4		TDAFFIC
CONTROL SYS	STEM FROM ISLAND WAY TO	SR-5/US-1	USSWALKS AT VARIOUS IN	TERSECTIONS FROM 07	TH RD TO ALT. ATA (FOWERLT 4	30093-1) ADAF 11VE 1	IRAFFIC
PE	DIH	20,000	0	0	0	0	20,000
PE	DS	500,000	0	0	0	0	500,000
CST	DS	0	0	2,056,999	0	0	2,056,999
CST	DIH	0	0	16,166	0	0	16,166
CST	SA	0	0	838,844	0	0	838,844
CST	DDR	0	0	489,581	0	0	489,581
т	otal	520,000	0	3,401,590	0	0	3,921,590
	Prior Years Cost		Future Years Cost		Total	Project Cost	3,921,590

Phase	Fund Source	2017	2018	2019	2020	2021	Total
	LEVARD/SW 10TH STREE BIKE LANE/SIDEWALK	T FROM MILITARY TRAIL T	O SE 6TH AVENUE - Proj#	4368961	Length: 2.689 N Lead Agency: I LRTP#: Pages	FDOT	
Description: 201	15 MPO PRIORITY #13-LI L	AP BY CITY OF DELRAY BE	ACH				
PE	SU	0	5,000	0	0	0	5,000
CST	LF	0	0	0	161,000	0	161,000
CST	SU	0	0	0	4,625,978	0	4,625,978
Т	otal	0	5,000	0	4,786,978	0	4,791,978
	Prior Years Cost		Future Years Cost			Total Project Cost	4,791,978
	JE FROM BOCA RATON R PRELIMINARY ENGINEER	OAD TO NE 20TH STREET ING	- Proj# 4384021		Length: 1.140 N Lead Agency: I LRTP#: Pages	FDOT	
Description: 201	15 MPO PRIORITY #26-LI S	IDEWALK ON WEST SIDE					
PE	SU	0	0	360,000	0	0	360,000
Т	otal	0	0	360,000	0	0	360,000
	Prior Years Cost		Future Years Cost			Total Project Cost	360,000
	COUNTY RESERVE BOX F FUNDING ACTION	OR LOCAL INITIATIVES PR	ROJECTS - Proj# 4352071		Length: .000 M Lead Agency: I LRTP#: Pages	FDOT	
CST	SU	0	0	381,992	1,540,744	16,199,479	18,122,215
CST	DS	0	0	0	0	315,340	315,340
CST	DDR	0	0	0	0	9,646,308	9,646,308
Т	otal	0	0	381,992	1,540,744	26,161,127	28,083,863
	Prior Years Cost		Future Years Cost			Total Project Cost	28,083,863
Type of Work:	PUBLIC TRANSPORTATIO		HELTERS ALONG EXISTING	ROUTES FLEX TO PAL	Length: .000 M Lead Agency: I LRTP#: Pages M TRAN	PALM TRAN	
CAP	SU	0	0	600,000	0	0	600,000
	otal	0	0	600,000	0	0	600,000
	Prior Years Cost		Future Years Cost			Total Project Cost	600,000

Phase	Fund Source	2017	2018	2019	2020	2021	Total
	ARK ROAD FROM SR-7 TO NW BIKE PATH/TRAIL	2ND AVENUE - Proj	# 4351601		Length: .000 MI Lead Agency: FDOT LRTP#: Pages 124-13	*Non-SIS*	
Description: 20	15 MPO #4-LI						
RRU	SU	20,000	0	0	0	0	20,000
CST T	SU 'otal	0 20,000	2,583,005 2,583,005	0 0	0 0	0 0	2,583,005 2,603,005
	Prior Years Cost	571,560	Future Years Cost		Total F	Project Cost	3,174,565
Type of Work:			•	WALK WILL TIE INTO E	Length: .639 MI Lead Agency: FDOT LRTP#: Pages 124-13 XISTING SIDEWALK IN FRONT O		RY
CST	LF	1,327	0	0	0	0	1,327
CST	SA	528,749	0	0	0	0	528,749
Т	otal	530,076	0	0	0	0	530,076
	Prior Years Cost	208,712	Future Years Cost		Total F	Project Cost	738,788
Type of Work:	NUE FROM S 10TH STREET TO PRELIMINARY ENGINEERING 15 MPO PRIORITY #18-LI ADDII		Proj# 4383891 TRIAN FACILITIES, STREET LIG	HTING, DRAINAGE ANI	Length: 1.517 MI Lead Agency: FDOT LRTP#: Pages 124-13 D LANDSCAPE.	*Non-SIS*	
DE	011	2	000 000	•	0	0	222 222
PE T	SU otal	0 0	360,000 360,000	0 0	0 0	0 0	360,000 360,000
	Prior Years Cost		Future Years Cost		Total F	Project Cost	360,000

Phase	Fund Source	2017	2018	2019	2020	2021	Total
US-1/SR-5 FRO Type of Work:		VER BEACH ROAD - Proj# 2	2297444		Length: 1.439 N Lead Agency: F LRTP#: Pages 1	DOT	
Description: 207	15 MPO PRIORITY #8-LI D	ECORATIVE LIGHTING			_		
PE PE PE T	DIH DDR DS otal	0 0 0	10,000 250,000 100,000 360,000	0 0 0	0 0 0	0 0 0	10,000 250,000 100,000 360,000
	Prior Years Cos	t	Future Years Cost	-		Total Project Cost	360,000
Type of Work:	PRELIMINARY ENGINEE				Length: .000 MI Lead Agency: F LRTP#: Pages 1	DOT	
Description: 20°	15 MPO PRIORITY #16-LI	27 LOCATIONS, REPLACE IN	IDUCTIVE LOOPS WITH VI	DEO CAMERA DETECTION	N.		
PE T	SU otal	0 0	310,000 310,000	0 0	0 0	0 0	310,000 310,000
	Prior Years Cos	t	Future Years Cost		7	Total Project Cost	310,000
Type of Work:	PURCHASE VEHICLES/E	W ROUTES - Proj# 4383901 QUIPMENT TRI-RAIL STATION TO NORT	HERN AND SOUTHERN W	EST PALM BEACH FLEX T	LRTP#: Pages 1	VEST PALM BEACH 124-131	LEYS
CAP T	SU otal	0	0	1,505,000 1,505,000	0 0	0 0	1,505,000 1,505,000
	Prior Years Cos		Future Years Cost	1,000,000		Total Project Cost	1,505,000
Type of Work:	Y SHELTERS - Proj# 438 PURCHASE VEHICLES/E 15 MPO LI PRIORITY #21		EXISTING TROLLEY LINES	S FLEX TO CITY OF WEST	LRTP#: Pages 1	VEST PALM BEACH	
CAP	SU	0	0	0	571,000	0	571,000
т	otal	0	0	0	571,000	0	571,000
	Prior Years Cos	t	Future Years Cost		7	Total Project Cost	571,000

Section 4 - Transportation Alternative Program

Phase	Fund Source	2017	2018	2019	2020	2021	Total
Type of Work:	FROM SOUTH "A" STREET TO BIKE LANE/SIDEWALK	-			Length: .000 MI Lead Agency: LAKE LRTP#: Pages 124-13	31	
Description: TR	ANSPORTATION ALTERNATION	VES; MPO PRIORITY #	I, LAP WITH CITY OF LAKE WO	RTH DIRT ROAD, BEGI	N & END MILEPOSTS ARE NOT A	WAILABLE	
CST	TALT	20,800	0	0	0	0	20,800
CST	LF	393,070	0	0	0	0	393,070
CST	TALU	732,309	0	0	0	0	732,309
CST	SA	12,735	0	0	0	0	12,735
Т	otal	1,158,914	0	0	0	0	1,158,914
	Prior Years Cost	5,000	Future Years Cost		Total I	Project Cost	1,163,914
Type of Work:	A W/CITY OF BELLE GLADE-P	•		OCATIONS THROUGH	Length: 3.027 MI Lead Agency: FDOT LRTP#: Pages 124-13 DUT THE CITY; FDOT TO ADMINI		Γ ON THE
PE	LF	180,000	0	0	0	0	180.000
CST	TALT	0	0	696,596	0	0	696,596
	otal	180,000	0	696,596	0	0	876,596
	Prior Years Cost		Future Years Cost		Total I	Project Cost	876,596
Type of Work:	PEDESTRIAN/WILDLIFE OVE	RPASS	BINKS FOREST RD - Proj# 43 MPO RANKING #3 TAP FY 2015		Length: .000 MI Lead Agency: FDOT LRTP#: Pages 124-13 E OVER CANAL, MULTI-USE PAT		
			2 12	,		.,	
PE	TALT	7,000	0	0	0	0	7,000
CST	TALT	0	0	123,703	0	0	123,703
CST	LF	0	0	150,334	0	0	150,334
CST	TALU	0	0	267,882	0	0	267,882
т	otal	7,000	0	541,919	0	0	548,919
	Prior Years Cost		Future Years Cost		Total F	Project Cost	548,919

Phase	Fund Source	2017	2018	2019	2020	2021	Total
	FROM GEORGE BUSH BLVD 1 BIKE LANE/SIDEWALK	O NE 13 STREET - F	Proj# 4350801		Length: .297 MI Lead Agency: DELR. LRTP#: Pages 124-1		
CST	TALT	146,053	0	0	0	0	146,053
CST	LF	452.700	0	0	0	0	452,700
CST	TALU	124,797	0	0	0	0	124,797
CST	SA	5,000	0	0	0	0	5,000
	otal	728,550	0	0	0	0	728,550
	Prior Years Cost	4,668	Future Years Cost		Total	Project Cost	733,218
Type of Work:	JE FROM NE 13TH STREET TO BIKE LANE/SIDEWALK 14 MPO TAP PRIORITY #1 LAP		•		Length: .510 MI Lead Agency: DELR. LRTP#: Pages 124-1		
CST	LF	0	885,927	0	0	0	885,927
CST	TALU	0	737,919	0	0	0	737,919
	otal	0	1,623,846	0	0	0	1,623,846
	Prior Years Cost	5,000	Future Years Cost		Total	Project Cost	1,628,846
NORTH SHORE	E NEIGHBORHOOD MULTIPLE SIDEWALK	STREET SIDEWALK	- Proj# 4369321		Length: 2.134 MI Lead Agency: WEST LRTP#: Pages 124-1		
Description: 201	4 MPO TAP PRIORITY #4 LAP	WITH CITY OF WEST	PALM BEACH (SEE SEGMENT (COMMENTS FOR SPE	CIFIC LOCATIONS WP45)		
CST	TALT	0	484,601	0	0	0	484,601
CST	LF	0	83,495	0	0	0	83,495
T	otal	0	568,096	0	0	0	568,096
	Prior Years Cost	5,000	Future Years Cost		Total	Project Cost	573,096

Phase	Fund Source	2017	2018	2019	2020	2021	Total
Type of Work:		•			Length: 2.790 MI Lead Agency: ROYA LRTP#: Pages 124-1 FROM SPARROW DRIVE TO O	31	
Description. 20	14 MPO TAP PRIORITY #5 LAP	WITH THE VILLAGE (OF ROTAL PALM BEACH INCLU	IDES PARTRIDGE LANE	FROM SPARROW DRIVE TO O	NEECHOBEE BLV	
CST	TALT	0	609,824	0	0	0	609,824
CST	LF	0	792,269	0	0	0	792,269
CST	TALU	0	132,143	0	0	0	132,143
CST	SA	0	3,013	0	0	0	3,013
T-	otal	0	1,537,249	0	0	0	1,537,249
	Prior Years Cost	5,000	Future Years Cost		Total	Project Cost	1,542,249
	COUNTY OVERHEAD FLASHII OVERHEAD SIGNING	NG SCHOOL ZONE SI	GNS - Proj# 4369301		Length: 1.436 MI Lead Agency: PALN LRTP#: Pages 124-1		
CST	TALT	0	406,440	0	0	0	406,440
CST	LF	0	69,990	0	0	0	69,990
T	otal	0	476,430	0	0	0	476,430
	Prior Years Cost	5,000	Future Years Cost		Total	Project Cost	481,430
	VD FROM NE 22 ST TO GULFS BIKE LANE/SIDEWALK	STREAM BLVD - Pro	j# 4382891		Length: .396 MI Lead Agency: FDOT LRTP#: Pages 124-1		
Description: LAF	W/CITY OF DELRAY BEACH-	PALM BEACH MPO R	ANKING #1-FY 2015 BIKE LANE	S, CROSSWALKS, SIDE	EWALKS, FLASHING BEACON LA		GATION
PE	TALT	5,000	0	0	0	0	5,000
CST	LF	3,000	0	953.071	0	0	953,071
CST	TALU	0	0	745,530	0	0	745,530
	otal	5,000	0	1,698,601	0	ŏ	1,703,601
	Prior Years Cost		Future Years Cost		Total	Project Cost	1,703,601

Phase	Fund Source	2017	2018	2019	2020	2021	Total
TAMARIND AV	/ENUE FROM BANYAN BLVD. LIGHTING	TO PALM BEACH LAK	ES BLVD - Proj# 4351461		Length: .686 MI Lead Agency: FDOT LRTP#: Pages 124-13	*Non-SIS*	
CST	TALT	42,000	0	0	0	0	42,000
CST	LF	171,435	0	0	0	0	171,435
CST	TALU	740,030	0	0	0	0	740,030
Т	otal	953,465	0	0	0	0	953,465
	Prior Years Cost	5,000	Future Years Cost		Total I	Project Cost	958,465
VILLAGE OF R Type of Work:	ROYAL PALM BEACH - VARIO SIDEWALK	US LOCATIONS - Proj	# 4382901		Length: .000 MI Lead Agency: FDOT LRTP#: Pages 124-13	*Non-SIS*	
Description: LA DRAINAGE	P W/VILLAGE OF ROYAL PALM	M BEACH-PALM BEACH	HMPO RANKING #4 TAP FY 201	5. INCLUDES SIDEWA	LKS LOCATED NEAR 78 INTERSI		ES
PE	TALT	5,000	0	0	0	0	5,000
CST	TALT	0	0	683,209	0	0	683,209
CST	LF	0	0	150,819	0	0	150,819
Т	otal	5,000	0	834,028	0	0	839,028
	Prior Years Cost		Future Years Cost		Total I	Project Cost	839,028
WEST PALM B Type of Work:	BEACH - VARIOUS LOCATIONS SIDEWALK	S - Proj# 4383851			Length: .000 MI Lead Agency: FDOT LRTP#: Pages 124-13	*Non-SIS*	
Description: LA	P W/CITY OF WEST PALM BEA	ACH - PALM BEACH MF	PO RANKING #6 TAP FY 2015 M	ULTIPLE SIDEWALK LO			
PE	TALT	5,000	0	0	0	0	5,000
CST	TALT	0	0	178,172	0	0	178,172
CST	LF	0	0	150,346	0	0	150,346
CST	TALU	0	0	545,132	0	0	545,132
Т	otal	5,000	0	873,650	0	0	878,650
	Prior Years Cost		Future Years Cost		Total I	Project Cost	878,650

Section 5 - Major Maintenance

Phase	Fund Source	2017	2018	2019	2020	2021	Total
	/SR-710 FROM S. OF PRAT RESURFACING	T WHITNEY RD TO S. OF	PARK OF COMMERCE BLVD	- Proj# 4378371	Length: 1.010 MI Lead Agency: FDOT LRTP#: Pages 84-90	*SIS*	
PE	DIH	5,000	0	0	0	0	5,000
PE	DDR	175,001	0	0	0	0	175,001
CST	DIH	0	0	108,201	0	0	108,201
CST	SA	0	0	1,456,518	0	0	1,456,518
CST	DDR	0	0	265,091	0	0	265,091
Т	otal	180,001	0	1,829,810	0	0	2,009,811
	Prior Years Cost		Future Years Cost		Total P	roject Cost	2,009,811
	ACH BLVD/SR-804 FROM W RESURFACING	. OF PALM ISLE DRIVE 1	TO CONGRESS AVE - Proj# 4	323441	Length: 3.650 MI Lead Agency: FDOT LRTP#: Pages 84-90	*Non-SIS*	
PE	DIH	10,000	0	0	0	0	10,000
PE	DDR	679,000	0	0	0	0	679,000
CST	DS	0	0	1,825,585	0	0	1,825,585
CST	DIH	0	0	91,925	0	0	91,925
CST	SA	0	0	3,015,914	0	0	3,015,914
CST	DDR	0	0	935,476	0	0	935,476
Т	otal	689,000	0	5,868,900	0	0	6,557,900
	Prior Years Cost		Future Years Cost		Total P	roject Cost	6,557,900
Type of Work:	LANDSCAPING		IE TO LINTON BLVD Proj# 4		Length: 8.052 MI Lead Agency: FDOT LRTP#: Pages 84-90 IGE, GLADES ROAD INTERCHANG	*SIS* GE, & CONGRESS F	ROAD
INTERCHANGE							
PE	DIH	0	0	0	10,000	0	10,000
PE	DDR	0	0	0	276,000	0	276,000
Т	otal	0	0	0	286,000	0	286,000
	Prior Years Cost		Future Years Cost	2,719,960	Total P	roject Cost	3,005,960

Phase	Fund Source	2017	2018	2019	2020	2021	Total
Type of Work:	/SR-809 AT FOREST HILL BL INTERSECTION IMPROVEME	ENT			Length: .321 MI Lead Agency: FDO LRTP#: Pages 84-9	0	
Description: CIC BLVD PH5202=	GP PROJECT. WIDEN TO PRO LF CONTRIBUTION FROM PA	OVIDE SB RIGHT LANE AN ALM BEACH COUNTU 50/5	D ADDITIONAL SB LEFT 0 MATCH	TURN LANE ON MILITARY	TRAIL AND EB AND WB RIGHT	TURN LANES ON FO	REST HILL
PE	DIH	10,000	0	0	0	0	10,000
PE	CIGP	150,000	0	0	0	0	150,000
PE	LF	150,000	0	0	0	0	150,000
ENV	DDR	50,000	0	0	0	0	50,000
ROW	LF	0	0	2,852,481	739,005	0	3,591,486
ROW	CIGP	0	0	2,852,481	739,005	0	3,591,486
ROW	DIH	0	0	234,000	0	0	234,000
CST	DIH	0	0	0	0	22,760	22,760
CST	CIGP	0	0	0	0	1,672,052	1,672,052
CST	LF	0	0	0	0	1,672,052	1,672,052
Т	otal	360,000	0	5,938,962	1,478,010	3,366,864	11,143,836
	Prior Years Cost		Future Years Cost		Tota	al Project Cost	11,143,836
	/SR-809 FROM LAKE WORTH RESURFACING	HRD TO S OF SR-80/SOUT	THERN BL - Proj# 4287	191	Length: 3.931 MI Lead Agency: FDO	*Non-SIS* T	
					LRTP#: Pages 84-9		
Description: NP ELIMINATE BIK	V=3315788; SAFETY ELEMEN KE LANE GAP. SAFETY FUND	NTS PAVEMENT RESURFA OS TO INSTALL AUTOMATE	ACING, IMPROVEMENTS ED TRAFFIC MANAGEM	TO ENSURE ADA COMPLI ENT SYSTEM (ATMS).	LRTP#: Pages 84-9 IANCE, REALIGN MILITARY TRA	0	EVARD TO
Description: NP ELIMINATE BIK CST	V=3315788; SAFETY ELEMEN KE LANE GAP. SAFETY FUND DS	NTS PAVEMENT RESURFA S TO INSTALL AUTOMATE 2,141,766	ACING, IMPROVEMENTS ED TRAFFIC MANAGEM 0	S TO ENSURE ADA COMPLI ENT SYSTEM (ATMS). 0		0	EVARD TO 2,141,766
ELIMINATE BIR	KE LANE GAP. SAFETY FUND	S TO INSTALL AUTOMATE	ED TRAFFIC MANAGEM	ENT SYSTEM (ATMS).	IANCE, REALIGN MILITARY TRA	O AIL AT SUMMIT BOULI	
ELIMIÑATE BIR CST	KE LANE GAP. SAFETY FUND DS	OS TO INSTALL AUTOMATE 2,141,766	ED TRAFFIC MANAGEM	ENT SYSTEM (ATMS). 0	IANCE, REALIGN MILITARY TRA	O AIL AT SUMMIT BOULI O	2,141,766 4,005,649
ELIMIÑATE BIR CST CST	KE LANE GAP. SAFETY FUND DS SA	OS TO INSTALL AUTOMATE 2,141,766 4,005,649	ED TRAFFIC MANAGEM	ENT SYSTEM (ATMS). 0	IANCE, REALIGN MILITARY TRA	O AIL AT SUMMIT BOULI O	2,141,766
ELIMIÑATE BIR CST CST CST	KE LANE GAP. SAFETY FUND DS SA DDR	S TO INSTALL AUTOMATE 2,141,766 4,005,649 323,604	ED TRAFFIC MANAGEM	ENT SYSTEM (ATMS). 0	IANCE, REALIGN MILITÄRY TRA 0 0 0	O AIL AT SUMMIT BOULI O	2,141,766 4,005,649 323,604
ELIMINATE BIR CST CST CST CST CST	KE LANE GAP. SAFETY FUND DS SA DDR NHRE	25 TO INSTALL AUTOMATE 2,141,766 4,005,649 323,604 2,441,793	ED TRAFFIC MANAGEM	ENT SYSTEM (ATMS). 0	IANCE, REALIGN MILITÂRY TRA 0 0 0 0 0	NIC AT SUMMIT BOUL! 0 0 0 0 0	2,141,766 4,005,649 323,604 2,441,793
ELIMINATE BIR CST CST CST CST CST	KE LANE GAP. SAFETY FUND DS SA DDR NHRE HSP	2S TO INSTALL AUTOMATE 2,141,766 4,005,649 323,604 2,441,793 1,351,754	ED TRAFFIC MANAGEM 0 0 0 0 0 0	ENT SYSTEM (ATMS). 0 0 0 0 0 0	IANCE, REALIGN MILITARY TRA 0 0 0 0 0 0 0 0	NIC AT SUMMIT BOUL! 0 0 0 0 0 0 0	2,141,766 4,005,649 323,604 2,441,793 1,351,754
CST CST CST CST CST CST CST T	KE LANE GAP. SAFETY FUND DS SA DDR NHRE HSP	25 TO INSTALL AUTOMATE 2,141,766 4,005,649 323,604 2,441,793 1,351,754 10,264,566 1,803,562	ED TRAFFIC MANAGEM 0 0 0 0 0 0 0 Future Years Cost	ENT SYSTEM (ATMS). 0 0 0 0 0 0 0	IANCE, REALIGN MILITARY TRA 0 0 0 0 0 0 0 0	NIL AT SUMMIT BOULI 0 0 0 0 0 0 0 al Project Cost *SIS*	2,141,766 4,005,649 323,604 2,441,793 1,351,754 10,264,566
CST CST CST CST CST CST CST T	CE LANE GAP. SAFETY FUND DS SA DDR NHRE HSP Total Prior Years Cost	25 TO INSTALL AUTOMATE 2,141,766 4,005,649 323,604 2,441,793 1,351,754 10,264,566 1,803,562	ED TRAFFIC MANAGEM 0 0 0 0 0 0 0 Future Years Cost	ENT SYSTEM (ATMS). 0 0 0 0 0 0 0	IANCE, REALIGN MILITARY TRA 0 0 0 0 0 0 Tota Length: 8.783 MI Lead Agency: FDO	NIL AT SUMMIT BOULI 0 0 0 0 0 0 0 al Project Cost *SIS*	2,141,766 4,005,649 323,604 2,441,793 1,351,754 10,264,566
CST CST CST CST CST CST T T RESURFACE T	SE LANE GAP. SAFETY FUND DS SA DDR NHRE HSP Sotal Prior Years Cost TPK MAINLINE IN PALM BEAG RESURFACING	25 TO INSTALL AUTOMATE 2,141,766 4,005,649 323,604 2,441,793 1,351,754 10,264,566 1,803,562 CH CNTY,MP 81.4-83.822 8	O O O O O O O O O O O O O O O O O O O	ENT SYSTEM (ATMS). 0 0 0 0 0 0 0 0	IANCE, REALIGN MILITARY TRA 0 0 0 0 0 0 Tota Length: 8.783 MI Lead Agency: FDO LRTP#: Pages 84-9	NIL AT SUMMIT BOULI 0 0 0 0 0 0 0 al Project Cost *SIS* T	2,141,766 4,005,649 323,604 2,441,793 1,351,754 10,264,566
CST CST CST CST CST CST TT RESURFACE T Type of Work:	SE LANE GAP. SAFETY FUND DS SA DDR NHRE HSP Sotal Prior Years Cost TPK MAINLINE IN PALM BEAG RESURFACING PKYR	2S TO INSTALL AUTOMATE 2,141,766 4,005,649 323,604 2,441,793 1,351,754 10,264,566 1,803,562 CH CNTY,MP 81.4-83.822 8	O O O O O O O O O O O O O O O O O O O	ENT SYSTEM (ATMS). 0 0 0 0 0 0 0 0 779911	IANCE, REALIGN MILITARY TRA 0 0 0 0 0 0 Tota Length: 8.783 MI Lead Agency: FDO LRTP#: Pages 84-9 0	ONLEAT SUMMIT BOULE OO OO OO OO OF Project Cost *SIS* T OO O	2,141,766 4,005,649 323,604 2,441,793 1,351,754 10,264,566 12,068,128

Phase	Fund Source	2017	2018	2019	2020	2021	Total
Type of Work:	.VD/SR-80 FROM R/R TRACKS RESURFACING	•			Length: 14.807 MI Lead Agency: FDOT LRTP#: Pages 84-90	*SIS*	
Description: 201	15 MPO PRIORITY #12-LI FOR	POSSIBLE LIGHTING	AT CR-880 32-02 FOR LIGHTIN	G ANALYSIS AT CR-88	30		
CST	DS	0	500.000	0	0	0	500,000
CST	DIH	0	10,530	0	0	0	10,530
CST	SA	0	7,410,181	0	0	0	7,410,181
CST	DDR	0	8,731,934	0	0	0	8,731,934
	otal	0	16,652,645	0	0	0	16,652,645
	Prior Years Cost	285,060	Future Years Cost		Total Pr	oject Cost	16,937,705
Type of Work:	VD/SR-80 FROM WASHINGTO LANDSCAPING LD LANDSCAPING FOR SR-80		oj# 4190132 CITY OF WEST PALM BEACH, T	OWN OF WEST PALM	Length: .757 MI Lead Agency: FDOT LRTP#: Pages 84-90 BEACH	*Non-SIS*	
PE	DIH	0	0	5.000	0	0	5.000
PE	DDR	0	0	50,000	0	0	50,000
CST	DIH	0	0	0	68,837	0	68,837
CST	DDR	0	0	0	1,801,726	0	1,801,726
	otal	0	0	55,000	1,870,563	0	1,925,563
	Prior Years Cost	53,202	Future Years Cost		Total Pr	oject Cost	1,978,765
	OUTH OF ATLANTIC AVE/SR- RESURFACING	806. TO BOYNTON BE	EACH BLVD/SR-804 BLVD - Pr	oj# 4378361	Length: 4.930 MI Lead Agency: FDOT LRTP#: Pages 84-90	*Non-SIS*	
PE	DIH	5,001	0	0	0	0	5,001
PE	DDR	750,001	0	0	0	0	750,001
CST	DIH	0	0	54,101	0	0	54,101
CST	DDR	0	0	8,975,288	0	0	8,975,288
T	otal	755,002	0	9,029,389	0	0	9,784,391
	Prior Years Cost	20,000	Future Years Cost		Total Pr	oject Cost	9,804,391

Phase	Fund Source	2017	2018	2019	2020	2021	Total
Type of Work:	RESURFACING		TLANTIC AVE - Proj# 4323491		Length: 2.395 I Lead Agency: LRTP#: Pages	FDOT	
Description: CO	NSTRUCT SIDEWALK ON EA	ST SIDE PH3202= UTIL	LITY COORDINATION SERVICES				
CST	DS	316,657	0	0	0	0	316,657
CST	DIH	30,750	0	0	0	0	30,750
CST	DDR	4,612,020	0	0	0	0	4,612,020
Т.	otal	4,959,427	0	0	0	0	4,959,427
	Prior Years Cost	422,080	Future Years Cost			Total Project Cost	5,381,507
Type of Work:	ERAL HIGHWAY FROM CR-A BRIDGE REPLACEMENT		·		Length: .560 M Lead Agency: LRTP#: Pages	FDOT	
Description: 201	14 MPO #7-LI JUPITER BRIDG	E REPLACEMENT #93	005				
PE	ACBR	5,020,000	0	0	0	0	5,020,000
CST	DS	0	0	0	0	12.368.491	12,368,491
CST	DIH	0	0	0	0	500,000	500,000
RRU	BNBR	0	0	0	0	2,000,000	2,000,000
CST	DDR	0	0	0	0	14,069,547	14,069,547
CST	ACBR	0	0	0	0	1,800,000	1,800,000
CST	BNBR	0	0	0	0	98,000,000	98,000,000
T	otal	5,020,000	0	0	0	128,738,038	133,758,038
	Prior Years Cost	1,884,780	Future Years Cost			Total Project Cost	135,642,818
Type of Work:	OM BEACH RD TO COUNTY L RESURFACING	•			Length: 1.193 I Lead Agency: LRTP#: Pages	FDOT 84-90	
Description: PH FUNDING INCL	5202= TRANSPORTATION AL .UDES CONSTRUCTION OF S	TERNATIVE (TAP) FUN SIDEWALKS,CROSSWA	NDING (2015 MPO TAP PRIORIT) ALKS,BIKE LANES, AND PEDEST	′ #2) TO THE VILLAGE RIAN LIGHTING. LANE	OF TEQUESTA ADDED ELIMINATION	TO THE FDOT RRR JOB.	THIS
ENV	DS	60,000	0	0	0	0	60,000
CST	DS	0	636,761	0	0	0	636,761
CST	DIH	0	68,184	0	0	0	68,184
CST	TALU	0	726,981	0	0	0	726,981
CST	DDR	0	2,256,874	0	0	0	2,256,874
Т.	otal	60,000	3,688,800	0	0	0	3,748,800
	Prior Years Cost	565,090	Future Years Cost			Total Project Cost	4,313,890

Phase	Fund Source	2017	2018	2019	2020	2021	Total
	RTH OF GEORGE BUSH RESURFACING	BLVD. TO NORTH OF (CANA	L) MURANO BAY DRIVE	- Proj# 4378341	Length: 4.340 MI Lead Agency: FDOT LRTP#: Pages 84-90	*Non-SIS*	
PE	DIH	5,001	0	0	0	0	5,001
PE	DDR	600,001	0	0	0	0	600,001
CST	DS	0	0	909,343	0	0	909,343
CST	DIH	0	0	97,381	0	0	97,381
CST	DDR	0	0	6,142,710	0	0	6,142,710
Т	Total		0	7,149,434	0	0	7,754,436
	Prior Years Cos	rt .	Future Years Cost		Total F	Project Cost	7,754,436
	RTH OF HYPOLUXO ROA RESURFACING	AD TO WATERWAY DRIVE -	Proj# 4378351		Length: 1.309 MI Lead Agency: FDOT LRTP#: Pages 84-90	*Non-SIS*	
PE	DIH	5,001	0	0	0	0	5,001
PE	DDR	190,001	0	0	0	0	190,001
CST	DIH	0	0	31,379	0	0	31,379
CST	SA	0	0	1,933,465	0	0	1,933,465
CST	DDR	0	0	340,831	0	0	340,831
Т	otal	195,002	0	2,305,675	0	0	2,500,677

Section 6 - Minor Projects

Phase	Fund Source	2017	2018	2019	2020	2021	Total
	FROM E. OF HAVERHIL ADD LANES & RECONS	LL RD. TO W. OF MILITARY T STRUCT	RAIL - Proj# 2016501		Length: 0.1 MI Lead Agency: PALI	*Non-SIS* W BEACH COUNTY	
Description: 0.1	MI, 6 L						
ROW To	IF otal	0 0	50,000 50,000	0 0	0 0	0 0	50,000 50,000
	Prior Years Cos	st	Future Years Cost		Tota	I Project Cost	50,000
	E. AT FLORIDA'S TURNE INTERSECTION IMPROV				Length: .000 MI Lead Agency: PALI	*Non-SIS* W BEACH COUNTY	
CST To	GT otal	1,500,000 1,500,000	0 0	0 0	0 0	0 0	1,500,000 1,500,000
	Prior Years Cos	st	Future Years Cost		Tota	l Project Cost	1,500,000
	AVE. AT PALM BEACH I	LAKES BLVD Proj# 20055 VEMENT	02		Length: .000 MI Lead Agency: PALI	*Non-SIS* M BEACH COUNTY	
CST To	IF otal	1,500,000 1,500,000	0 0	0 0	0 0	0 0	1,500,000 1,500,000
	Prior Years Cos	st	Future Years Cost		Tota	l Project Cost	1,500,000
	MS RD. FROM S.R. 80 TO ADD LANES & RECONS	O BELVEDERE RD Proj# 2 STRUCT	2015509		Length: 0.9 MI Lead Agency: PALI	*Non-SIS* W BEACH COUNTY	
Description: 0.9	MI, 3 L						
ROW CST	GT GT otal	0 0 0	700,000 0 700,000	0 0 0	0 5,200,000 5,200,000	0 0 0	700,000 5,200,000 5,900,000
	Prior Years Cos	st	Future Years Cost		Tota	l Project Cost	5,900,000

Phase	Fund Source	2017	2018	2019	2020	2021	Total
Type of Work:	INTERSECTION IMPROVEMEN	NT	FT E. OF AVENUE "S" - Proj# 4		Length: .076 MI Lead Agency: FDOT LRTP#: Pages 84-90	*Non-SIS*	
Description: INT VEHICLE TURN	TERSECTION IMPROVEMENTS NING PATHS & REDUCE PED (S INCLUDING RECONS CONFLICT ON SIDEWA	STRUCTION OF SIDEWALK AND ALK IN ALL 4 QUADRANTS. INCL	EDGE OF PAVEMENT LUDES RELOCATING	T TO INCREASE CORNER RADII T SIGNAL CONTROLLER BOX, UPGI	O ACCOMODATE HI RADE SIGNAL POLE	EAVY S TO MAST
RRU	DDR	36,800	0	0	0	0	36,800
CST	DS	609,235	0	0	0	0	609,235
CST	DIH	20,500	0	0	0	0	20,500
ROW	DDR	97,000	263,428	51,274	0	0	411,702
CST	DDR	95,880	0	0	0	0	95,880
Т	otal	859,415	263,428	51,274	0	0	1,174,117
	Prior Years Cost	640,568	Future Years Cost		Total F	Project Cost	1,814,685
Type of Work:	ACH BLVD/SR-804 BLVD AT W TRAFFIC SIGNAL UPDATE		·		Length: .001 MI Lead Agency: FDOT LRTP#: Pages 84-90	*Non-SIS*	
Description: RE	PLACE SIGNAL AT INTERSEC	TION WITH MAST ARN	MS				
CST	DS	484,358	0	0	0	0	484,358
CST	DIH	9,734	0	0	0	0	9,734
ROW	DDR	6,000	54,847	0	0	0	60,847
ENV	DDR	25,000	0	0	0	0	25,000
Т	otal	525,092	54,847	0	0	0	579,939
	Prior Years Cost	330,527	Future Years Cost		Total F	Project Cost	910,466
	ACH BLVD/SR-804 FROM THE ADD LEFT TURN LANE(S)	SB FTE EXIT TO THE	NB FTE EXIT - Proj# 4369961		Length: .313 MI Lead Agency: FDOT LRTP#: Pages 84-90	*Non-SIS*	
Description: AD	D SECOND LEFT TURN LANE	ON SR-804; LENGTHE	N EXISTING WEST BOUND RIG	HT TURN LANE; MILL	AND RESURFACE 52: LFA WITH F	PALM BEACH COUN	TY
PE	DIH	0	10,000	0	0	0	10,000
PE	DDR	0	300,000	0	0	0	300,000
CST	LF	0	0	0	835,878	0	835,878
CST	DS	0	0	0	22,230	0	22,230
CST	DIH	0	0	0	22,200	0	22,200
CST	DDR	0	0	0	213,646	0	213,646
CST	CIGP	0	0	0	835,878	0	835,878
T	otal	0	310,000	0	1,929,832	0	2,239,832
	Prior Years Cost		Future Years Cost		Total F	Project Cost	2,239,832

Phase	Fund Source	2017	2018	2019	2020	2021	Total
	FROM LIMESTONE CREEK ADD LANES & RECONST	K RD. TO W. OF CENTRAL RUCT	BLVD Proj# 2014503		Length: 0.5 MI Lead Agency:	*Non-SIS* PALM BEACH COUNTY	
Description: 0.5	5 MI, 3 L						
CST	IF Total	0 0	1,200,000 1,200,000	0 0	0 0	0 0	1,200,000 1,200,000
	Prior Years Cost		Future Years Cost			Total Project Cost	1,200,000
	VE. AT PALM BEACH LAP INTERSECTION IMPROVI	KES BLVD Proj# 201352 EMENT	0		Length: .000 N Lead Agency:	II *Non-SIS* PALM BEACH COUNTY	
ROW CST T	IF IF Total	400,000 0 400,000	0 0 0	0 2,000,000 2,000,000	0 0 0	0 0 0	400,000 2,000,000 2,400,000
	Prior Years Cost		Future Years Cost			Total Project Cost	2,400,000
	VE. FROM N. OF NORTHL NEW ROAD CONSTRUCT	AKE BLVD. TO ALT. A-1-A TON	- Proj# 2012517		Length: 0.6 MI Lead Agency:	*Non-SIS* PALM BEACH COUNTY	
Description: 0.6	3 MI, 2 L & 3 L						
ROW CST T	IF IF Otal	5,760,000 0 5,760,000	0 0 0	0 5,000,000 5,000,000	0 0 0	0 0 0	5,760,000 5,000,000 10,760,000
	Prior Years Cost		Future Years Cost			Total Project Cost	10,760,000
	DR. FROM S. COUNTY R ADD LANES & RECONST		NCE TO 750' N Proj# 20	015504	Length: 0.1 MI Lead Agency:	*Non-SIS* PALM BEACH COUNTY	
Description: 0.1	l MI, 2 L						
CST T	GT Total	800,000 800,000	0 0	0 0	0 0	0 0	800,000 800,000
	Prior Years Cost		Future Years Cost			Total Project Cost	800,000

Phase	Fund Source	2017	2018	2019	2020	2021	Total
	RD. FROM S.R. 7 TO LYONS NEW ROAD CONSTRUCTION				Length: 1.0 MI Lead Agency: PALI	*Non-SIS* M BEACH COUNTY	
Description: 1.0	MI, 2 L						
CST To	IF otal	4,500,000 4,500,000	0 0	0 0	0 0	0 0	4,500,000 4,500,000
	Prior Years Cost		Future Years Cost		Tota	l Project Cost	4,500,000
	SR-882 AT 16TH PLACE SOU TRAFFIC SIGNALS	TH - Proj# 4306082			Length: .214 MI Lead Agency: FDO LRTP#: Pages 84-9		
Description: AN INSTALL "NEXT	TICIPATED NPV = 4,816,233 I r SIGNAL-16TH PLACE" SIGN	NSTALL A NEW TRAFFIC S S FACING EB & WB TRAFF	SIGNAL; MODIFY THE MED FIC APPROACHING THE IN	DIAN OPENING ON THE ITERSECTION;INSTALL	EAST LEG AND EXTEND THE W LUMINAIRES ON THE EXISTING	ESTBOUND LEFT TURES FPL POLES ON THE I	RN LANE; E. & W.
PE	HSP	84,730	0	0	0	0	84,730
CST	HSP	0	0	461,974	0	0	461,974
T	otal	84,730	0	461,974	0	0	546,704
	Prior Years Cost		Future Years Cost		Tota	l Project Cost	546,704
	/D. AT HIGH RIDGE RD - Pro INTERSECTION IMPROVEME				Length: .000 MI Lead Agency: PALI	*Non-SIS* M BEACH COUNTY	
ROW	IF	100.000	0	0	0	0	100.000
CST	IF	0	0	1,060,000	0	0	1,060,000
Т-	otal	100,000	0	1,060,000	0	0	1,160,000
	Prior Years Cost		Future Years Cost		Tota	l Project Cost	1,160,000
	/D. AT MILITARY TRAIL - Pr INTERSECTION IMPROVEME				Length: .000 MI Lead Agency: PALI	*Non-SIS* M BEACH COUNTY	
ROW	IF	500,000	0	0	0	0	500,000
CST	IF .	0	0	0	1,100,000	0	1,100,000
T	otal	500,000	0	0	1,100,000	0	1,600,000
	Prior Years Cost		Future Years Cost		Tota	l Project Cost	1,600,000

Phase	Fund Source	2017	2018	2019	2020	2021	Total
	AT BUTTS RD Proj# 20 INTERSECTION IMPROV				Length: .000 MI Lead Agency: PAL	*Non-SIS* M BEACH COUNTY	
CST T	IF otal	300,000 300,000	0 0	0 0	0 0	0 0	300,000 300,000
	Prior Years Cos	st	Future Years Cost		Tot	al Project Cost	300,000
	D. FROM N. OF CARIBBE ADD LANES & RECONS	EAN BLVD. TO BEE LINE HV TRUCT	/Y Proj# 2013528		Length: 1.6 MI Lead Agency: PAL	*Non-SIS* .M BEACH COUNTY	
Description: 1.6	MI, 5 L						
CST T	IF otal	9,000,000 9,000,000	0 0	0 0	0 0	0 0	9,000,000 9,000,000
	Prior Years Cos	st	Future Years Cost		Tot	al Project Cost	9,000,000
	CENTRAL BLVD Proj INTERSECTION IMPRO\				Length: .000 MI Lead Agency: PAL	*Non-SIS* M BEACH COUNTY	
CST T	IF otal	0 0	1,000,000 1,000,000	0 0	0 0	0 0	1,000,000 1,000,000
	Prior Years Cos	st	Future Years Cost		Tot	al Project Cost	1,000,000
	OM E. OF FLORIDA'S TU ADD LANES & RECONS	RNPIKE TO W. OF CENTRAI	_ BLVD Proj# 2013522		Length: 1.2 MI Lead Agency: PAL	*Non-SIS* M BEACH COUNTY	
Description: 1.2	MI, 4 L						
CST T	IF otal	6,400,000 6,400,000	0 0	0 0	0 0	0 0	6,400,000 6,400,000
	Prior Years Cos	st	Future Years Cost		Tot	al Project Cost	6,400,000

Phase	Fund Source	2017	2018	2019	2020	2021	Total
	RD. AT JUPITER FARMS RD. INTERSECTION IMPROVEM				Length: .000 MI Lead Agency: PAL	*Non-SIS* .M BEACH COUNTY	
CST	GT otal	750,000 750,000	0 0	0 0	0 0	0 0	750,000 750,000
	Prior Years Cost		Future Years Cost		Tota	al Project Cost	750,000
Type of Work:	RY ROAD EXPANSION, PH.	•			Length: 0.25 MI Lead Agency: PAL	*Non-SIS* .M BEACH GARDENS	
Description: EX	PAND EXISTING CAPABILITI	ES OF EXISTING ROAD					
CST T	ADV otal	600,000 600,000	0 0	0 0	0 0	0 0	600,000 600,000
	Prior Years Cost		Future Years Cost		Tota	al Project Cost	600,000
	RD. AT JOG RD Proj# 20 INTERSECTION IMPROVEM				Length: .000 MI Lead Agency: PAL	*Non-SIS* .M BEACH COUNTY	
CST T	IF 'otal	630,000 630,000	0 0	0 0	0 0	0 0	630,000 630,000
	Prior Years Cost		Future Years Cost		Tota	al Project Cost	630,000
Type of Work:	LIGHTING		R-809 MILITARY TR - Proj# 4		Length: 1.539 MI Lead Agency: FDC LRTP#: Pages 84-9		
Description: INS	STALL INTERSECTION LIGHT	TING AT SHERWOOD FOR	REST BLVD; SOUTH 57TH AVE	E; SOUTHVIEW RD.: HA	VERHILL RD.; & MILITARY TR		
PE	DIH	5,000	0	0	0	0	5,000
PE	HSP	41,290	0	0	0	0	41,290
CST	HSP	0	0	381,531	0	0	381,531
Т	otal	46,290	0	381,531	0	0	427,821
	Prior Years Cost		Future Years Cost		Tota	al Project Cost	427,821

Phase	Fund Source	2017	2018	2019	2020	2021	Total
	AT MILITARY TR Pro INTERSECTION IMPROV				Length: .000 M Lead Agency: I	I *Non-SIS* PALM BEACH COUNTY	
CST	IF otal	0 0	1,500,000 1,500,000	0 0	0 0	0 0	1,500,000 1,500,000
	Prior Years Cos	et .	Future Years Cost			Total Project Cost	1,500,000
Type of Work:	ADD LANES & RECONS	TO ATLANTIC AVE Proj# TRUCT	2013527		Length: 3.0 MI Lead Agency: I	*Non-SIS* PALM BEACH COUNTY	
Description: 3.0 CST To	GT otal	9,700,000 9,700,000	0 0	0 0	0 0	0 0	9,700,000 9,700,000
	Prior Years Cos	st	Future Years Cost			Total Project Cost	9,700,000
	OM HILLSBORO CANAL ADD LANES & RECONS	TO S.W. 18TH STREET - P	roj# 2013530		Length: 0.3 MI Lead Agency: I	*Non-SIS* PALM BEACH COUNTY	
Description: 0.3	MI, 6 L						
CST T	GT otal	2,000,000 2,000,000	0 0	0 0	0 0	0 0	2,000,000 2,000,000
	Prior Years Cos	st	Future Years Cost			Total Project Cost	2,000,000
	OM LAKE WORTH RD. 1 ADD LANES & RECONS	TO S. OF LWDD L-11 CANAL	Proj# 2007500		Length: 0.5 MI Lead Agency: I	*Non-SIS* PALM BEACH COUNTY	
Description: 0.5	MI, 3 L						
CST T	IF otal	0 0	2,500,000 2,500,000	0 0	0 0	0 0	2,500,000 2,500,000
	Prior Years Cos	st .	Future Years Cost			Total Project Cost	2,500,000

Phase	Fund Source	2017	2018	2019	2020	2021	Total
	OM N. OF LWDD L-14 CANAL ADD LANES & RECONSTRUC		o Proj# 2010504B		Length: 1.1 MI Lead Agency: PALM	*Non-SIS* I BEACH COUNTY	
Description: 1.1	MI, 4 L						
CST	GT otal	0 0	5,000,000 5,000,000	0 0	0 0	0 0	5,000,000 5,000,000
	Prior Years Cost		Future Years Cost		Total	Project Cost	5,000,000
Type of Work:	FROM NORTE LAGO TO PINE MISCELLANEOUS CONSTRU	CTION		VATION TO THE OURWE	Length: .693 MI Lead Agency: FDOT LRTP#: Pages 84-90		
•			OVIDE ADEQUATE SUPERELEV				
CST CST	CM SA	1,691,247 2,034,908	0	0	0	0	1,691,247 2,034,908
CST	HSP	233,852	0	0	0	0	2,034,908
	otal	3,960,007	Ö	0	0	0	3,960,007
	Prior Years Cost	389,625	Future Years Cost		Total	Project Cost	4,349,632
	/SR-809 AT ADULT EDUCATION TRAFFIC SIGNALS	ON CENTER, N OF OK	EECHOBEE BLVD/SR-704 - Pr	oj# 4377401	Length: .100 MI Lead Agency: FDO1 LRTP#: Pages 84-90		
Description: AN SIDE OF SR-80		TALL A SIGNALIZED PI	EDESTRIAN CROSSING ACROS	SS SR-809 IN FRONT OF	ADULT EDUCATION CENTER		P ON EAST
PE	HSP	41,484	0	0	0	0	41,484
CST	HSP	0	0	226,553	0	0	226,553
T	otal	41,484	0	226,553	0	0	268,037
	Prior Years Cost		Future Years Cost		Total	Project Cost	268,037

Phase	Fund Source	2017	2018	2019	2020	2021	Total
	/SR-809 AT NORTHLAKE I ADD TURN LANE(S)	BLVD - Proj# 4316451			Length: .097 N Lead Agency:	II *Non-SIS* PALM BEACH COUNTY	
Description: INT	ERSECTION IMPROVEME	NTS CIGP/JPA WITH PALM	M BEACH COUNTY PROJEC	T 2011501			
CST CST T	IF CIGP otal	650,000 350,000 1,000,000	0 0 0	0 0 0	0 0 0	0 0 0	650,000 350,000 1,000,000
	Prior Years Cost	200,000	Future Years Cost			Total Project Cost	1,200,000
Type of Work:	STATION AT PALM BEAC RAIL CAPACITY PROJECT SR-80/SOUTHERN BLVD.	Г	DRT - Proj# 4370741		Length: .000 N Lead Agency: LRTP#: Pages	FDOT	
CAP T	TRIP otal	0 0	250,000 250,000	0 0	0 0	0 0	250,000 250,000
	Prior Years Cost		Future Years Cost			Total Project Cost	250,000
	BLVD. FROM E. OF HALL E ADD LANES & RECONSTF) Proj# 2003503B		Length: 2.4 MI Lead Agency:	*Non-SIS* PALM BEACH COUNTY	
Description: 2.4	MI, 4 L						
CST T	IF otal	0 0	0 0	9,200,000 9,200,000	0 0	0 0	9,200,000 9,200,000
	Prior Years Cost		Future Years Cost			Total Project Cost	9,200,000
	BLVD. FROM E. OF SEMING ADD LANES & RECONSTR		TO E. OF HALL BLVD P	roj# 2003503A	Length: 1.0 MI Lead Agency:	*Non-SIS* PALM BEACH COUNTY	
Description: 1.0	MI, 4 L						
CST T	IF otal	3,000,000 3,000,000	0 0	0 0	0 0	0 0	3,000,000 3,000,000
	Prior Years Cost		Future Years Cost			Total Project Cost	3,000,000

Phase	Fund Source	2017	2018	2019	2020	2021	Total
	BLVD. AT CHURCH ST. INTERSECTION IMPROVE				Length: .000 M Lead Agency:	I *Non-SIS* PALM BEACH COUNTY	
ROW CST	IF IF otal	1,000,000 0 1,000,000	0 0 0	0 1,200,000 1,200,000	0 0 0	0 0 0	1,000,000 1,200,000 2,200,000
	Prior Years Cost		Future Years Cost			Total Project Cost	2,200,000
	Y. FROM YAMATO RD. TO ADD LANES & RECONST	D LINTON BLVD Proj# 2 RUCT	2014500		Length: 3.0 MI Lead Agency:	*Non-SIS* PALM BEACH COUNTY	
Description: 3.0	MI, 3 L						
CST T	IF otal	0 0	10,350,000 10,350,000	0 0	0 0	0 0	10,350,000 10,350,000
	Prior Years Cost		Future Years Cost			Total Project Cost	10,350,000
	ARK RD. FROM E. OF MILI INTERSECTION IMPROVE	ITARY TRAIL TO I-95 - Pro	oj# 2016506		Length: .000 M Lead Agency:	I *Non-SIS* PALM BEACH COUNTY	
CST T	IF otal	0 0	800,000 800,000	0 0	0 0	0 0	800,000 800,000
	Prior Years Cost		Future Years Cost			Total Project Cost	800,000
PEDESTRIAN A	ACCESS BRIDGE - Proj#	2016100			Lead Agency:	*Non-SIS* PALM BEACH GARDENS	
Description: CO	NSTRUCT PED. ACCESS	DURING THE REPLACEMI	ENT OF EXISTING BRIDGES	8			
CST T	ADV otal	750,000 750,000	0 0	0 0	0 0	0 0	750,000 750,000
	Prior Years Cost		Future Years Cost			Total Project Cost	750,000

Phase	Fund Source	2017	2018	2019	2020	2021	Total
	CENTRAL BLVD Proj# 2 INTERSECTION IMPROVEM		Length: .000 MI *Non-SIS* Lead Agency: PALM BEACH COUNTY				
CST T	IF otal	500,000 500,000	0 0	0 0	0 0	0 0	500,000 500,000
	Prior Years Cost		Future Years Cost		Tota	l Project Cost	500,000
	MILITARY TR Proj# 2012 INTERSECTION IMPROVEM				Length: .000 MI Lead Agency: PALI	*Non-SIS* M BEACH COUNTY	
CST T	IF otal	1,800,000 1,800,000	0 0	0 0	0 0	0 0	1,800,000 1,800,000
	Prior Years Cost		Future Years Cost		Tota	l Project Cost	1,800,000
	FROM JOG RD. TO HAVER ADD LANES & RECONSTRU		29		Length: 1.0 MI Lead Agency: PALI	*Non-SIS* M BEACH COUNTY	
Description: 1.0	MI, 5 L						
CST T	IF otal	3,200,000 3,200,000	0 0	0 0	0 0	0 0	3,200,000 3,200,000
	Prior Years Cost		Future Years Cost		Tota	l Project Cost	3,200,000
ROEBUCK RD. Type of Work:	FROM S.R. 7 TO JOG RD.	- Proj# 2005506			Length: 3.0 MI Lead Agency: PAL	*Non-SIS* W BEACH COUNTY	
Description: 3.0	MI, 4 L						
PE T	IF otal	0 0	0 0	0 0	100,000 100,000	0 0	100,000 100,000
	Prior Years Cost		Future Years Cost		Tota	l Project Cost	100,000

Phase	Fund Source	2017	2018	2019	2020	2021	Total
	BEACH BLVD. FROM M- ADD LANES & RECONS	CANAL TO S. OF ORANGE	BLVD Proj# 2014501		Length: 1.0 MI Lead Agency: PAL	*Non-SIS* M BEACH COUNTY	
Description: 1.0	MI, 3/5 L						
CST T	GT otal	0 0	3,700,000 3,700,000	0 0	0 0	0 0	3,700,000 3,700,000
	Prior Years Cos	st	Future Years Cost		Tota	al Project Cost	3,700,000
	ATT WHITNEY RD. AT N INTERSECTION IMPROV	ORTHLAKE BLVD Proj# /EMENT	1997512		Length: .000 MI Lead Agency: PAL	*Non-SIS* M BEACH COUNTY	
CST T	GT otal	4,200,000 4,200,000	0 0	0 0	0 0	0 0	4,200,000 4,200,000
	Prior Years Cos	st	Future Years Cost		Total Project Cost 4		
	ATT WHITNEY RD. FROM ADD LANES & RECONS		NORTHLAKE BLVD Proj#	1997511	Length: 1.8 MI Lead Agency: PAL	*Non-SIS* M BEACH COUNTY	
Description: 1.8	MI, 4/6 L						
CST T	GT otal	7,400,000 7,400,000	0 0	0 0	0 0	0 0	7,400,000 7,400,000
	Prior Years Cos	st	Future Years Cost		Tota	Il Project Cost	7,400,000
	H RD. FROM E. OF CONG ADD LANES & RECONS	GRESS AVE. TO OLD DIXIE	HWY Proj# 2003514		Length: 0.9 MI Lead Agency: PAL	*Non-SIS* M BEACH COUNTY	
Description: 0.9	MI, 2 L & 3 L						
CST T	IF otal	4,080,000 4,080,000	0 0	0 0	0 0	0 0	4,080,000 4,080,000
	Prior Years Cos	st	Future Years Cost		Tota	Il Project Cost	4,080,000

Phase	Fund Source	2017	2018	2019	2020	2021	Total
_	LUE HERON BLVD/SR-708 - I MISCELLANEOUS CONSTRUC	•	Length: .030 MI Lead Agency: FDO	*Non-SIS* T			
Description: LFA	WITH THE CITY OF RIVIERA	BEACH FOR 33,750					
ROW	LF	24,096	0	0	0	0	24,096
T	otal	24,096	0	0	0	0	24,096
	Prior Years Cost	9,654	Future Years Cost		Tota	l Project Cost	33,750

Section 7 - O&M - Roadways

Phase	Fund Source	2017	2018	2019	2020	2021	Total	
	5TH AVE N, 16TH, 17TH, 18TH, TERRACE - Proj# LW201505 ype of Work: RESURFACING					*Non-SIS* Lead Agency: LAKE WORTH		
CST Te	LF otal	0 0	932,000 932,000	0 0	0 0	0 0	932,000 932,000	
	Prior Years Cost		Future Years Cost			Total Project Cost	932,000	
	/ER LAKE OSBORNE DR. 1 BRIDGE REPLACEMENT	O - Proj# 2015508			Length: .000 M Lead Agency:	II *Non-SIS* PALM BEACH COUNTY		
ROW	IF	0	150,000	0	0	0	150,000	
CST	i. IF	0	0	0	6,000,000	0	6,000,000	
	otal	0	150,000	0	6,000,000	0	6,150,000	
	Prior Years Cost		Future Years Cost			Total Project Cost	6,150,000	
	Y - Proj# RB201702 STORMWATER AND DRAIN	IAGE			Lead Agency:	*Non-SIS* RIVIERA BEACH		
CST	LF	166,250	0	0	0	0	166,250	
T	otal	166,250	0	0	0	0	166,250	
	Prior Years Cost		Future Years Cost			Total Project Cost	166,250	
	18TH STREET TO W. 20TH STORMWATER AND DRAIN		943		Lead Agency:	*Non-SIS* RIVIERA BEACH		
CST	LF	0	0	367,500	0	0	367,500	
T	otal	0	0	367,500	0	0	367,500	
	Prior Years Cost		Future Years Cost			Total Project Cost	367,500	
	13TH STREET TO W. 15TH STORMWATER AND DRAIN		949		Lead Agency:	*Non-SIS* RIVIERA BEACH		
CST	LF	0	0	306,250	0	0	306,250	
T	otal	0	0	306,250	0	0	306,250	
	Prior Years Cost		Future Years Cost			Total Project Cost	306,250	

Phase	Fund Source	2017	2018	2019	2020	2021	Total
	ST (BLUE HERON TO SIL STORMWATER AND DRA	VER BEACH) - Proj# RB201 AINAGE		*Non-SIS* Lead Agency: RIVIERA BEACH			
CST T	LF otal	0 0	0 0	1,662,500 1,662,500	0 0	0 0	1,662,500 1,662,500
	Prior Years Cost	•	Future Years Cost			Total Project Cost	1,662,500
	ST (BLUE HERON TO W. STORMWATER AND DRA	18TH STREET) - Proj# RB2 AINAGE	01941		Lead Agency:	*Non-SIS* RIVIERA BEACH	
CST T	LF otal	0 0	0 0	1,225,000 1,225,000	0 0	0 0	1,225,000 1,225,000
	Prior Years Cost	•	Future Years Cost			Total Project Cost	1,225,000
	ST (BLUE HERON TO W. STORMWATER AND DRA	15TH STREET) - Proj# RB2 AINAGE	01945		Lead Agency:	*Non-SIS* RIVIERA BEACH	
CST T	LF otal	0 0	0 0	1,443,750 1,443,750	0 0	0 0	1,443,750 1,443,750
	Prior Years Cost	•	Future Years Cost			Total Project Cost	1,443,750
	ST (BLUE HERON TO W. STORMWATER AND DRA	37TH STREET) - Proj# RB2 AINAGE	01946		Lead Agency:	*Non-SIS* RIVIERA BEACH	
CST T	LF otal	0 0	0 0	1,557,500 1,557,500	0 0	0 0	1,557,500 1,557,500
	Prior Years Cost	•	Future Years Cost			Total Project Cost	1,557,500
	. 3RD STREET TO W. 1ST STORMWATER AND DRA	STREET) - Proj# RB201831 AINAGE	I		Lead Agency:	*Non-SIS* RIVIERA BEACH	
CST T	LF otal	0 0	236,250 236,250	0 0	0 0	0 0	236,250 236,250
	Prior Years Cost		Future Years Cost			Total Project Cost	236,250

Phase	Fund Source	2017	2018	2019	2020	2021	Total
	UE HERON TO W. 13TH STORMWATER AND DR	STREET) - NO CURB - Pro AINAGE	*Non-SIS* Lead Agency: RIVIERA BEACH				
CST	LF otal	0 0	1,155,000 1,155,000	0 0	0 0	0 0	1,155,000 1,155,000
	Prior Years Cos	t	Future Years Cost			Total Project Cost	1,155,000
	11TH STREET TO W. 14 STORMWATER AND DR.	TH STREET) - Proj# RB201 AINAGE	1839		Lead Agency:	*Non-SIS* RIVIERA BEACH	
CST To	LF otal	0 0	463,750 463,750	0 0	0 0	0 0	463,750 463,750
	Prior Years Cos	t	Future Years Cost			Total Project Cost	463,750
	14TH STREET TO W. 11 STORMWATER AND DR	TH STREET) - Proj# RB201 AINAGE	840		Lead Agency:	*Non-SIS* RIVIERA BEACH	
CST	LF	0	463,750	0	0	0	463,750
Тс	otal	0	463,750	0	0	0	463,750
	Prior Years Cos	t	Future Years Cost			Total Project Cost	463,750
	RD./BOCA CLUB FROM BRIDGE REHABILITATION		ATERWAY TO - Proj# 20035	501	Length: .000 N Lead Agency:	II *Non-SIS* PALM BEACH COUNTY	
CST	IF otal	6,000,000 6,000,000	0 0	0 0	0 0	0 0	6,000,000 6,000,000
	Prior Years Cos	t	Future Years Cost			Total Project Cost	6,000,000
	RATON SIGNAL MAINT FRAFFIC SIGNALS	ENANCE & OPS ON STATE	HWY SYSTEM - Proj# 4278	8025	Length: .000 N Lead Agency: LRTP#: Pages	BOCA RATON	
OPS	DITS	110,682	113,449	116,285	119,192	122,172	581,780
OPS To	DDR otal	101,915 212,597	105,526 218.975	109,260 225,545	113,119 232,311	117,108 239.280	546,928 1,128,708
	Prior Years Cos	•	Future Years Cost		,- : -	Total Project Cost	1,273,108

Phase	Fund Source	2017	2018	2019	2020	2021	Total
	RD. FROM E. OF CONGRES ADD LANES & RECONSTRU		E-4 CANAL - Proj# 2015510		Length: 0.3 MI Lead Agency: I	*Non-SIS* PALM BEACH COUNTY	
Description: 0.3	3 MI, 6 L						
ROW	IF	0	100,000	0	0	0	100,000
CST T	IF 'otal	0 0	0 100,000	0 0	1,500,000 1,500,000	0 0	1,500,000 1,600,000
	Prior Years Cost		Future Years Cost			Total Project Cost	1,600,000
	RK IMPROVEMENTS - Proj# RESURFACING	LW201504			Lead Agency: I	*Non-SIS* LAKE WORTH	
CST T	LF otal	0 0	1,160,000 1,160,000	0 0	0 0	0 0	1,160,000 1,160,000
	Prior Years Cost		Future Years Cost			Total Project Cost	1,160,000
	OFTWARE PURCHASES - P TOLL DATA CENTER	roj# 4138912			Length: .000 M Lead Agency: I LRTP#: Pages	FDOT	
CAP T	PKYI Total	350,000 350,000	350,000 350,000	350,000 350,000	350,000 350,000	350,000 350,000	1,750,000 1,750,000
	Prior Years Cost	2,025,490	Future Years Cost	1,750,000		Total Project Cost	5,525,490
	YSTEM HARDWARE ENHANG TOLL DATA CENTER	CEMENTS - Proj# 4138	911		Length: .000 M Lead Agency: I LRTP#: Pages	FDOT	
CAP T	PKYI Total	320,000 320,000	320,000 320,000	320,000 320,000	320,000 320,000	320,000 320,000	1,600,000 1,600,000
	Prior Years Cost	20,235,678	Future Years Cost	1,750,000		Total Project Cost	23,585,678

Phase	Fund Source	2017	2018	2019	2020	2021	Total
	VE. OVER W.P.B. "F" CANAI BRIDGE REPLACEMENT	L AT N. OF OKEECHOB	Length: 0.1 MI *Non-SIS* Lead Agency: PALM BEACH COUNTY				
Description: 0.1	1 MI, 5 L (BRIDGE REPLACEM	MENT - CULVERT)					
ROW	IF	50,000	0	0	0	0	50,000
CST	IF	0	500,000	0	0	0	500,000
	Гotal	50,000	500,000	0	0	0	550,000
	Prior Years Cost		Future Years Cost			Total Project Cost	550,000
	- Proj# RB201707 STORMWATER AND DRAIN	AGE			Lead Agency:	*Non-SIS* RIVIERA BEACH	
CST	LF	1,050,000	0	0	0	0	1,050,000
Т	Гotal	1,050,000	0	0	0	0	1,050,000
	Prior Years Cost		Future Years Cost			Total Project Cost	1,050,000
	(N&S) - Proj# RB201713 STORMWATER AND DRAIN	AGE			Lead Agency:	*Non-SIS* RIVIERA BEACH	
CST	LF	341,250	0	0	0	0	341,250
Т	Гotal	341,250	0	0	0	0	341,250
	Prior Years Cost		Future Years Cost			Total Project Cost	341,250
	INEERING OPERATIONS - F OPERATING/ADMIN. ASSIS	•			Lead Agency:	*Non-SIS* PALM BEACH COUNTY	
OPS	ADV	19,622,401	19,622,401	19,622,401	19,622,401	0	78,489,604
OPS	GT	6,526,000	6,526,000	6,526,000	6,526,000	0	26,104,000
OPS	LF	9,815,000	9,815,000	9,815,000	9,815,000	0	39,260,000
	Total	35,963,401	35,963,401	35,963,401	35,963,401	0	143,853,604
	Prior Years Cost		Future Years Cost			Total Project Cost	143,853,604

Phase	Fund Source	2017	2018	2019	2020	2021	Total
	SR 80) FROM REHABILITA REHABILITATION	TION/HEAVY MAINTENAI	NCE TO - Proj# PBC-880		Length: .000 M Lead Agency:	II *Non-SIS* PALM BEACH COUNTY	
CST T	GT Total	1,000,000 1,000,000	1,000,000 1,000,000	1,000,000 1,000,000	0 0	0 0	3,000,000 3,000,000
	Prior Years Cost		Future Years Cost			Total Project Cost	3,000,000
	SR 80) OVER C-51 CANAL BRIDGE REPLACEMENT	- Proj# 2015500			Length: .000 N Lead Agency:	II *Non-SIS* PALM BEACH COUNTY	
CST T	GT Total	0 0	0 0	2,200,000 2,200,000	0 0	0 0	2,200,000 2,200,000
	Prior Years Cost		Future Years Cost			Total Project Cost	2,200,000
	AD - Proj# RB201708 STORMWATER AND DRAI	NAGE			Lead Agency:	*Non-SIS* RIVIERA BEACH	
CST T	LF 'otal	260,000 260,000	0 0	0 0	0 0	0 0	260,000 260,000
	Prior Years Cost		Future Years Cost			Total Project Cost	260,000
	OVER L.W.D.D. L-2 CANAL BRIDGE REPLACEMENT	FROM FAIR GREEN RD. T	O 15TH LN. N. TO - Proj#	2014510	Length: 0.1 MI Lead Agency:	*Non-SIS* PALM BEACH COUNTY	
Description: 0.1	MI, 3 L (BRIDGE REPLACE	EMENT - CULVERT)					
CST T	GT ⁻ otal	700,000 700,000	0 0	0 0	0 0	0 0	700,000 700,000
	Prior Years Cost		Future Years Cost			Total Project Cost	700,000

Phase	Fund Source	2017	2018	2019	2020	2021	Total
	AVENUE/SR-804 OVER ICWW BRIDGE - PAINTING	BRIDGE PAINTING -	Proj# 4311061		Length: .066 MI Lead Agency: F LRTP#: Pages 8	DOT	
CST	DIH	206,641	0	0	0	0	206,641
CST	BRRP	4,066,971	0	0	0	0	4,066,971
CST	DDR	104,784	0	0	0	0	104,784
To	otal	4,378,396	0	0	0	0	4,378,396
	Prior Years Cost	112,771	Future Years Cost		7	Fotal Project Cost	4,491,167
ELM ST AND S Type of Work: I	OUTH F ST - Proj# LW20150 RESURFACING	09			Lead Agency: L	*Non-SIS* AKE WORTH	
CST	LF	0	0	0	493,000	0	493,000
	otal	0	0	0	493,000	0	493,000
	Prior Years Cost		Future Years Cost		7	Fotal Project Cost	493,000
	- Proj# RB201709 STORMWATER AND DRAINA	\GE			Lead Agency: R	*Non-SIS* IVIERA BEACH	
CST	LF	560.000	0	0	0	0	560,000
	otal	560,000	0	0	Ö	Ŏ	560,000
	Prior Years Cost		Future Years Cost		7	Total Project Cost	560,000
	E - Proj# RB201710 STORMWATER AND DRAINA	.GE			Lead Agency: R	*Non-SIS*	
Type of work:	STURINIVATER AND DRAINA	NGE			Leau Agency: R	IVIENA DEACH	
CST	LF	1,006,250	0	0	0	0	1,006,250
То	otal	1,006,250	0	0	0	0	1,006,250
	Prior Years Cost		Future Years Cost		7	Fotal Project Cost	1,006,250

Phase	Fund Source	2017	2018	2019	2020	2021	Total
	IGO RD. OVER L.W.D.D. L-8 BRIDGE REPLACEMENT	CANAL FROM EDGEWA	TER DRIVE TO BARBADOS	RD Proj# 2015520	Length: 0.6 MI Lead Agency: PAL	*Non-SIS* M BEACH COUNTY	
Description: 0.6	MI, 3 L (BRIDGE REPLACEI	MENT)					
ROW	IF	50,000	0	0	0	0	50,000
CST T	IF otal	0 50,000	0 0	1,600,000 1,600,000	0 0	0 0	1,600,000 1,650,000
		30,000		1,000,000	-	<u> </u>	
	Prior Years Cost		Future Years Cost		I Ota	al Project Cost	1,650,000
	IGO RD. OVER LWDD L-6 C. ADD LANES & RECONSTRI		CA RD. TO SUMMIT BLVD.	- Proj# 2014511	Length: 0.6 MI Lead Agency: PAL	*Non-SIS* M BEACH COUNTY	
Description: 0.6	MI, 3 L						
CST	GT	0	1,900,000	0	0	0	1,900,000
Т	otal	0	1,900,000	0	0	0	1,900,000
	Prior Years Cost		Future Years Cost		Tota	al Project Cost	1,900,000
	GO RD. OVER LWDD L-9 &. BRIDGE REPLACEMENT	L-10 CANALS FROM 10	TH AVE. NORTH TO EDGEW	ATER DRIVE - Proj# 2016		*Non-SIS* M BEACH COUNTY	
Description: 0.9	MI, 3 L (BRIDGE REPLACEI	MENTS)					
ROW	IF	0	100,000	0	0	0	100,000
CST _	IF	0	0	0	3,300,000	0	3,300,000
	otal	0	100,000	0	3,300,000	0	3,400,000
	Prior Years Cost		Future Years Cost		Tota	al Project Cost	3,400,000
FLORIDA TPK Type of Work:	MAINLINE GUARDRAIL FR GUARDRAIL	OM MP 103.70 TO 106.11	- Proj# 4351723		Length: 3.490 MI Lead Agency: FDO LRTP#: Pages 84-9		
CST	PKYI	244,367	0	0	0	0	244,367
Т	otal	244,367	0	0	0	0	244,367
	Prior Years Cost	62,122	Future Years Cost		Tota	al Project Cost	306,489

Phase	Fund Source	2017	2018	2019	2020	2021	Total
FLORIDA TPK Type of Work:	MAINLINE GUARDRAIL FRO GUARDRAIL	M MP 92.53 TO 102.47	- Proj# 4351713		Length: 12.390 M Lead Agency: Fl LRTP#: Pages 8	DOT	
CST	PKYI	1,720,460	0	0	0	0	1,720,460
т	otal	1,720,460	0	0	0	0	1,720,460
	Prior Years Cost	228,225	Future Years Cost		Т	otal Project Cost	1,948,685
FLORIDA TPK Type of Work: I		//P92.53-102.47 NB&SB)	& (MP90.06-90.30 NB ONLY)	- Proj# 4351711	Length: 12.390 M Lead Agency: Fl LRTP#: Pages 8	DOT	
CST	PKYR	14,931,163	0	0	0	0	14,931,163
Т	otal	14,931,163	0	0	0	0	14,931,163
	Prior Years Cost	1,336,083	Future Years Cost		T	otal Project Cost	16,267,246
	MAINLINE RESURFACING FI RESURFACING	ROM MP 103.70 TO 106	.11 (PALM BEACH COUNTY) -	Proj# 4351721	Length: 3.490 M Lead Agency: Fl LRTP#: Pages 8	DOT	
CST	PKYR	3,074,573	0	0	0	0	3,074,573
То	otal	3,074,573	0	0	0	0	3,074,573
	Prior Years Cost	31,640	Future Years Cost		Т	otal Project Cost	3,106,213
	MAINLINE THERMOPLASTIC SIGNING/PAVEMENT MARKI		ROM MP 103.70 TO 106.11 - P	roj# 4351722	Length: 3.490 M Lead Agency: Fl LRTP#: Pages 8	DOT	
CST	PKYR	0	90,024	0	0	0	90,024
т	otal	0	90,024	0	0	0	90,024
	Prior Years Cost		Future Years Cost		Т	otal Project Cost	90,024
	MAINLINE THERMOPLASTIC SIGNING/PAVEMENT MARKI		ROM MP 92.53 TO 102.47 - Pro	oj# 4351712	Length: 12.390 M Lead Agency: Fl LRTP#: Pages 8	DOT	
CST	PKYR	0	568,626	0	0	0	568,626
To	otal	0	568,626	0	0	0	568,626
	Prior Years Cost		Future Years Cost		Т	otal Project Cost	568,626

Phase	Fund Source	2017	2018	2019	2020	2021	Total
	NPIKE BOCA RATON TOLL TOLL DATA CENTER	S DATA CENTER IMPRO	VEMENT - Proj# 4067092		Length: .200 MI Lead Agency: FI LRTP#: Pages 8		
CST	PKYI	30,475	0	0	0	0	30,475
T	otal	30,475	0	0	0	0	30,475
	Prior Years Cost		Future Years Cost		T	otal Project Cost	30,475
	MA LANE - Proj# RB2017 [,] STORMWATER AND DRAI				Lead Agency: R	*Non-SIS* IVIERA BEACH	
CST	LF	507,500	0	0	0	0	507,500
Te	otal	507,500	0	0	0	0	507,500
	Prior Years Cost		Future Years Cost		7	otal Project Cost	507,500
	LOCK REPLACEMENT - F ROUTINE MAINTENANCE	Proj# 4362282			Length: .000 MI Lead Agency: FI LRTP#: Pages 8		
MNT	D	200,000	200,000	0	0	0	400,000
T	otal	200,000	200,000	0	0	0	400,000
	Prior Years Cost	200,000	Future Years Cost		T	otal Project Cost	600,000
	LOCK REPLACEMENT - F ROUTINE MAINTENANCE	Proj# 4362283			Length: .000 MI Lead Agency: FI LRTP#: Pages 8		
MNT	D	0	0	200,000	200,000	200,000	600,000
T	otal	0	0	200,000	200,000	200,000	600,000
	Prior Years Cost		Future Years Cost		T	otal Project Cost	600,000
	NAGEMENT PALM BEACH ROUTINE MAINTENANCE	H COUNTY - Proj# 43290	41		Length: 46.018 M Lead Agency: FI LRTP#: Pages 8	DOT	
MNT	D	3,415,000	3,415,000	3,415,000	1,915,000	0	12,160,000
T	otal	3,415,000	3,415,000	3,415,000	1,915,000	0	12,160,000
	Prior Years Cost	11,745,000	Future Years Cost		Т	otal Project Cost	23,905,000

Phase	Fund Source	2017	2018	2019	2020	2021	Total
	NAGEMENT PALM BEACH COROLLINE MAINTENANCE	OUNTY - Proj# 432904	42		Length: .000 MI Lead Agency: FDO1 LRTP#: Pages 84-90		
MNT	D	0	0	0	2,000,000	3,500,000	5,500,000
Т	otal	0	0	0	2,000,000	3,500,000	5,500,000
	Prior Years Cost		Future Years Cost		Total	Project Cost	5,500,000
Type of Work:					Length: .629 MI Lead Agency: FDO1 LRTP#: Pages 84-90		
Description: BR	IDGE #930335, #930336, #9303	377, #930378 REPLACE	E HIGH MAST LIGHT POLES W/C	CONVENTIONAL LIGH	ITING		
CST	DIH	0	34,352	0	0	0	34,352
CST	BRRP	0	726,213	0	0	0	726,213
т	otal	0	760,565	0	0	0	760,565
	Prior Years Cost	215,695	Future Years Cost		Total	Project Cost	976,260
	-18 TO PALM BEACH/ MARTIN RESURFACING	COUNTYLINE - Proj	# 4342732		Length: 2.013 MI Lead Agency: FDO1 LRTP#: Pages 84-90		
Description: LE	T WITH 434273-1 **SEE WP45	FOR ADDITIONAL PRO	DJECT COMMENTS**				
CST	SA	228,323	0	0	0	0	228,323
CST	ACNP	5,225,080	0	0	0	0	5,225,080
T	otal	5,453,403	0	0	0	0	5,453,403
	Prior Years Cost	183,264	Future Years Cost		Total	Project Cost	5,636,667

Phase	Fund Source	2017	2018	2019	2020	2021	Total
Type of Work:	M THE L30 CANAL TO N. OF C RESURFACING		•		Length: 7.598 MI Lead Agency: FDOT LRTP#: Pages 84-90	1	
Description: SB LANDSCAPING	SLIMITS= FROM THE L30 CAN SWAS REMOVED FROM THE	AL TO N. OF GATEW <i>F</i> PROJECT ESTIMATE	AY BLVD. NB LIMITS= FROM S. C ON 5/1/12 **SEE WP45 FOR ADD	OF BOYNTON BCH BLV DITIONAL PROJECT CO	/D TO N. OF GATEWAY BLVD I-95 OMMENTS**	5 PAVEMENT REPAI	R
RRU	DDR	10,000	0	0	0	0	10,000
RRU	ACNP	20,000	0	0	0	0	20,000
CST	DS	0	371,351	0	0	0	371,351
CST	DDR	0	78,975	0	0	0	78,975
CST	ACNP	0	11,036,411	0	0	0	11,036,411
Т	otal	30,000	11,486,737	0	0	0	11,516,737
	Prior Years Cost	1,359,239	Future Years Cost		Total	Project Cost	12,875,976
Type of Work:			CO Proj# 4223332 IAL VEHICLE FOR RESPONDING	G TO MAJOR FREEWA	Length: .000 MI Lead Agency: FDOT LRTP#: Pages 84-90 Y INCIDENTS		
OPS	DDR	578,000	578,000	578,000	578,000	578,000	2,890,000
Т	otal	578,000	578,000	578,000	578,000	578,000	2,890,000
	Prior Years Cost		Future Years Cost		Total	Project Cost	2,890,000
Type of Work:	THBOUND RAMPS AT GATEV RESURFACING	·			Length: .992 MI Lead Agency: FDOT LRTP#: Pages 84-90		
Description: RE	SURFACE AND RESTRIPE SE	3 I-95 ON/OFF RAMPS	AND GATEWAY BLVD FROM HIG	GH RIDGE RD TO I-95	SOUTHBOUND RAMPS		
CST	SA	0	0	0	111,000	0	111,000
RRU	ACNP	0	0	0	53,593	0	53,593
CST	ACNP	0	0	0	1,331,588	0	1,331,588
Т	otal	0	0	0	1,496,181	0	1,496,181
	Prior Years Cost	162,603	Future Years Cost		Total	Project Cost	1,658,784

Phase	Fund Source	2017	2018	2019	2020	2021	Total
	- Proj# RB201706 STORMWATER AND DRAIN	IAGE			Lead Agency:	*Non-SIS* RIVIERA BEACH	
CST To	LF otal	288,750 288,750	0 0	0 0	0 0	0 0	288,750 288,750
	Prior Years Cost		Future Years Cost			Total Project Cost	288,750
	: - Proj# RB201705 STORMWATER AND DRAIN	IAGE			Lead Agency:	*Non-SIS* RIVIERA BEACH	
CST To	LF otal	533,750 533,750	0 0	0 0	0 0	0 0	533,750 533,750
	Prior Years Cost		Future Years Cost			Total Project Cost	533,750
	- Proj# RB201704 STORMWATER AND DRAIN	IAGE			Lead Agency:	*Non-SIS* RIVIERA BEACH	
CST To	LF otal	1,200,500 1,200,500	0 0	0 0	0 0	0 0	1,200,500 1,200,500
	Prior Years Cost		Future Years Cost			Total Project Cost	1,200,500
Type of Work:	ROUTINE MAINTENANCE		CH COUNTY - Proj# 41667		Length: .000 M Lead Agency: LRTP#: Pages CKUP OF VARIOUS ROADS	FDOT 84-90	гү
MNT T e	D otal	18,404 18,404	18,404 18,404	18,404 18,404	18,404 18,404	18,404 18,404	92,020 92,020
	Prior Years Cost		Future Years Cost			Total Project Cost	92,020
	OUTH 25TH COURT (W. OF STORMWATER AND DRAIN		01950		Lead Agency:	*Non-SIS* RIVIERA BEACH	
CST To	LF otal	0 0	0 0	760,000 760,000	0 0	0 0	760,000 760,000
	Prior Years Cost		Future Years Cost			Total Project Cost	760,000

Phase	Fund Source	2017	2018	2019	2020	2021	Total
	5TH TO 10TH - Proj# LV RESURFACING	V201503			Lead Agency: LA	*Non-SIS* KE WORTH	
CST T	LF otal	525,000 525,000	0 0	0 0	0 0	0 0	525,000 525,000
	Prior Years Cos	t	Future Years Cost		То	tal Project Cost	525,000
	BLVD. FROM S.R. 710 TO RESURFACING) MILITARY TR Proj# 2015	5515		Length: .000 MI Lead Agency: PA	*Non-SIS* LM BEACH COUNTY	
Description: SA	FETY IMPROVEMENTS 8	RESURFACING					
CST T	GT otal	1,500,000 1,500,000	0 0	0 0	0 0	0 0	1,500,000 1,500,000
	Prior Years Cos	t	Future Years Cost		То	tal Project Cost	1,500,000
	UE LOAN REPAYMENT FUNDING ACTION	- Proj# OCEAN-AV			Lead Agency: PA	*Non-SIS* LM BEACH COUNTY	
Description: BO	ND ISSUANCE FOR INTE	RACOASTAL BRIDGE REPLA	CEMENT REQUIRES ANNUAL	REPAYMENT			
RPY T	GT otal	1,029,000 1,029,000	1,029,000 1,029,000	1,029,000 1,029,000	1,029,000 1,029,000	0 0	4,116,000 4,116,000
	Prior Years Cos	rt	Future Years Cost		То	tal Project Cost	4,116,000
	ITS MAINTENANCE - F ITS FREEWAY MANAGE	•			Length: .000 MI Lead Agency: FD LRTP#: Pages 84-		
MNT T	D 'otal	0 0	0 0	1,800,000 1,800,000	1,800,000 1,800,000	1,800,000 1,800,000	5,400,000 5,400,000
	Prior Years Cos	rt	Future Years Cost	3,600,000	То	tal Project Cost	9,000,000

Phase	Fund Source	2017	2018	2019	2020	2021	Total
Type of Work: I	CO NPDES - Proj# 2335144 ROUTINE MAINTENANCE				Length: .000 MI Lead Agency: FDOT LRTP#: Pages 84-90		
Description: NPI	DES PROGRAM FOR PALM BE	ACH COUNTY NPDES-I	MS4; MUNICIPAL SEPERATE	STORM SEWER SYSTI	EM		
MNT To	D otal	15,000 15,000	15,000 15,000	15,000 15,000	15,000 15,000	15,000 15,000	75,000 75,000
	Prior Years Cost		Future Years Cost		Total	Project Cost	75,000
	COUNTY CLEARING AND GRU ROUTINE MAINTENANCE	BBING PRIMARY - Pr	oj# 4276263		Length: .000 MI Lead Agency: FDOT LRTP#: Pages 84-90		
MNT	D	75,000	0	0	0	0	75,000
То	otal	75,000	0	0	0	0	75,000
	Prior Years Cost	225,000	Future Years Cost		Total	Project Cost	300,000
	COUNTY CLEARING AND GRU ROUTINE MAINTENANCE	BBING PRIMARY - Pr	oj# 4276265		Length: .000 MI Lead Agency: FDOT LRTP#: Pages 84-90		
MNT	D	0	0	0	0	75,000	75,000
To	otal	0	0	0	0	75,000	75,000
	Prior Years Cost		Future Years Cost		Total	Project Cost	75,000
	COUNTY CLEARING AND GRU ROUTINE MAINTENANCE	BBING PRIMARY - Pr	oj# 4276264		Length: .000 MI Lead Agency: FDOT LRTP#: Pages 84-90		
MNT	D	0	75,000	75,000	75,000	0	225,000
Т	otal	0	75,000	75,000	75,000	0	225,000
	Prior Years Cost		Future Years Cost		Total	Project Cost	225,000
	COUNTY DESILTING PRIMARY ROUTINE MAINTENANCE	′ - Proj# 4041977			Length: .000 MI Lead Agency: FDO1 LRTP#: Pages 84-90		
MNT	D	0	0	200,000	200,000	200,000	600,000
To	otal	0	0	200,000	200,000	200,000	600,000
	Prior Years Cost		Future Years Cost		Total	Project Cost	600,000

Phase	Fund Source	2017	2018	2019	2020	2021	Total
	COUNTY DESILTING-PRIMA ROUTINE MAINTENANCE	RY ROADS - Proj# 404	1976		Length: .000 MI Lead Agency: FD0 LRTP#: Pages 84-		
MNT T o	D otal	400,000 400,000	400,000 400,000	0 0	0 0	0 0	800,000 800,000
	Prior Years Cost	199,999	Future Years Cost		To	tal Project Cost	999,999
	COUNTY DITCH CLEANING ROUTINE MAINTENANCE	- PRIMARY - Proj# 408	6547		Length: .000 MI Lead Agency: FD0 LRTP#: Pages 84-		
MNT	D	0	0	75,000	75,000	75,000	225,000
То	otal	0	0	75,000	75,000	75,000	225,000
	Prior Years Cost		Future Years Cost		To	tal Project Cost	225,000
	COUNTY DITCH CLEANING ROUTINE MAINTENANCE	- PRIMARY ROADS - P	roj# 4086546		Length: .000 MI Lead Agency: FD0 LRTP#: Pages 84-		
MNT	D	75,000	75,000	0	0	0	150,000
Т	otal	75,000	75,000	0	0	0	150,000
	Prior Years Cost	75,000	Future Years Cost		To	tal Project Cost	225,000
	COUNTY DRAINAGE VIDEO ROUTINE MAINTENANCE	& G.I.S. MAPPING - Pr	oj# 4297713		Length: .000 MI Lead Agency: FD0 LRTP#: Pages 84-		
MNT	D	250,000	0	0	0	0	250,000
То	otal	250,000	0	0	0	0	250,000
	Prior Years Cost	250,000	Future Years Cost		To	tal Project Cost	500,000
	COUNTY DRAINAGE VIDEO ROUTINE MAINTENANCE	INSPECTION - Proj# 4	297714		Length: .000 MI Lead Agency: FD0 LRTP#: Pages 84-		
MNT	D	0	0	250,000	0	250,000	500,000
То	otal	0	0	250,000	0	250,000	500,000
	Prior Years Cost		Future Years Cost		To	tal Project Cost	500,000

Phase	Fund Source	2017	2018	2019	2020	2021	Total
	COUNTY GUARDRAIL RE ROUTINE MAINTENANCE	PAIR PRIMARY ROADS - P	roj# 2339927		Length: .000 MI Lead Agency: FD LRTP#: Pages 84		
MNT _	D	130,000	130,000	130,000	0	0	390,000
T	otal	130,000	130,000	130,000	0	0	390,000
	Prior Years Cost		Future Years Cost		To	otal Project Cost	390,000
	COUNTY GUARDRAIL RE ROUTINE MAINTENANCE	PAIR PRIMARY ROADS - P	roj# 2339928		Length: .000 MI Lead Agency: FD LRTP#: Pages 84		
MNT	D	0	0	0	135,000	135,000	270,000
T	otal	0	0	0	135,000	135,000	270,000
	Prior Years Cost		Future Years Cost		To	otal Project Cost	270,000
	COUNTY HERBICIDE PRI ROUTINE MAINTENANCE				Length: .000 MI Lead Agency: FC LRTP#: Pages 84		
MNT	D	0	0	50,000	50,000	50,000	150,000
T	otal	0	0	50,000	50,000	50,000	150,000
	Prior Years Cost		Future Years Cost		To	otal Project Cost	150,000
	COUNTY HERBICIDE PRI ROUTINE MAINTENANCE				Length: .000 MI Lead Agency: FC LRTP#: Pages 84		
MNT	D	100,000	100,000	0	0	0	200,000
T	otal	100,000	100,000	0	0	0	200,000
	Prior Years Cost		Future Years Cost		To	otal Project Cost	200,000
Type of Work:	COUNTY INTERSTATE-BI ROUTINE MAINTENANCE 5=BETTERMENT/SOUND	-	@ MP .550NB PH 70 INCLUD	ES IN-HOUSE BRIDGE I	Length: .000 MI Lead Agency: FD LRTP#: Pages 84 NSPECTIONS		
MNT	D	10,000	10,000	10.000	10,000	0	40,000
	otal	10,000 10.000	10,000 10.000	10,000 10.000	10,000 10.000	0	40,000
		-,	-,	,	-,	-	
	Prior Years Cost	1,166,492	Future Years Cost		To	otal Project Cost	1,206,492

Phase	Fund Source	2017	2018	2019	2020	2021	Total
	COUNTY INTERSTATE-ROUTINE MAINTENANCE	OADWAY - Proj# 2342891			Length: .000 MI Lead Agency: FD LRTP#: Pages 84		
Description: 911	5=BETTERMENT/SOUND	WALL 9100=BETTERMENT	@ MP .550NB		Livii #. i ages o-	-30	
MNT To	D otal	20,000 20,000	20,000 20,000	20,000 20,000	20,000 20,000	0 0	80,000 80,000
	Prior Years Cost	15,346,110	Future Years Cost		To	tal Project Cost	15,426,110
Type of Work:	COUNTY ITS FACILITY O TS FREEWAY MANAGEN M JPA TO OPERATE FA		- Proj# 4162583		Length: .000 MI Lead Agency: FD LRTP#: Pages 84		
OPS To	DDR otal	0 0	0 0	0 0	50,000 50,000	50,000 50,000	100,000 100,000
	Prior Years Cost		Future Years Cost		To	tal Project Cost	100,000
	COUNTY ITS FACILITY O TS FREEWAY MANAGEN	PERATE & MAINTAIN JPA MENT	- Proj# 4162582		Length: .000 MI Lead Agency: FD LRTP#: Pages 84		
Description: O 8	M JPA TO OPERATE FA	CILITY					
OPS To	DDR otal	50,000 50,000	50,000 50,000	50,000 50,000	0 0	0 0	150,000 150,000
	Prior Years Cost	100,000	Future Years Cost		To	tal Project Cost	250,000
Type of Work:	ROUTINE MAINTENANCE		NTENANCE - Proj# 4051211 & OPERATIONS SEQ#01-XX	=JPA'S WITH EACH LO	Length: .000 MI Lead Agency: RO LRTP#: Pages 84 CAL GOVERNMENT **SEE WP		CREEN**
MNT T e	D otal	2,641,238 2,641,238	2,720,486 2,720,486	2,802,110 2,802,110	2,886,113 2,886,113	2,972,695 2,972,695	14,022,642 14,022,642
	Prior Years Cost	20,809,245	Future Years Cost		To	tal Project Cost	34,831,887

Phase	Fund Source	2017	2018	2019	2020	2021	Total
	COUNTY MAINTENANCI TS FREEWAY MANAGE				Length: .000 MI Lead Agency: FI LRTP#: Pages 8		
MNT	D	1,500,000	1,500,000	0	0	0	3,000,000
То	otal	1,500,000	1,500,000	0	0	0	3,000,000
	Prior Years Cos	4,000,000	Future Years Cost		Т	otal Project Cost	7,000,000
	COUNTY MAINTENANCI ROUTINE MAINTENANC	E OF TRAFFIC - PRIMARY R E	OADS - Proj# 4063506		Length: .000 MI Lead Agency: FI LRTP#: Pages 8		
MNT	D	25,000	25,000	25,000	0	0	75,000
Т	otal	25,000	25,000	25,000	0	0	75,000
	Prior Years Cos	st .	Future Years Cost		T	otal Project Cost	75,000
	COUNTY NORTH MOWII ROUTINE MAINTENANC	NG - PRIMARY - Proj# 4329 E	194		Length: .000 MI Lead Agency: FI LRTP#: Pages 8		
MNT	D	0	0	0	0	140,000	140,000
Т	otal	0	0	0	0	140,000	140,000
	Prior Years Cos	st .	Future Years Cost		Т	otal Project Cost	140,000
	COUNTY NORTH MOWII ROUTINE MAINTENANC	NG - PRIMARY - Proj# 4329 E	192		Length: .000 MI Lead Agency: FI LRTP#: Pages 8		
MNT	D	140,000	0	0	0	0	140,000
То	otal	140,000	0	0	0	0	140,000
	Prior Years Cos	st 305,000	Future Years Cost		Т	otal Project Cost	445,000
	COUNTY NORTH MOWIF	NG - PRIMARY - Proj# 4329 E	193		Length: .000 MI Lead Agency: FI LRTP#: Pages 8		
MNT	D	0	140,000	140,000	140,000	0	420,000
To	otal	0	140,000	140,000	140,000	0	420,000
	Prior Years Cos	st .	Future Years Cost		Т	otal Project Cost	420,000

Phase	Fund Source	2017	2018	2019	2020	2021	Total
	COUNTY PAVEMENT MARKER ROUTINE MAINTENANCE	RS PRIMARY - Proj#	4130824		Length: .000 MI Lead Agency: FDO LRTP#: Pages 84-9		
Description: RE	TRO-REFLECTIVE PAVEMENT	MARKERS (RPM'S)			•		
MNT T	D 'otal	75,000 75,000	0 0	0 0	0 0	0 0	75,000 75,000
	Prior Years Cost	149,997	Future Years Cost		Tota	l Project Cost	224,997
	COUNTY PAVEMENT MARKIN SIGNING/PAVEMENT MARKIN		oj# 4292503		Length: .000 MI Lead Agency: FDO LRTP#: Pages 84-9		
CST	DIH	0	0	0	36,000	0	36,000
CST	DDR	0	0	0	475,535	0	475,535
Т	otal	0	0	0	511,535	0	511,535
	Prior Years Cost		Future Years Cost		Tota	l Project Cost	511,535
	COUNTY PAVEMENT MARKIN SIGNING/PAVEMENT MARKIN		oj# 4292502		Length: .000 MI Lead Agency: FDO LRTP#: Pages 84-9		
CST	DIH	0	36,352	0	0	0	36,352
CST	DDR	0	478,991	0	0	0	478,991
т	otal	0	515,343	0	0	0	515,343
	Prior Years Cost		Future Years Cost		Tota	l Project Cost	515,343
Type of Work:	COUNTY PAVEMENT MARKIN ROUTINE MAINTENANCE	GS PRIMARY - Proj#	2339849		Length: .000 MI Lead Agency: FDO LRTP#: Pages 84-9		
Description: PM	IS + PAVEMENT MARKINGS						
MNT	D	0	0	0	0	400,000	400,000
т	otal	0	0	0	0	400,000	400,000
	Prior Years Cost		Future Years Cost		Tota	l Project Cost	400,000

Phase	Fund Source	2017	2018	2019	2020	2021	Total
	COUNTY PAVEMENT MAR ROUTINE MAINTENANCE	KINGS PRIMARY - Proj#	2339848		Length: .000 MI Lead Agency: FDOT LRTP#: Pages 84-90	*Non-SIS*	
Description: PM	S + PAVEMENT MARKINGS	3			v		
MNT	D	0	0	400,000	400,000	0	800,000
т	otal	0	0	400,000	400,000	0	800,000
	Prior Years Cost		Future Years Cost		Total F	Project Cost	800,000
Type of Work:	COUNTY PAVEMENT MAR ROUTINE MAINTENANCE		2339847		Length: .000 MI Lead Agency: FDOT LRTP#: Pages 84-90	*Non-SIS*	
Description: PM	S + PAVEMENT MARKINGS	3					
MNT T	D otal	400,000 400,000	400,000 400,000	0 0	0 0	0 0	800,000 800,000
	Prior Years Cost		Future Years Cost		Total F	Project Cost	800,000
	COUNTY PRESSURE CLEAR ROUTINE MAINTENANCE	ANING AND COATING - F	Proj# 4362203		Length: .000 MI Lead Agency: FDOT LRTP#: Pages 84-90	*Non-SIS*	
MNT	D	0	0	0	0	100,000	100,000
т	otal	0	0	0	0	100,000	100,000
	Prior Years Cost		Future Years Cost		Total F	Project Cost	100,000
	COUNTY PRESSURE CLEAR ROUTINE MAINTENANCE	ANING AND COATING - F	Proj# 4362202		Length: .000 MI Lead Agency: FDOT LRTP#: Pages 84-90	*Non-SIS*	
MNT	D	0	100,000	100,000	100,000	0	300,000
Т	otal	0	100,000	100,000	100,000	0	300,000
	Prior Years Cost	100,000	Future Years Cost		Total F	Project Cost	400,000

Phase	Fund Source	2017	2018	2019	2020	2021	Total
	COUNTY PRESSURE CLEANII ROUTINE MAINTENANCE	NG AND COATING - F	roj# 4362201		Length: .000 MI Lead Agency: FDOT LRTP#: Pages 84-90	*Non-SIS*	
MNT	D	100,000	0	0	0	0	100,000
T	otal	100,000	0	0	0	0	100,000
	Prior Years Cost	100,000	Future Years Cost		Total F	Project Cost	200,000
	COUNTY PRIMARY MOT - Pr ROUTINE MAINTENANCE	oj# 4063507			Length: .000 MI Lead Agency: FDOT LRTP#: Pages 84-90	*Non-SIS*	
MNT	D	0	0	0	25,000	25,000	50,000
T-	otal	0	0	0	25,000	25,000	50,000
	Prior Years Cost		Future Years Cost		Total F	Project Cost	50,000
	COUNTY PUSH BUTTON CON MISCELLANEOUS CONSTRUC		(ROADWAY) - Proj# 4363401		Length: .000 MI Lead Agency: FDOT LRTP#: Pages 84-90	*Non-SIS*	
CST	DIH	0	0	0	88,095	0	88,095
CST	DDR	0	0	0	978,836	0	978,836
T	otal	0	0	0	1,066,931	0	1,066,931
	Prior Years Cost		Future Years Cost		Total F	Project Cost	1,066,931
	COUNTY PUSH BUTTON CON MISCELLANEOUS CONSTRUC		(ROADWAY) - Proj# 2298339		Length: .000 MI Lead Agency: FDOT LRTP#: Pages 84-90	*Non-SIS*	
CST	DIH	0	48,084	0	0	0	48,084
CST	DDR	0	1,082,753	0	0	0	1,082,753
T	otal	0	1,130,837	0	0	0	1,130,837
	Prior Years Cost		Future Years Cost		Total F	Project Cost	1,130,837

Phase	Fund Source	2017	2018	2019	2020	2021	Total
	COUNTY PUSH-BUTTON TRAFFIC CONTROL DEV	I CONTRACT FOR SIGNALIZ /ICES/SYSTEM	ATION - Proj# 4259605		Length: .000 Mi Lead Agency: F LRTP#: Pages 8	DOT	
Description: TR	AFFIC OPS PUSH-BUTTO	ON CONTRACT			•		
CST	DIH	0	0	47,880	0	0	47,880
CST T	DDR otal	0 0	0 0	1,080,434 1.128.314	0 0	0 0	1,080,434 1,128,314
				1,120,314		-	, ,
	Prior Years Cos	t	Future Years Cost			Total Project Cost	1,128,314
Type of Work:	TRAFFIC CONTROL DE		'ATION - Proj# 4259606		Length: .000 MI Lead Agency: F LRTP#: Pages 8	DOT	
Description: TR	AFFIC OPS PUSH-BUTTO	ON CONTRACT					
CST	DIH	0	0	0	0	50,358	50,358
CST	DDR otal	0	0	0 0	0 0	1,136,223 1,186,581	1,136,223
				U			1,186,581
	Prior Years Cos	t	Future Years Cost			Total Project Cost	1,186,581
Type of Work:	TRAFFIC CONTROL DE		ATION - Proj# 4259604		Length: .000 Ml Lead Agency: F LRTP#: Pages 8	DOT	
Description: TR	AFFIC OPS PUSH-BUTTO	ON CONTRACT					
CST	DS	1,144,775	0	0	0	0	1,144,775
CST	DIH	48,258	0	0	0	0	48,258
т	otal	1,193,033	0	0	0	0	1,193,033
	Prior Years Cos	t	Future Years Cost			Total Project Cost	1,193,033
	COUNTY ROAD RANGE SERVICE PATROL/FHP	R SERVICE PATROL - Proj#	‡ 2319244		Length: .000 M Lead Agency: F LRTP#: Pages 8	DOT	
Description: FR	EEWAY SERVICE PATRO	OL ON INTERSTATE/ 24/7 SE	RVICE				
MNT	DDR	1,656,000	1,656,000	1,656,000	1,656,000	1,026,000	7,650,000
Т	otal	1,656,000	1,656,000	1,656,000	1,656,000	1,026,000	7,650,000
	Prior Years Cos	t	Future Years Cost			Total Project Cost	7,650,000

Phase	Fund Source	2017	2018	2019	2020	2021	Total
	COUNTY ROAD RANGER SEI SERVICE PATROL/FHP	RVICE PATROL - Proj	# 2319245		Length: .000 MI Lead Agency: FDO1 LRTP#: Pages 84-90		
MNT T	DDR otal	0 0	0 0	0 0	0 0	850,000 850,000	850,000 850,000
	Prior Years Cost		Future Years Cost	5,950,000	Total	Project Cost	6,800,000
Type of Work:	TRAFFIC SIGNALS		ON STATE HWY SYSTEM - Pro	•	Length: .000 MI Lead Agency: PALM LRTP#: Pages 84-90		
OPS	DITS	1,253,418	1,284,754	1,316,872	1,349,794	0	5,204,838
OPS T	DDR otal	1,032,224 2,285,642	1,069,458 2,354,212	1,107,966 2,424,838	1,147,789 2,497,583	0 0	4,357,437 9,562,275
	Prior Years Cost		Future Years Cost		Total	Project Cost	9,562,275
Type of Work:	TRAFFIC SIGNALS		ON STATE HWY SYSTEM - Pro		Length: .000 MI Lead Agency: PALM LRTP#: Pages 84-90		
OPS	DITS	0	0	0	0	1.383.539	1,383,539
	otal	0	0	0	0	1,383,539	1,383,539
	Prior Years Cost		Future Years Cost		Total	Project Cost	1,383,539
	COUNTY SOUTH MOWING PEROUTINE MAINTENANCE	RIMARY - Proj# 40458	45		Length: .000 MI Lead Agency: FDO1 LRTP#: Pages 84-90		
MNT	D	280,000	0 0	0 0	0 0	0	280,000
	otal	280,000		U		0	280,000
	Prior Years Cost	560,000	Future Years Cost		Total	Project Cost	840,000

Phase	Fund Source	2017	2018	2019	2020	2021	Total
	COUNTY SOUTH MOWING ROUTINE MAINTENANCE	PRIMARY - Proj# 404584	7		Length: .000 MI Lead Agency: FDO LRTP#: Pages 84-9		
MNT T e	D otal	0 0	0 0	0 0	0 0	280,000 280,000	280,000 280,000
	Prior Years Cost		Future Years Cost		Tota	l Project Cost	280,000
	COUNTY SOUTH MOWING ROUTINE MAINTENANCE	PRIMARY - Proj# 404584	6		Length: .000 MI Lead Agency: FDO LRTP#: Pages 84-9		
MNT	D	0	280,000	280,000	280,000	0	840,000
T	otal	0	280,000	280,000	280,000	0	840,000
	Prior Years Cost		Future Years Cost		Tota	l Project Cost	840,000
	COUNTY SPOT ASPHALT ROUTINE MAINTENANCE	REPAIRS PRIMARY - Proj	# 4275203		Length: .000 MI Lead Agency: FDO LRTP#: Pages 84-9		
MNT	D	0	210,000	210,000	210,000	0	630,000
T	otal	0	210,000	210,000	210,000	0	630,000
	Prior Years Cost		Future Years Cost		Tota	l Project Cost	630,000
	COUNTY SPOT ASPHALT ROUTINE MAINTENANCE	REPAIRS PRIMARY - Proj	# 4275204		Length: .000 MI Lead Agency: FDO LRTP#: Pages 84-9		
MNT	D	0	0	0	0	250,000	250,000
Т	otal	0	0	0	0	250,000	250,000
	Prior Years Cost		Future Years Cost		Tota	l Project Cost	250,000
	COUNTY SPOT ASPHALT ROUTINE MAINTENANCE	REPAIRS PRIMARY - Proj	# 4275202		Length: .000 MI Lead Agency: FDO LRTP#: Pages 84-9		
MNT	D	210,000	0	0	0	0	210,000
T	otal	210,000	0	0	0	0	210,000
	Prior Years Cost	520,000	Future Years Cost		Tota	l Project Cost	730,000

Phase	Fund Source	2017	2018	2019	2020	2021	Total
Type of Work:	COUNTY STATE HIGHWAY ROUTINE MAINTENANCE		•		Length: .000 MI Lead Agency: FDC LRTP#: Pages 84-9	90	
Description: 911 BRIDGE INSPE	17/9118= BETTERMENT JO ECTIONS	BS /9119=BETTERMENT (ON SR-A1A 9120=BETTERMEN	IT JOB ON SR-5 /9121=	BETTERMENT US1-DRAINAGE	PH 70 INCLUDES IN-H	OUSE
MNT To	D otal	500,000 500,000	500,000 500,000	500,000 500,000	500,000 500,000	0 0	2,000,000 2,000,000
	Prior Years Cost	9,268,994	Future Years Cost		Tota	al Project Cost	11,268,994
Type of Work:	COUNTY STATE HIGHWAY ROUTINE MAINTENANCE		•		Length: 79.761 MI Lead Agency: FDC LRTP#: Pages 84-9	90	
Description: 911 ON SR-807 SEG	17/9118= BETTERMENT JO Q 23=BETTERMENT SR882	BS /9119=BETTERMENT (NEW SIDEWALK SEQ 25	ON SR-A1A 9120=BETTERMEN -SR-802 WORTH PLAZA FDOT	IT JOB ON SR-5 /9121= ROW BETTERMENT #	=BETTERMENT US1-DRAINAGE #9930033 SEQ 26=SR-A1A;IN DE	SEQ 06, PRG #00=BET LRAY BCH - BETTERM	TERMENT ENT
MNT T	D otal	1,900,000 1,900,000	1,900,000 1,900,000	1,900,000 1,900,000	1,900,000 1,900,000	0 0	7,600,000 7,600,000
	Prior Years Cost	30,339,083	Future Years Cost		Tota	al Project Cost	37,939,083
	COUNTY STATE HWY SYS ROUTINE MAINTENANCE	TEM SIGNAGE - Proj# 4	339383		Length: .000 MI Lead Agency: FDC LRTP#: Pages 84-9		
MNT T	D otal	0 0	0 0	0 0	120,000 120,000	120,000 120,000	240,000 240,000
	Prior Years Cost		Future Years Cost		Tota	al Project Cost	240,000
	COUNTY STATE HWY SYS ROUTINE MAINTENANCE	TEM SIGNAGE - Proj# 4	339382		Length: .000 MI Lead Agency: FDC LRTP#: Pages 84-9		
MNT T	D otal	120,000 120,000	120,000 120,000	120,000 120,000	0	0	360,000 360,000
	Prior Years Cost	120,000	Future Years Cost	120,000		al Project Cost	360,000
	Thor rears cost		Tutale Teals Cost		700	21.1.10,001.0001	300,000

Phase	Fund Source	2017	2018	2019	2020	2021	Total
	COUNTY SWEEPING - P ROUTINE MAINTENANC	RIMARY - Proj# 4064217 E			Length: .000 MI Lead Agency: FC LRTP#: Pages 84		
MNT	D	0	0	0	300,000	300,000	600,000
T	otal	0	0	0	300,000	300,000	600,000
	Prior Years Cos	t	Future Years Cost		To	otal Project Cost	600,000
	COUNTY SWEEPING - P ROUTINE MAINTENANC	RIMARY - Proj# 4064216 E			Length: .000 MI Lead Agency: FC LRTP#: Pages 84		
MNT	D	250,000	250,000	250,000	0	0	750,000
T	otal	250,000	250,000	250,000	0	0	750,000
	Prior Years Cos	t	Future Years Cost		To	otal Project Cost	750,000
	COUNTY UNPAVED SHO ROUTINE MAINTENANC	DULDERS PRIMARY - Proj# 42 E	277793		Length: .000 MI Lead Agency: FC LRTP#: Pages 84		
MNT	D	140,000	140,000	140,000	0	0	420,000
T	otal	140,000	140,000	140,000	0	0	420,000
	Prior Years Cos	t	Future Years Cost		To	otal Project Cost	420,000
	COUNTY UNPAVED SHO ROUTINE MAINTENANC	DULDERS PRIMARY - Proj# 42 E	277794		Length: .000 MI Lead Agency: FC LRTP#: Pages 84		
MNT	D	0	0	0	140,000	140,000	280,000
T	otal	0	0	0	140,000	140,000	280,000
	Prior Years Cos	t	Future Years Cost		To	otal Project Cost	280,000
	COUNTY YOUTH PROGE ROUTINE MAINTENANC	-			Length: .000 MI Lead Agency: FC LRTP#: Pages 84		
MNT	D	300,000	300,000	300,000	0	0	900,000
T	otal	300,000	300,000	300,000	0	0	900,000
	Prior Years Cos	t	Future Years Cost		To	otal Project Cost	900,000

Phase	Fund Source	2017	2018	2019	2020	2021	Total
	COUNTY YOUTH PROGRAN ROUTINE MAINTENANCE	1 - Proj# 4274034			Length: .000 MI Lead Agency: FDO1 LRTP#: Pages 84-90		
MNT T	D otal	0 0	0 0	0 0	300,000 300,000	300,000 300,000	600,000 600,000
	Prior Years Cost		Future Years Cost		Total	Project Cost	600,000
	D/W INSPECTION SUPPORT INSPECT CONSTRUCTION I	-			Length: .000 MI Lead Agency: FDOT LRTP#: Pages 84-90		
CST	DIH	0	0	2,000	0	0	2,000
CST	DDR	0	0	200,000	200,000	200,000	600,000
Т.	otal	0	0	202,000	200,000	200,000	602,000
	Prior Years Cost		Future Years Cost		Total	Project Cost	602,000
	NPDES CORRECTIVE ACTION ROUTINE MAINTENANCE	DNS - Proj# 4283344			Length: .000 MI Lead Agency: FDOT LRTP#: Pages 84-90		
Description: ST	ORM WATER FACILITIES EX	FILTRATION			·		
MNT	D	0	200.000	200,000	200,000	0	600,000
т	otal	0	200,000	200,000	200,000	0	600,000
	Prior Years Cost		Future Years Cost		Total	Project Cost	600,000
Type of Work:	NPDES CORRECTIVE ACTION ROUTINE MAINTENANCE	·			Length: .000 MI Lead Agency: FDOT LRTP#: Pages 84-90		
Description: ST	ORM WATER FACILITIES EX	FILTRATION					
MNT	D	200,000	0	0	0	0	200,000
Т.	otal	200,000	0	0	0	0	200,000
	Prior Years Cost	500,000	Future Years Cost		Total	Project Cost	700,000

Phase	Fund Source	2017	2018	2019	2020	2021	Total
	OPERATIONS CONTINUING CINSPECT CONSTRUCTION PR		4327901		Length: .000 MI Lead Agency: FDOT LRTP#: Pages 84-90	*Non-SIS*	
CST	DS	200,000	0	0	0	0	200,000
CST	DDR	0	200,000	0	0	0	200,000
Т	otal	200,000	200,000	0	0	0	400,000
	Prior Years Cost	505,000	Future Years Cost		Total P	roject Cost	905,000
Type of Work:	OPERATIONS CONTINUING C INSPECT CONSTRUCTION PR	OJS.	4337311		Length: .000 MI Lead Agency: FDOT LRTP#: Pages 84-90	*Non-SIS*	
Description: 5YI	R/\$5M CONTRACT, TASK WOF	RK ORDER DRIVEN					
CST	DS	200,000	0	0	0	0	200.000
CST	DDR	0	200,000	200,000	200,000	0	600,000
Т.	otal	200,000	200,000	200,000	200,000	0	800,000
	Prior Years Cost	215,000	Future Years Cost		Total P	roject Cost	1,015,000
	OPERATIONS GENERAL CEIS INSPECT CONSTRUCTION PR		1992		Length: .000 MI Lead Agency: FDOT LRTP#: Pages 84-90	*Non-SIS*	
CST	DIH	0	0	5,000	0	0	5,000
CST	DDR	0	0	200,000	200,000	200,000	600,000
Т	otal	0	0	205,000	200,000	200,000	605,000
	Prior Years Cost		Future Years Cost		Total P	roject Cost	605,000
	OPERATIONS GENERAL CEIS INSPECT CONSTRUCTION PR	-	5549		Length: .000 MI Lead Agency: FDOT LRTP#: Pages 84-90	*Non-SIS*	
Description: PB	OPS CENTER CEI CONTRACT	Г			-		
CST	DS	200,000	0	0	0	0	200,000
T	otal	200,000	0	0	0	0	200,000
	Prior Years Cost	655,000	Future Years Cost		Total P	roject Cost	855,000

Phase	Fund Source	2017	2018	2019	2020	2021	Total
	OPERATIONS GENERAL CE INSPECT CONSTRUCTION F		11991		Length: .000 MI Lead Agency: FDO LRTP#: Pages 84-9		
CST	DS	100,000	0	0	0	0	100,000
CST	DDR	100,000	200,000	0	0	0	300,000
T	otal	200,000	200,000	0	0	0	400,000
	Prior Years Cost	205,000	Future Years Cost		Tota	l Project Cost	605,000
	RK RD. BASCULE BRIDGE BRIDGE REHABILITATION	OVER INTRACOASTAL	WATERWAY - Proj# 2013607		Length: .000 MI Lead Agency: PAL	*Non-SIS* M BEACH COUNTY	
Description: REI	HAB/PAINTING						
CST To	GT otal	2,500,000 2,500,000	0 0	0 0	0 0	0 0	2,500,000 2,500,000
	Prior Years Cost		Future Years Cost		Tota	l Project Cost	2,500,000
	RK RD. OVER LWDD E-4 CA BRIDGE REPLACEMENT	ANAL (EL RIO CANAL)	- Proj# 2013531		Length: .000 MI Lead Agency: PALI	*Non-SIS* M BEACH COUNTY	
CST	IF	2,900,000	0	0	0	0	2,900,000
	otal	2,900,000	Ö	0	0	0	2,900,000
	Prior Years Cost		Future Years Cost		Tota	l Project Cost	2,900,000
	DSCAPE MAINTENANCE AG ROUTINE MAINTENANCE	REEMENT ON 4 STATE	HIGHWAYS - Proj# 4162161		Length: .000 MI Lead Agency: FDO LRTP#: Pages 84-9		
Description: REI	IMBURSABLE MOA AGREEN OT	MENT WITH PALM BEAC	H COUNTY FOR THE MAINTEN	ANCE ON SR-802, SR-7	704, SR-7 & SR-882 PERPETUAL		SUED
MNT	D	151,093	151,093	151,093	151,093	151,093	755,465
T	otal	151,093	151,093	151,093	151,093	151,093	755,465
	Prior Years Cost	1,833,258	Future Years Cost		Tota	l Project Cost	2,588,723

Phase	Fund Source	2017	2018	2019	2020	2021	Total
Type of Work:	ROAD RECONSTRUCTION -	2 LANE	IKE/C-18 CANAL - Proj# 22939		Length: 1.980 MI Lead Agency: FDOT LRTP#: Pages 84-90	*Non-SIS*	
Description: RA	AISE THE ROADWAY PROFILE O FY 2015 PER CENTRAL OFF	E 4 FT; REPLACE EXIST FICE.	ING CULVERT AT MP 0.725; PH	IASE 32-02: SURVEY/SI	UE CONVERTED TO CC 9 ON 9/2	24/13 AND CONSTRU	ICTION
INC	DDR	153,000	0	0	0	0	153,000
INC	DS	97,000	0	0	0	0	97,000
	Total	250,000	0	0	0	0	250,000
	Prior Years Cost	11,987,669	Future Years Cost		Total	Project Cost	12,237,669
	VE - Proj# RB201703 : STORMWATER AND DRAINA	AGE			Lead Agency: RIVIE	*Non-SIS* RA BEACH	
CST	LF	787.500	0	0	0	0	787,500
	Total	787,500	0	0	0	0	787,500
	Prior Years Cost		Future Years Cost		Total	Project Cost	787,500
	VER LWDD E-3 CANAL FROM BRIDGE REPLACEMENT	FOREST HILL ELEM T	O E. MAJOR DR Proj# 20135	23	Length: 0.2 MI Lead Agency: PALM	*Non-SIS* BEACH COUNTY	
Description: 0.2	2 MI, 3 L (BRIDGE REPLACEM	ENT)					
CST	GT	2.300.000	0	0	0	0	2,300,000
	Total	2,300,000	0	0	0	Ŏ	2,300,000
	Prior Years Cost		Future Years Cost		Total	Project Cost	2,300,000
	TPK MAINLINE IN PALM BEA : RESURFACING	CH COUNTY FROM MP	106.1 TO 111.7 - Proj# 436521	1	Length: 5.600 MI Lead Agency: FDOT LRTP#: Pages 84-90	*SIS*	
PE	PKYR	646,733	0	0	0	0	646,733
CST	PKYR	0	7,749,188	0	0	0	7,749,188
	Total	646,733	7,749,188	0	0	0	8,395,921
	Prior Years Cost	48,578	Future Years Cost		Total	Project Cost	8,444,499

Phase	Fund Source	2017	2018	2019	2020	2021	Total
	G OF PGA BLVD EXIT RAMPS RESURFACING	(NB AND SB) (MP 109) - Proj# 4293344		Length: .915 MI Lead Agency: FDOT LRTP#: Pages 84-90		
CST	PKYR	0	0	0	0	41,155	41,155
т	otal	0	0	0	0	41,155	41,155
	Prior Years Cost	776,446	Future Years Cost		Total	Project Cost	817,601
ROADSIDE IMI Type of Work:	PROVEMENTS FOR TURNPIKE GUARDRAIL	E MAINLINE MP 106.1-	-111.7 - Proj# 4365213		Length: 5.600 MI Lead Agency: FDO1 LRTP#: Pages 84-90		
PDE	PKYI	125,000	0	0	0	0	125,000
CST	PKYI	0	1,560,456	0	0	0	1,560,456
Т	otal	125,000	1,560,456	0	0	0	1,685,456
	Prior Years Cost	7,089	Future Years Cost		Total	Project Cost	1,692,545
ROADSIDE IMI Type of Work:		H CNTY, MP 81.4-83.8	322 & 86.5-90.183 - Proj# 43799	913	Length: 8.783 MI Lead Agency: FDO1 LRTP#: Pages 84-90		
PDE	PKYI	221,500	0	0	0	0	221,500
CST	PKYI	0	0	2,570,607	0	0	2,570,607
Т	otal	221,500	0	2,570,607	0	0	2,792,107
	Prior Years Cost		Future Years Cost		Total	Project Cost	2,792,107
Type of Work:	BR/SR-704 OVER THE ICWW, BRIDGE - PAINTING	•			Length: .211 MI Lead Agency: FDOT LRTP#: Pages 84-90		
Description: ST	RUCTURAL STEEL COATING F	REMOVAL AND REPLA	ACEMENT BRIDGE #930506, #9	30507			
INC	BRRP	0	25,000	0	0	0	25,000
CST	DIH	0	51,426	0	0	0	51,426
CST	BRRP	0	1,218,428	0	0	0	1,218,428
Т	otal	0	1,294,854	0	0	0	1,294,854
	Prior Years Cost	90,000	Future Years Cost		Total	Project Cost	1,384,854

Phase	Fund Source	2017	2018	2019	2020	2021	Total
	TST AND SOUTH H ST - ProRESURFACING	oj# LW201512			Lead Agency:	*Non-SIS* LAKE WORTH	
CST To	LF otal	0 0	0 0	0 0	1,528,000 1,528,000	0 0	1,528,000 1,528,000
	Prior Years Cost		Future Years Cost			Total Project Cost	1,528,000
	ECTION AT JUPITER TOLL F DRAINAGE IMPROVEMENTS		P 116) - Proj# 4393081		Length: .600 M Lead Agency: LRTP#: Pages	FDOT	
PE _	PKYI	1,500	0	0	0	0	1,500
Te	otal	1,500	0	0	0	0	1,500
	Prior Years Cost	22,661	Future Years Cost			Total Project Cost	24,161
	: - Proj# RB201701 STORMWATER AND DRAIN	AGE			Lead Agency:	*Non-SIS* RIVIERA BEACH	
CST T (LF otal	1,172,550 1,172,550	0 0	0 0	0 0	0 0	1,172,550 1,172,550
	Prior Years Cost		Future Years Cost			Total Project Cost	1,172,550
	3RD TO 6TH AND 3RD,4TH, RESURFACING	5TH AVE S - C TO F - F	Proj# LW201508		Lead Agency:	*Non-SIS* LAKE WORTH	
CST T (LF otal	0 0	0 0	0 0	2,370,000 2,370,000	0 0	2,370,000 2,370,000
	Prior Years Cost		Future Years Cost			Total Project Cost	2,370,000
	F - LAKE TO 3RD AVE S - P RESURFACING	roj# LW201507			Lead Agency:	*Non-SIS* LAKE WORTH	
CST	LF	0	0	1,870,000	0	0	1,870,000
T	otal	0	0	1,870,000	0	0	1,870,000
	Prior Years Cost		Future Years Cost			Total Project Cost	1,870,000

Phase	Fund Source	2017	2018	2019	2020	2021	Total
Type of Work: I	R BLVD/SR-800 OVER IC BRIDGE REHABILITATIO	N			Length: .092 MI Lead Agency: FDOT LRTP#: Pages 84-90	0	
Description: BRI	DGE #930154, #930226 R	EPLACE SPAN LOCKS, SPA	LL REPAIR, OVERCOAT STR	UCTURAL STEEL, AND	APPLY CLASS 5 FINISH TO CO	NCRETE SURFACES.	
CST CST To	DIH BRRP otal	0 0 0	26,325 3,158,893 3,185,218	0 0 0	0 0 0	0 0 0	26,325 3,158,893 3,185,218
	Prior Years Cost	148,061	Future Years Cost		Total	l Project Cost	3,333,279
Type of Work: I	ROUTINE MAINTENANCE		.ADE AREA - Proj# 4150036		Length: .000 MI Lead Agency: FDOT LRTP#: Pages 84-90		
MNT To	D otal	0 0	2,000,000 2,000,000	2,000,000 2,000,000	2,000,000 2,000,000	2,000,000 2,000,000	8,000,000 8,000,000
	Prior Years Cost		Future Years Cost		Total	l Project Cost	8,000,000
	SSET MANAGEMENT CO ROUTINE MAINTENANCE		_ADE AREA - Proj# 4150035		Length: .000 MI Lead Agency: FDO1 LRTP#: Pages 84-90		
Description: ASS	SET MANAGEMENT CON	TRACT, US-27 & BELLE GLA	DE AREA				
MNT To	D otal	1,859,778 1,859,778	0 0	0 0	0 0	0 0	1,859,778 1,859,778
	Prior Years Cost	10,522,174	Future Years Cost		Total	l Project Cost	12,381,952
Type of Work: I	ROUTINE MAINTENANCE		ANCE - Proj# 4085991 INTENANCE FOR SR-804 FRO	OM THE TURNPIKE TO	Length: .000 MI Lead Agency: PALM LRTP#: Pages 84-90 THE CITY LIMIT		
MNT To	D otal	7,500 7,500	7,500 7,500	7,500 7,500	7,500 7,500	7,500 7,500	37,500 37,500
	Prior Years Cost	108,728	Future Years Cost		Total	l Project Cost	146,228

Phase	Fund Source	2017	2018	2019	2020	2021	Total
	AN BLVD/ HAVEN ASHE BRID BRIDGE - PAINTING	GE #930060 - Proj# 43	338961		Length: .102 MI Lead Agency: F LRTP#: Pages 8		
Description: ST	RUCTURAL STEEL COATING	REMOVAL AND REPLA	CEMENT		3.4.4		
PE PE CST	DIH BRRP DIH	20,000 120,000 0	0	0 0 0	0 0 5.550	0	20,000 120,000 5,550
CST	BRRP otal	0 1 40,000	0 0	0 0	1,093,709 1, 099,259	0 0	1,093,709 1,239,259
	Prior Years Cost		Future Years Cost		7	Fotal Project Cost	1,239,259
	HERON BRDG 930269 OVER BRIDGE REHABILITATION	ICWW REPLACE FEND	DER SYSTEM - Proj# 4338881		Length: .374 MI Lead Agency: F LRTP#: Pages 8		
PE	DIH	5,000	0	0	0	0	5,000
PE	BRRP	130,000	0	0	0	0	130,000
CST CST	DIH BRRP	0	0	62,690	0 0	0	62,690
	otal	135,000	0	1,552,866 1,615,556	0	0 0	1,552,866 1,750,556
	Prior Years Cost		Future Years Cost		7	Total Project Cost	1,750,556
	PITAL ASSETS - Proj# 41390 TOLL COLLECTION	81			Length: .000 MI Lead Agency: F LRTP#: Pages 8		
CAP T	PKYI otal	1,200,000 1,200,000	1,200,000 1,200,000	1,200,000 1,200,000	1,200,000 1,200,000	1,200,000 1,200,000	6,000,000 6,000,000
	Prior Years Cost	8,364,444	Future Years Cost	6,000,000	7	Fotal Project Cost	20,364,444
	: - Proj# RB201712 STORMWATER AND DRAINA	GE			Lead Agency: R	*Non-SIS* IVIERA BEACH	
CST	LF	402,500	0	0	0	0	402,500
	otal	402,500	0	0	0	0	402,500
	Prior Years Cost		Future Years Cost		7	Total Project Cost	402,500

Phase	Fund Source	2017	2018	2019	2020	2021	Total
	TIC FOR GLADES RD INTI SIGNING/PAVEMENT MAR	ERSECTION IMPROVEMEN RKINGS	ITS - Proj# 4356155		Length: .000 MI Lead Agency: FDO LRTP#: Pages 84-9		
CST	PKYI	5,576	31,037	0	0	0	36,613
	otal	5,576	31,037	0	0	0	36,613
	Prior Years Cost		Future Years Cost		Tota	al Project Cost	36,613
	TIC FOR GLADES RD NB SIGNING/PAVEMENT MAR		TS (MP 75) - Proj# 4356152		Length: .100 MI Lead Agency: FDO LRTP#: Pages 84-9		
CST	PKYI	5,576	31,037	0	0	0	36,613
То	otal	5,576	31,037	0	0	0	36,613
	Prior Years Cost		Future Years Cost		Tota	l Project Cost	36,613
	TIC FOR LAKE WORTH RO SIGNING/PAVEMENT MAR		N IMPROVEMENTS - Proj# 433	36892	Length: .827 MI Lead Agency: FDO LRTP#: Pages 84-9		
CST	PKYI	11,045	0	0	0	0	11,045
То	otal	11,045	0	0	0	0	11,045
	Prior Years Cost		Future Years Cost		Tota	al Project Cost	11,045
	TIC FOR PALM BEACH RE SIGNING/PAVEMENT MAR		322 & 86.5-90.183 - Proj# 4379	912	Length: 8.783 MI Lead Agency: FDO LRTP#: Pages 84-9		
CST	PKYR	0	0	0	528,737	0	528,737
To	otal	0	0	0	528,737	0	528,737
	Prior Years Cost		Future Years Cost		Tota	l Project Cost	528,737
			.5 TO MP 103.7 NB & SB - Pro	j# 4271472		*SIS*	
Type of Work:	SIGNING/PAVEMENT MAR	RKINGS			Lead Agency: FDO LRTP#: Pages 84-9		
CST	PKYR	581	0	0	0	0	581
PE	PKYR	1,000	0	0	0	0	1,000
To	otal	1,581	0	0	0	0	1,581
	Prior Years Cost	22,661	Future Years Cost		Tota	l Project Cost	24,242

Phase	Fund Source	2017	2018	2019	2020	2021	Total
	TIC FOR RESURFACING TU SIGNING/PAVEMENT MARK		106.1-111.7 - Proj# 4365212		Length: 5.600 M Lead Agency: F LRTP#: Pages 8	DOT	
CST	PKYR	0	0	348,724	0	0	348,724
Т	otal	0	0	348,724	0	0	348,724
	Prior Years Cost		Future Years Cost		7	Total Project Cost	348,724
	TIC OF PGA BLVD/SR-786 T SIGNING/PAVEMENT MARK		ROVEMENTS (MP 109) - Pro	oj# 4293342	Length: .500 MI Lead Agency: F LRTP#: Pages 8		
CST	PKYI	34,745	0	0	0	0	34,745
Тс	otal	34,745	0	0	0	0	34,745
	Prior Years Cost		Future Years Cost		7	otal Project Cost	34,745
Type of Work: I	TER LANDSCAPE MAINT JI ROUTINE MAINTENANCE IDSCAPE MAINTENANCE O	-	1/SR 5 AND SR 706.		Length: .000 MI Lead Agency: J LRTP#: Pages 8	UPITER	
MNT To	D otal	26,216 26,216	26,616 26,616	26,616 26,616	26,616 26,616	26,616 26,616	132,680 132,680
	Prior Years Cost	427,672	Future Years Cost		7	otal Project Cost	560,352
	G - Proj# 4139212 FOLL DATA CENTER				Length: .000 MI Lead Agency: F LRTP#: Pages 8		
CAP	PKYI	1,250,000	0	0	0	0	1,250,000
То	otal	1,250,000	0	0	0	0	1,250,000
	Prior Years Cost	12,517,758	Future Years Cost		7	Fotal Project Cost	13,767,758
	ET (AVE. G TO AVE. H) - Pr STORMWATER AND DRAIN				Lead Agency: R	*Non-SIS* IVIERA BEACH	
CST	LF	0	0	437,500	0	0	437,500
	otal	0	0	437,500	0	0	437,500
	Prior Years Cost		Future Years Cost		7	Fotal Project Cost	437,500

Phase	Fund Source	2017	2018	2019	2020	2021	Total
		AD END) - Proj# RB201834				*Non-SIS*	
Type of Work: \$	STORMWATER AND DRA	INAGE			Lead Agency:	RIVIERA BEACH	
CST To	LF otal	0 0	603,750 603,750	0 0	0 0	0 0	603,750 603,750
	Prior Years Cost		Future Years Cost			Total Project Cost	603,750
	REET (AVENUE U TO AV STORMWATER AND DRA	ENUE R) - Proj# RB201835 INAGE			Lead Agency:	*Non-SIS* RIVIERA BEACH	
CST To	LF otal	0 0	542,850 542,850	0 0	0 0	0 0	542,850 542,850
	Prior Years Cost		Future Years Cost			Total Project Cost	542,850
	OURT (AVENUE T TO W. 1 STORMWATER AND DRA	2TH STREET) - Proj# RB20 INAGE	1837		Lead Agency:	*Non-SIS* RIVIERA BEACH	
CST To	LF otal	0 0	476,000 476,000	0 0	0 0	0 0	476,000 476,000
	Prior Years Cost		Future Years Cost			Total Project Cost	476,000
	REET (AVENUE T TO AVE STORMWATER AND DRA	ENUE R) - Proj# RB201836 INAGE			Lead Agency:	*Non-SIS* RIVIERA BEACH	
CST To	LF otal	0 0	481,250 481,250	0 0	0 0	0 0	481,250 481,250
	Prior Years Cost		Future Years Cost			Total Project Cost	481,250
	REET (AVENUE T TO AVI STORMWATER AND DRA	ENUE R) - Proj# RB201838 INAGE			Lead Agency:	*Non-SIS* RIVIERA BEACH	
CST	LF	0	463,750	0	0	0	463,750
	Prior Years Cost	0	463,750 Future Years Cost	0	0	Total Project Cost	463,750
	Piloi reais Cost		rulure rears Cost			Total Project Cost	463,750

Phase	Fund Source	2017	2018	2019	2020	2021	Total
	REET (AUSTRALIAN AVE. STORMWATER AND DRA	TO AVENUE O) - Proj# RE INAGE	3201830		Lead Agency:	*Non-SIS* RIVIERA BEACH	
CST To	LF otal	0 0	502,250 502,250	0 0	0 0	0 0	502,250 502,250
	Prior Years Cost		Future Years Cost			Total Project Cost	502,250
	REET (AVE. H EAST TO A STORMWATER AND DRA	AVENUE G) - Proj# RB2019 INAGE	142		Lead Agency:	*Non-SIS* RIVIERA BEACH	
CST To	LF otal	0 0	0 0	437,500 437,500	0 0	0 0	437,500 437,500
	Prior Years Cost		Future Years Cost			Total Project Cost	437,500
	TREET (W. OF AVENUE S) STORMWATER AND DRA				Lead Agency:	*Non-SIS* RIVIERA BEACH	
CST To	LF otal	0 0	0 0	305,000 305,000	0 0	0 0	305,000 305,000
	Prior Years Cost		Future Years Cost			Total Project Cost	305,000
	REET, NORTH 24TH COU STORMWATER AND DRA	IRT AND SOUTH 24TH COU INAGE	RT (BETWEEN AVE. R AN	D AVE. S) - Proj# RB2019		*Non-SIS* RIVIERA BEACH	
CST To	LF otal	0 0	0 0	825,000 825,000	0 0	0 0	825,000 825,000
	Prior Years Cost		Future Years Cost			Total Project Cost	825,000
	REET (AUSTRALIAN AVE. STORMWATER AND DRA	.TO AVENUE 0) - Proj# RE INAGE	3201829		Lead Agency:	*Non-SIS* RIVIERA BEACH	
CST T (LF otal	0 0	502,250 502,250	0 0	0 0	0 0	502,250 502,250
	Prior Years Cost		Future Years Cost			Total Project Cost	502,250

Phase	Fund Source	2017	2018	2019	2020	2021	Total	
	TREET (AVE. H EAST TO STORMWATER AND DRA	W. 34TH STREET) - Proj# RB2 NNAGE	01953		*Non-SIS* Lead Agency: RIVIERA BEACH			
CST Te	LF otal	0 0	0 0	437,000 437,000	0 0	0 0	437,000 437,000	
	Prior Years Cost		Future Years Cost			Total Project Cost	437,000	
	REET (AVE. H WEST TO STORMWATER AND DRA	AVE. F) - Proj# RB201948 NINAGE			Lead Agency:	*Non-SIS* RIVIERA BEACH		
CST Te	LF otal	0 0	0 0	840,000 840,000	0 0	0 0	840,000 840,000	
	Prior Years Cost		Future Years Cost			Total Project Cost	840,000	
	REET (W. 34TH STREET STORMWATER AND DRA	TO W. 34TH STREET) - Proj# F NINAGE	RB201954		Lead Agency:	*Non-SIS* RIVIERA BEACH		
CST Te	LF otal	0 0	0 0	430,000 430,000	0 0	0 0	430,000 430,000	
	Prior Years Cost		Future Years Cost			Total Project Cost	430,000	
	REET (AUSTRALIAN AVE STORMWATER AND DRA	. TO AVENUE O) - Proj# RB20 [^] NNAGE	1828		Lead Agency:	*Non-SIS* RIVIERA BEACH		
CST Te	LF otal	0 0	481,250 481,250	0 0	0 0	0 0	481,250 481,250	
	Prior Years Cost		Future Years Cost			Total Project Cost	481,250	
	REET (AUSTRALIAN AVE. STORMWATER AND DRA	. TO AVENUE J) - Proj# RB201 NNAGE	832		Lead Agency:	*Non-SIS* RIVIERA BEACH		
CST To	LF otal	0 0	665,000 665,000	0 0	0 0	0 0	665,000 665,000	
	Prior Years Cost		Future Years Cost			Total Project Cost	665,000	

Phase	Fund Source	2017	2018	2019	2020	2021	Total
	REET (AVENUE U TO DE STORMWATER AND DR				Lead Agency: RIVIE	*Non-SIS* RA BEACH	
CST	LF	0	603,750	0	0	0	603,750
Т	otal	0	603,750	0	0	0	603,750
	Prior Years Cos	t	Future Years Cost		Total	Project Cost	603,750
	RD. FROM MILITARY TE STORMWATER AND DR	R. TO LAWRENCE RD Pro AINAGE	j# 2015516		Length: .000 MI Lead Agency: PALM	*Non-SIS* I BEACH COUNTY	
Description: DR	AINAGE IMPROVEMENT	-S					
CST	IF	1,100,000	0	0	0	0	1,100,000
т	otal	1,100,000	0	0	0	0	1,100,000
	Prior Years Cos	rt -	Future Years Cost		Total	Project Cost	1,100,000

Section 8 - O&M - Transit

Phase	Fund Source	2017	2018	2019	2020	2021	Total
PALM TRAN C	OMPLIMENTARY ADA SERV	ICE - Proj# PT-AD-OP	PS .		Lead Agency	*Non-SIS /: PALM TRAN	*
OPS	ADV	25,778,243	26,809,373	27,881,748	28,997,018	30,156,898	139,623,280
OPS _	FBR	1,992,679	1,992,679	1,992,679	1,992,679	1,992,679	9,963,395
	otal	27,770,922	28,802,052	29,874,427	30,989,697	32,149,577	149,586,675
	Prior Years Cost		Future Years Cos	t		Total Project Cost	149,586,675
	ACILITY REHABILITATION A	ND MAINTENANCE -	Proj# PT-MAINT			*Non-SIS	*
Type of Work:					Lead Agency LRTP#: Page	/: PALM TRAN 286	
CAP	5307	1,200,000	600,000	600,000	800,000	800,000	4,000,000
T	otal	1,200,000	600,000	600,000	800,000	800,000	4,000,000
	Prior Years Cost		Future Years Cos	t		Total Project Cost	
PALM TRAN FI	XED ROUTE - Proj# PT-FR-	OPS				*Non-SIS	*
Type of Work:					Lead Agency LRTP#: Page	/: PALM TRAN e 86	
OPS	CENW	375,000	375,000	375,000	375,000	375,000	1,875,000
OPS	BG	5,025,177	5,155,087	5,325,275	5,591,538	5,759,284	26,856,361
OPS	ADV	2,832,324	2,945,617	3,063,442	3,185,979	3,313,418	15,340,780
OPS	5307	7,472,695	7,200,000	7,200,000	7,200,000	7,200,000	36,272,695
OPS	FBR	9,403,689	9,403,689	9,403,689	9,403,689	9,403,689	47,018,445
OPS	5311	307,535	307,535	307,535	307,535	307,535	1,537,675
OPS	ADR	723,000	723,000	723,000	723,000	723,000	3,615,000
OPS	RTA	666,000	666,000	666,000	666,000	666,000	3,330,000
OPS	BOCA	375,000	375,000	375,000	375,000	375,000	1,875,000
OPS	TCOR	865,000	865,000	0	0	0	1,730,000
OPS	GT	33,474,000	33,474,000	33,474,000	33,474,000	33,474,000	167,370,000
T	otal	61,519,420	61,489,928	60,912,941	61,301,741	61,596,926	306,820,956
	Prior Years Cost	644,214	Future Years Cos	t		Total Project Cost	307,465,170
PALM TRAN FI	XED ROUTE BUS REPLACE	MENT - Proj# PT-FRB				*Non-SIS	*
Type of Work:	CAPITAL FOR FIXED ROUTE	•			Lead Agency LRTP#: Page	/: PALM TRAN e 86	
CAP	5307	16,218,287	9,500,000	10,000,000	6,500,000	8,500,000	50,718,287
T	otal	16,218,287	9,500,000	10,000,000	6,500,000	8,500,000	50,718,287
	Prior Years Cost		Future Years Cos	t		Total Project Cost	50,718,287

Phase	Fund Source	2017	2018	2019	2020	2021	Total
PALM TRAN P	REVENTATIVE MAINTE	NANCE - Proj# PT-PRVM				*Non-SIS*	
Type of Work:					Lead Agency	: PALM TRAN	
045	5007	44.070.005	7 000 000	7 000 000	LRTP#: Page		40.070.005
CAP T	5307 otal	14,672,695 14,672,695	7,200,000 7,200,000	7,000,000 7,000,000	7,000,000 7,000,000	7,000,000 7,000,000	42,872,695 42,872,695
	Prior Years Co	ost	Future Years Cost			Total Project Cost	42,872,695
	ECURITY ENHANCEME	NTS - Proj# PT-SECUR				*Non-SIS*	
Type of Work:					Lead Agency: LRTP#: Page		
CAP	5307	328,650	164,325	164,325	164,325	164,325	985,950
Т	otal	328,650	164,325	164,325	164,325	164,325	985,950
	Prior Years Co	ost	Future Years Cost			Total Project Cost	985,950
PALM TRAN S	ERVICE VEHICLES - P	roi# PT-VEH				*Non-SIS*	
Type of Work:		•			Lead Agency: LRTP#: Page		
CAP	5307	525,000	125,000	125,000	60,000	18,000	853,000
Т	otal	525,000	125,000	125,000	60,000	18,000	853,000
	Prior Years Co	ost	Future Years Cost			Total Project Cost	853,000
PALM TRAN TI	RANSIT DEVELOPMEN	T PLAN CONSULTANT - Pro	oj# PT-TDP			*Non-SIS*	
Type of Work:					Lead Agency: LRTP#: Page		
PLN	5307	0	0	0	0	300,000	300,000
Т	otal	0	0	0	0	300,000	300,000
	Prior Years Co	ost	Future Years Cost			Total Project Cost	300,000
	RANSIT ENHANCEMEN	TS - Proj# PT-ENH				*Non-SIS*	
Type of Work:					Lead Agency: LRTP#: Page		
CAP	5307	328,650	164,325	164,325	164,325	164,325	985,950
Т	otal	328,650	164,325	164,325	164,325	164,325	985,950
	Prior Years Co	ost	Future Years Cost			Total Project Cost	985,950

Phase	Fund Source	2017	2018	2019	2020	2021	Total
PALM TRAN TR	RANSIT SHELTERS - P	Proj# PT-SHELT			Load Aganou	*Non-SIS*	
Type of Work.					LRTP#: Page		
CAP	5307	3,845,458	1,750,000	1,750,000	1,750,000	1,750,000	10,845,458
T	otal	3,845,458	1,750,000	1,750,000	1,750,000	1,750,000	10,845,458
	Prior Years Co	st	Future Years Cost			Total Project Cost	10,845,458
TRANSPORTA	TION DISADVANTAGED	SERVICE - Proj# PT-TD-O	PS			*Non-SIS*	
Type of Work:					Lead Agency	: PALM TRAN	
Description: TRA	ANSPORTATION DISAD	VANTAGED					
OPS	ADV	337,654	337,654	337,654	337,654	337,654	1,688,270
OPS	TDTF	2,732,998	2,732,998	2,732,998	2,732,998	2,732,998	13,664,990
OPS	FBR	324,401	324,401	324,401	324,401	324,401	1,622,005
OPS	DOSS	339,669	339,669	339,669	339,669	339,669	1,698,345
T	otal	3,734,722	3,734,722	3,734,722	3,734,722	3,734,722	18,673,610
	Prior Years Co	st	Future Years Cost			Total Project Cost	18,673,610
		ROLLEY BUSES - Proj# 415	i1581			*Non-SIS*	
Type of Work:	PURCHASE VEHICLES/	EQUIPMENT			Lead Agency	: WEST PALM BEACH	
CAP	FTA	205,185	0	0	0	0	205,185
T	otal	205,185	0	0	0	0	205,185
	Prior Years Co	st	Future Years Cost	1,801,112		Total Project Cost	2,006,297

Section 9 - Airports

Phase	Fund Source	2017	2018	2019	2020	2021	Total
	AIRPORT ENVIRONMENTAL AVIATION ENVIRONMENTAL		310211		Length: .000 MI Lead Agency: PAL	*Non-SIS* M BEACH COUNTY	
CAP To	DDR otal	200,000 200,000	0 0	0 0	0 0	0 0	200,000 200,000
	Prior Years Cost		Future Years Cost		Tota	al Project Cost	200,000
	AIRPORT OBSTRUCTION RE AVIATION SAFETY PROJECT		- Proj# 4354601		Length: .000 MI Lead Agency: PAL	*Non-SIS* M BEACH COUNTY	
Description: RE	DI WAIVER						
CAP To	DPTO otal	400,000 400,000	0 0	0 0	0 0	0 0	400,000 400,000
	Prior Years Cost		Future Years Cost		Tota	al Project Cost	400,000
	STATE MUNICIPAL AIRPORTAVIATION REVENUE/OPERA		ACILITY - Proj# 4346211		Length: .000 MI Lead Agency: PAL	*Non-SIS* M BEACH COUNTY	
Description: REI	DI WAIVER						
CAP To	DPTO otal	0 0	0 0	200,000 200,000	0 0	0 0	200,000 200,000
	Prior Years Cost		Future Years Cost		Tota	al Project Cost	200,000
	STATE MUNICIPAL AIRPORTAVIATION PRESERVATION P		PLAN - Proj# 4363951		Length: .000 MI Lead Agency: PAL	*Non-SIS* M BEACH COUNTY	
CAP T e	DPTO otal	0 0	100,000 100,000	0 0	0 0	0 0	100,000 100,000
	Prior Years Cost		Future Years Cost		Tota	al Project Cost	100,000

Phase	Fund Source	2017	2018	2019	2020	2021	Total
	STATE MUNICIPAL AIRPO AVIATION CAPACITY PRO		ΓING - Proj# 4364021		Length: .000 MI Lead Agency: PA	*Non-SIS* ALM BEACH COUNTY	
CAP	DPTO	0	0	325,000	375,000	0	700,000
CAP	FAA	0	0	2,925,000	3,375,000	0	6,300,000
Т	otal	0	0	3,250,000	3,750,000	0	7,000,000
	Prior Years Cost		Future Years Cost		To	otal Project Cost	7,000,000
	STATE MUNICIPAL AIRPO AVIATION CAPACITY PRO		ENTS - Proj# 4346381		Length: .000 MI Lead Agency: PA	*Non-SIS* ALM BEACH COUNTY	
CAP	DPTO	0	60,000	0	0	0	60,000
CAP	FAA	0	540,000	0	0	0	540,000
Т	otal	0	600,000	0	0	0	600,000
	Prior Years Cost		Future Years Cost		To	otal Project Cost	600,000
	T BULDING 3700 ASSESSIN AVIATION PRESERVATION				Length: .000 MI Lead Agency: B0	*Non-SIS* DCA RATON	
CAP	DPTO	160.000	0	0	0	0	160.000
CAP	LF	40,000	0	0	0	0	40,000
Т	otal	200,000	0	0	0	0	200,000
	Prior Years Cost		Future Years Cost		To	otal Project Cost	200,000
	T SECURITY ENHANCEME AVIATION SECURITY PROJ		97101		Length: .000 MI Lead Agency: PA	*Non-SIS* ALM BEACH COUNTY	
CAP	DDR	0	0	0	1,200,000	0	1,200,000
CAP	LF	0	0	0	300,000	0	300,000
Т	otal	0	0	0	1,500,000	0	1,500,000
	Prior Years Cost		Future Years Cost		To	otal Project Cost	1,500,000

Phase	Fund Source	2017	2018	2019	2020	2021	Total
	AIRPORT ACCESS ROAD AVIATION PRESERVATIO	DEVELOPMENT - Proj# 4 N PROJECT	379781		Length: .000 M Lead Agency:		
CAP	DDR	600,000	0	0	0	0	600,000
CAP	LF	150,000	150,000	0	0	0	300,000
CAP T	DPTO otal	0 750,000	600,000 750.000	0 0	0 0	0 0	600,000 1,500,000
	Prior Years Cost	730,000	Future Years Cost	•		Total Project Cost	1,500,000
	FIIOI Teals Cost		Tuluie Tears Cost			Total Froject Cost	1,500,000
	AIRPORT AIRFIELD PAVE AVIATION PRESERVATIO	EMENT REJUVENATOR - N PROJECT	Proj# 4379561		Length: .000 M Lead Agency:		
CAP	DPTO	0	728,000	0	0	0	728,000
CAP	LF	0	182,000	0	0	0	182,000
Т	otal	0	910,000	0	0	0	910,000
	Prior Years Cost		Future Years Cost			Total Project Cost	910,000
	AIRPORT ELECTRICAL V AVIATION PRESERVATIO	AULT AIRFIELD SIGNAGE IN PROJECT	& LIGHTING IMPRV - Pro	j# 4379821	Length: .000 M Lead Agency:		
CAP	DPTO	280,000	0	0	0	0	280,000
CAP	LF	70,000	0	0	0	0	70,000
T	otal	350,000	0	0	0	0	350,000
	Prior Years Cost		Future Years Cost			Total Project Cost	350,000
	AIRPORT EXPAND A/P RO	OAD & UTILITY CORRIDOR DJECT	- Proj# 4239572		Length: .000 M Lead Agency:		
Description: EX	PAND AIRPORT ROAD AN	ID UTILITY CORRIDOR					
CAP	DPTO	0	0	1.200.000	0	0	1.200.000
CAP	LF	0	0	300,000	0	0	300,000
т	otal	0	0	1,500,000	0	0	1,500,000
	Prior Years Cost		Future Years Cost			Total Project Cost	1,500,000

Phase	Fund Source	2017	2018	2019	2020	2021	Total
	AIRPORT GEOGRAPHIC INF AVIATION REVENUE/OPERA		MENTATION (GPS) - Proj# 43	79681	Length: .000 MI Lead Agency: BOC	*Non-SIS*	
CAP	DPTO	0	0	80,000	0	0	80,000
CAP	LF	0	0	20,000	0	0	20,000
Т	otal	0	0	100,000	0	0	100,000
	Prior Years Cost		Future Years Cost		Tota	al Project Cost	100,000
	AIRPORT NOISE MONITORIN AVIATION ENVIRONMENTAL		EMENT - Proj# 4363801		Length: .000 MI Lead Agency: BOC	*Non-SIS* A RATON	
CAP	DPTO	16,250	0	0	0	0	16,250
CAP	LF	16,250	0	0	0	0	16,250
CAP	FAA	292,500	0	0	0	0	292,500
Т	otal	325,000	0	0	0	0	325,000
	Prior Years Cost		Future Years Cost		Tota	al Project Cost	325,000
	AIRPORT RUNWAY 5-23 ENG AVIATION SAFETY PROJECT		ARRESTING SYSTEM - Proj# 4	365151	Length: .000 MI Lead Agency: BOC	*Non-SIS*	
Description: INS		D AT EACH END OF RU	INWAY 5-23 TO BRING EXISTIN	NG AIRFIELD INTO COM	IPLIANCE WITH FAA DESIGN S	STANDARDS FOR RU	NWAY
CAP	DPTO	365.000	0	0	0	0	365.000
CAP	LF	365,000	0	0	0	0	365,000
CAP	FAA	6,570,000	0	0	0	0	6,570,000
т	otal	7,300,000	0	0	0	0	7,300,000
	Prior Years Cost	5,315,354	Future Years Cost		Tota	al Project Cost	12,615,354
	AIRPORT RUNWAY 5-23 GUA AVIATION PRESERVATION F	-	346091		Length: .000 MI Lead Agency: BOC	*Non-SIS* A RATON	
CAP	DDR	8,333	0	0	0	0	8,333
CAP	LF	8,333	0	0	0	0	8,333
CAP	FAA	150,000	0	0	0	0	150,000
Т	otal	166,666	0	0	0	0	166,666
	Prior Years Cost		Future Years Cost		Tota	al Project Cost	166,666

Phase	Fund Source	2017	2018	2019	2020	2021	Total
	AIRPORT SAFETY MANAGEN AVIATION SAFETY PROJECT		GAP ANALYSIS - Proj# 4379	9791	Length: .000 MI Lead Agency: BOC	*Non-SIS* CA RATON	
CAP	DPTO	80,000	0	0	0	0	80,000
CAP	LF	20,000	0	0	0	0	20,000
Т	Total Total	100,000	0	0	0	0	100,000
	Prior Years Cost		Future Years Cost		Tota	al Project Cost	100,000
	AIRPORT STORM DRAINAGE AVIATION PRESERVATION PI		- Proj# 4379671		Length: .000 MI Lead Agency: BOC	*Non-SIS* CA RATON	
CAP	DPTO	0	0	150,000	0	0	150,000
CAP	LF	0	0	150,000	0	0	150,000
CAP	FAA	0	0	150,000	0	0	150,000
	Total	0	0	450,000	0	0	450,000
	Prior Years Cost		Future Years Cost		Tota	al Project Cost	450,000
	AIRPORT TAXIWAYS P4, C & AVIATION PRESERVATION PI		4379541		Length: .000 MI Lead Agency: BOO	*Non-SIS* CA RATON	
CAP	DPTO	0	300,000	0	0	0	300,000
CAP	LF	0	300,000	0	0	0	300,000
CAP	FAA	0	150,000	0	0	0	150,000
Т	Total	0	750,000	0	0	0	750,000
	Prior Years Cost		Future Years Cost		Tota	al Project Cost	750,000
	AIRPORT, LANDSIDE ACCES AVIATION PRESERVATION PI		ILITATION - Proj# 4379551		Length: .000 MI Lead Agency: BOO	*Non-SIS* CA RATON	
CAP	DPTO	0	280,000	0	0	0	280,000
CAP	LF	0	70,000	0	0	0	70,000
	Total	0	350,000	0	0	0	350,000
	Prior Years Cost		Future Years Cost		Tota	al Project Cost	350,000

Phase	Fund Source	2017	2018	2019	2020	2021	Total
	AIRPORT CONSTRUCT A		RANSIENT APRON - Proj	# 4331431	Length: .000 MI Lead Agency: PALI	*Non-SIS* I BEACH COUNTY	
CAP	DPTO	0	650,001	1,620,000	0	0	2,270,001
CAP	DDR	0	849,999	0	0	0	849,999
CAP	LF	0	1,185,000	1,620,000	0	0	2,805,000
CAP	FAA	0	150,000	0	0	0	150,000
Т	otal	0	2,835,000	3,240,000	0	0	6,075,000
	Prior Years Cost		Future Years Cost		Tota	Project Cost	6,075,000
	PB COUNTY AIRPORT RUNWAY PAVEMENT REHAB & REpe of Work: AVIATION PRESERVATION PROJECT		(8R-26L &13-31) - Proj# 4	1297331	Length: .000 MI Lead Agency: PALI	*Non-SIS* // BEACH COUNTY	
CAP	DDR	1,072,188	0	0	0	0	1,072,188
CAP	LF	1,072,188	0	0	0	0	1,072,188
CAP	FAA	300,000	0	0	0	0	300,000
Т	otal	2,444,376	0	0	0	0	2,444,376
	Prior Years Cost		Future Years Cost		Tota	Project Cost	2,444,376
	COUNTY GLADES AIRPOI AVIATION REVENUE/OPE		RUCTURE - Proj# 434616	1	Length: .000 MI Lead Agency: PALI	*Non-SIS* // BEACH COUNTY	
CAP	DPTO	0	500,000	1,100,000	0	0	1,600,000
CAP	LF	0	125.000	275,000	0	0	400,000
Т	otal	0	625,000	1,375,000	0	0	2,000,000
	Prior Years Cost		Future Years Cost		Tota	Project Cost	2,000,000
	COUNTY PARK AIRPORT AVIATION SAFETY PROJE		OVEMENTS - Proj# 4363	981	Length: .000 MI Lead Agency: PALI	*Non-SIS* I BEACH COUNTY	
CAP	DPTO	0	0	600,000	0	0	600,000
CAP	LF	0	0	150,000	0	0	150,000
т	otal	0	0	750,000	0	0	750,000
	Prior Years Cost		Future Years Cost		Tota	l Project Cost	750,000

Phase	Fund Source	2017	2018	2019	2020	2021	Total
	COUNTY PARK AIRPORT AVIATION PRESERVATIO	RUNWAY 3-21 REHAB - ON PROJECT	Proj# 4346311		Length: .000 MI Lead Agency: P.	*Non-SIS* ALM BEACH COUNTY	
CAP	DPTO	375,035	0	0	0	0	375,035
CAP	DDR	344,965	0	0	0	0	344,965
CAP	LF	180,000	0	0	0	0	180,000
Te	otal	900,000	0	0	0	0	900,000
	Prior Years Cost		Future Years Cost		7	otal Project Cost	900,000
	INT'L AIRPORT CARGO F AVIATION CAPACITY PRO	ACILITIES ACCESS - Pro	j# 4346071		Length: .000 MI Lead Agency: P.	*SIS* ALM BEACH COUNTY	
Description: CA	RGO ACCESS FACILITIES	S ACCESS IMPROVEMENT	S				
CAP	DDR	1,135,000	0	0	0	0	1,135,000
CAP	LF	1,135,000	0	0	9	0	1,135,000
	otal	2,270,000	Ŏ	0	0	0	2,270,000
	Prior Years Cost		Future Years Cost		7	otal Project Cost	2,270,000
	INT'L AIRPORT GAFIS FA AVIATION REVENUE/OPE	CILITIES IMPROVEMENTS	6 - Proj# 4346131		Length: .000 MI Lead Agency: P.	*SIS* ALM BEACH COUNTY	
CAP	DPTO	0	2,250,000	1.200.000	0	0	3,450,000
CAP	LF	0	2,250,000	1,200,000	0	0	3,450,000
Te	otal	0	4,500,000	2,400,000	0	0	6,900,000
	Prior Years Cost		Future Years Cost		7	otal Project Cost	6,900,000
	INT'L AIRPORT MAINTEN AVIATION PRESERVATIO		VELOPMENT - Proj# 43462	261	Length: .000 MI Lead Agency: P.	*SIS* ALM BEACH COUNTY	
CAP	DPTO	0	0	2,623,995	0	0	2,623,995
CAP	DDR	0	0	376,005	0	0	376,005
CAP	LF	0	0	3,000,000	0	0	3,000,000
Te	otal	0	0	6,000,000	0	0	6,000,000
	Prior Years Cost		Future Years Cost		7	otal Project Cost	6,000,000

Phase	Fund Source	2017	2018	2019	2020	2021	Total
	INT'L AIRPORT PARKING AVIATION REVENUE/OP	G REVENUE CENTER - Pro ERATIONAL	j# 4310301		Length: .000 MI Lead Agency: P	*SIS* ALM BEACH COUNTY	
CAP	DPTO	344,031	0	0	0	0	344,031
CAP	DDR	960,742	0	0	0	0	960,742
CAP	LF	1,304,773	0	0	0	0	1,304,773
Т	otal	2,609,546	0	0	0	0	2,609,546
	Prior Years Cos	t	Future Years Cost		T	otal Project Cost	2,609,546
	INTL AIRPORT GOLFVIE AVIATION SAFETY PRO-	W COMMERCIAL PROPERT JECT	Y ACQUISITION - Proj# 43	346121	Length: .000 MI Lead Agency: P <i>I</i>	*SIS* ALM BEACH COUNTY	
CAP	DPTO	0	4,704,879	0	0	0	4,704,879
CAP	LF	0	4,704,879	0	0	0	4,704,879
т	otal	0	9,409,758	0	0	0	9,409,758
	Prior Years Cos	t	Future Years Cost		T	otal Project Cost	9,409,758
	PAHOKEE AIRPORT CO AVIATION REVENUE/OP	NSTRUCT HANGARS - Pro ERATIONAL	j# 4310311		Length: .000 MI Lead Agency: P	*Non-SIS* ALM BEACH COUNTY	
CAP	DDR	800,000	0	0	0	0	800,000
CAP	LF	200,000	0	0	0	0	200,000
Т	otal	1,000,000	0	0	0	0	1,000,000
	Prior Years Cos	t	Future Years Cost		T	otal Project Cost	1,000,000

Section 10 - Railroads

Phase	Fund Source	2017	2018	2019	2020	2021	Total
	AVENUE FEC CROSSING RAIL SAFETY PROJECT	6 NO. 272394S - Proj# 43889	31		Length: .001 MI Lead Agency: FDO	*Non-SIS*	
RRU To	RHH otal	432,120 432,120	0 0	0 0	0 0	0 0	432,120 432,120
	Prior Years Cos	t	Future Years Cost		Total	Project Cost	432,120
	OAD SFRTA CROSSING RAIL SAFETY PROJECT	NO. 628135U - Proj# 43888	51		Length: .010 MI Lead Agency: FDO	*Non-SIS*	
RRU T e	RHH otal	113,000 113,000	0 0	0 0	0 0	0 0	113,000 113,000
	Prior Years Cos	t	Future Years Cost		Total	Project Cost	113,000
	ALLEY CANAL RAIL BR RAIL CAPACITY PROJE	_			Lead Agency: FDO	*Non-SIS*	
RRU RRU T e	LF GMR otal	213,195 213,196 426,391	0 0 0	0 0 0	0 0 0	0 0 0	213,195 213,196 426,391
	Prior Years Cos	t	Future Years Cost		Total	Project Cost	426,391
	SR-882 SFRTA CROSSIN RAIL SAFETY PROJECT	IG NO. 628139W - Proj# 438	8831		Length: .001 MI Lead Agency: FDO	*Non-SIS*	
RRU To	RHH otal	92,000 92,000	0 0	0 0	0 0	0 0	92,000 92,000
	Prior Years Cos	t	Future Years Cost		Total	Project Cost	92,000
	OAD SCFE CROSSING N RAIL SAFETY PROJECT	NO. 272284G - Proj# 438891	1		Length: .001 MI Lead Agency: FDO	*Non-SIS*	
RRU T e	RHH otal	50,000 50,000	0 0	0 0	0 0	0 0	50,000 50,000
	Prior Years Cos	t	Future Years Cost		Total	Project Cost	50,000

Phase	Fund Source	2017	2018	2019	2020	2021	Total
NORTHWOOD CONNECTION FROM CSX MAINLINE TO FEC MAINLINE - Proj# 4349482 Type of Work: RAIL CAPACITY PROJECT					Length: .000 MI Lead Agency: FDOT	*SIS*	
Description: TIG	GER GRANT 2013 NEW SEGM	ENT CONNECTION FF	ROM CSX SEGMENT 93929001	MP 967.84 TO FEC SEG	MENT 93929015 MP 297.43 (SOU	TH)	
ROW	DPTO	1,288,013	0	0	0	0	1,288,013
ROW	DS	456,666	0	0	0	0	456,666
RRU	TRIP	160,000	0	0	0	0	160,000
PE	DPTO	200,000	0	0	0	0	200,000
ROW	DIH	13,200	13,200	26,660	0	0	53,060
ROW	TRIP	2,040,487	915,653	2,852,049	616,247	0	6,424,436
CST	TRIP	0	12,245,439	0	0	0	12,245,439
CST	DIH	0	286,356	0	0	0	286,356
Т	otal	4,158,366	13,460,648	2,878,709	616,247	0	21,113,970
	Prior Years Cost	9,528,001	Future Years Cost		Total	Project Cost	30,641,971
	CONNECTION FROM CSX MARAIL CAPACITY PROJECT	AINLINE TO FEC MAIN	ILINE - Proj# 4349483		Length: .000 MI Lead Agency: FDOT	*Non-SIS*	
Description: WC	ORK NECESSARY TO TIE-IN T	HE NEW NORTHWOO	D CONNECTION TO THE FEC	RAIL LINE. WORK PERF	FORMED BY FEC.		
CAP	TRIP	0	2,087,645	0	0	0	2,087,645
	otal	0	2,087,645	0	0	0	2,087,645
	Prior Years Cost		Future Years Cost		Total	Project Cost	2,087,645
	CONNECTION FROM CSX MARAIL CAPACITY PROJECT	AINLINE TO FEC MAIN	ILINE - Proj# 4349484		Length: .000 MI Lead Agency: FDOT	*Non-SIS*	
Description: WC	ORK NECESSARY TO TIE-IN T	HE NEW NORTHWOO	D CONNECTION TO THE SOUT	TH FLORIDA RAIL CORF	RIDOR. WORK PERFORMED BY S	SFRTA.	
CAP	TRIP	0	2.087.644	0	0	0	2,087,644
	otal	Ŏ	2,087,644	0	0	0	2,087,644
Prior Years Cost		Future Years Cost		Total	Project Cost	2,087,644	

Phase	Fund Source	2017	2018	2019	2020	2021	Total
	SCFE CROSSING NO. 27230 RAIL SAFETY PROJECT	5X - Proj# 4388881			Length: .001 MI Lead Agency: FDOT	*Non-SIS*	
RRU T	RHH otal	27,000 27,000	0 0	0 0	0 0	0 0	27,000 27,000
	Prior Years Cost		Future Years Cost		Total	Project Cost	27,000
	BLVD/SR-704 SFRTA CROS RAIL SAFETY PROJECT	SING NO. 628126V - Pro	oj# 4388861		Length: .001 MI Lead Agency: FDOT	*SIS*	
RRU T	RHH otal	92,000 92,000	0 0	0 0	0 0	0 0	92,000 92,000
	Prior Years Cost Future Years Cost Total Project C			Project Cost	92,000		
Type of Work:	RAL FLORIDA EXPRESS - P RAIL CAPACITY PROJECT	roj# 4392291			Length: .000 MI Lead Agency: FDOT	*Non-SIS*	
Description: SC	OUTHEAST RAIL EXTENSION						
CAP CAP CAP CAP	GMR LF DPTO SIWR	3,320,625 1,106,875 0	2,720,103 1,666,667 2,279,897	1,095,997 8,295,208 0 23,789,628	0 0 0 0	0 0 0	7,136,725 11,068,750 2,279,897 23,789,628
	otal	4,427,500	6,666,667	33,180,833	Ö	Ö	44,275,000
	Prior Years Cost		Future Years Cost		Total	Project Cost	44,275,000
	DA RAIL CORRIDOR CAPACI RAIL CAPACITY PROJECT	TY IMPROVEMENTS AT	BOCA RATON - Proj# 4	370731	Length: .000 MI Lead Agency: FDOT	*SIS*	
Description: AD	D NEW SIDING SOUTH OF B	OCA RATON TRI-RAIL ST	TATION PMSX 992.60 TO I	MPSX 993.15			
CAP T	TRIP otal	108,394 108,394	352,280 352,280	0 0	0 0	0 0	460,674 460,674
Prior Years Cost			Future Years Cost		Total	Project Cost	460,674

Phase	Fund Source	2017	2018	2019	2020	2021	Total
	TH STREET SCFE CROSSI RAIL SAFETY PROJECT	ING NO. 272312H - Proj# 4	Length: .001 M Lead Agency: I				
RRU To	RHH otal	32,000 32,000	0 0	0 0	0 0	0 0	32,000 32,000
	Prior Years Cost		Future Years Cost			Total Project Cost	32,000
	ER HIGHWAY SCFE CROS RAIL SAFETY PROJECT	SING NO. 272299W - Proji	# 4388891		Length: .001 M Lead Agency: I		
RRU	RHH	11,750	0	0	0	0	11,750
T	otal	11,750	0	0	0	0	11,750
Prior Years Cost Futur			Future Years Cost			Total Project Cost	11,750
	SR-15/7TH STREET SCFE RAIL SAFETY PROJECT	CROSSING NO. 272286V	· Proj# 4388901		Length: .001 M Lead Agency: I		
RRU	RHH	39,000	0	0	0	0	39,000
	otal	39,000	0	0	0	0	39,000
	Prior Years Cost		Future Years Cost			Total Project Cost	39,000
US-98/SR-441/SR-700/SR-15 SCFE CROSSING NO. 272277W - Pro Type of Work: RAIL SAFETY PROJECT			# 4388921		Length: .010 M Lead Agency: I		
RRU	RHH	10,000	0	0	0	0	10,000
T	otal	10,000	0	0	0	0	10,000
Prior Years Cost			Future Years Cost		Total Project Cost		10,000
	DING EXTENSION - Proj# RAIL CAPACITY PROJEC				Length: .000 M Lead Agency: I		
RRU	LF	2,441,983	0	0	0	0	2,441,983
RRU	GMR	2,441,983	0	0	0	0	2,441,983
T	otal	4,883,966	0	0	0	0	4,883,966
Prior Years Cost			Future Years Cost			Total Project Cost	4,883,966

Phase	Fund Source	2017	2018	2019	2020	2021	Total
	ROAD SFRTA CROSSING RAIL SAFETY PROJECT	NO. 628165L - Proj# 4388	Length: .010 MI Lead Agency: FDO	*Non-SIS*			
RRU	RHH	136,789	0	0	0	0	136,789
Т.	otal	136,789	0	0	0	0	136,789
	Prior Years Cost			Tota	l Project Cost	136,789	
	D/SR-794 SFRTA CROSSIN RAIL SAFETY PROJECT	G NO. 628163X - Proj# 43	88821		Length: .010 MI Lead Agency: FDO	*Non-SIS*	
RRU	RHH	92,000	0	0	0	0	92,000
Total 92,000		92,000	0	0	0	0	92,000
Prior Years Cost			Future Years Cost		Tota	l Project Cost	92,000

Section 11 - Seaport

Phase	Fund Source	2017	2018	2019	2020	2021	Total
PORT OF PALM BEACH BERTH 1 EXPANSION - Proj# 4348331 Type of Work: SEAPORT CAPACITY PROJECT					Length: .000 MI Lead Agency: POR	*SIS* T OF PALM BEACH	
Description: BE	RTH 1 EXPANSION AT THE PO	ORT OF PALM BEACH					
CAP	LF	0	0	3,000,000	0	0	3,000,000
CAP	DIS	0	0	3,000,000	0	0	3,000,000
Т	otal	0	0	6,000,000	0	0	6,000,000
	Prior Years Cost	769,000	Future Years Cost		Tota	l Project Cost	6,769,000
	M BEACH CRUISE IMPROVEN SEAPORT CAPACITY PROJE	•			Length: .000 MI Lead Agency: POR	*SIS* T OF PALM BEACH	
Description: JP	A WITH PORT OF PALM BEAC	H PASSENGER LOADIN	NG BRIDGE				
CAP	PORT	750,000	0	0	0	0	750,000
CAP	LF	750,000	0	0	0	0	750,000
т	otal	1,500,000	0	0	0	0	1,500,000
	Prior Years Cost		Future Years Cost		Tota	l Project Cost	1,500,000

Section 12 - Other Federal & State Projects

Phase	Fund Source	2017	2018	2019	2020	2021	Total	
BEELINE HWY/SR-710 FROM W. OF CONGRESS AVE TO W. OF A Type of Work: ADD LANES & RECONSTRUCT			STRALIAN AVE - Proj# 22989	72	Length: .842 MI *SIS* Lead Agency: FDOT			
Description: LIM 11/2011 52-02 L	IITS SPLIT FROM 229897-1/P F FOR IRRIGATION W/CITY	PROJECT "B" 30 DAY AD OF RIVIERA BEACH FOR	06 MPO PRIORITY# 2; GROWT R 281,143	H MGMNT PRIORITY #	30 CK REC'D 56-02 CITY OF RIV	/IERA BEACH \$2,064,	379.52	
ROW	DDR	7,000	0	0	0	0	7,000	
То	otal	7,000	0	0	0	0	7,000	
	Prior Years Cost	37,321,213	Future Years Cost		Tota	l Project Cost	37,328,213	
	NPDES CORRECTIVE ACTION ROUTINE MAINTENANCE	DNS - Proj# 4283345			Length: .000 MI Lead Agency: FDO	*Non-SIS*		
Description: STO	ORM WATER FACILITIES EX	FILTRATION						
MNT	D	0	0	0	0	200.000	200,000	
	otal	0	0	0	0	200,000	200,000	
	Prior Years Cost	Future Years Cost		Tota	l Project Cost	200,000		
_	OPERATIONS GENERAL CE		993		Length: .000 MI Lead Agency: FDO	*Non-SIS*		
CST	DDR	0	0	0	0	475.000	475.000	
	otal	0	0	0	0	475,000	475,000	
	Prior Years Cost		Future Years Cost		Tota	l Project Cost	475,000	
	OPERATIONS GENERAL CE	•	994		Length: .000 MI Lead Agency: FDO	*Non-SIS*		
CST To	DDR otal	0 0	0 0	0 0	200,000 200,000	200,000 200,000	400,000 400,000	
	Prior Years Cost		Future Years Cost		Tota	l Project Cost	400,000	

Phase	Fund Source	2017	2018	2019	2020	2021	Total
	786 @ SR-811 /FEC RR W O NTERCHANGE (NEW)	F I-95 TO FAIRCHILD - Pr	oj# 2297711		Length: 1.390 MI Lead Agency: FDOT	*Non-SIS*	
Description: PD8 GARDENS FOR	&E/URBAN INTERCHANGE, A CCST ENHANCEMENTS INC	ADVANCEMENT TO 97/98 ENTIVE = B1-BONUS / INC	REQ BY MPO FEASIBILITY S LUDES RESURFACING FROI	TUDY UNDER 4118583/ M W. OF I-95 TO RCA B	01MPO PRIORITY#4 PH52 = JPA LV/PH52-LF=\$3,148K =CITY JPA	A W/CITY OF PALM E +\$700K FOUNDATION	BEACH N
ROW	DDR	1,000,000	0	0	0	0	1,000,000
То	otal	1,000,000	0	0	0	0	1,000,000
	Prior Years Cost	61,717,998	Future Years Cost		Total	Project Cost	62,717,998
	EACH OPERATIONS CENTE FIXED CAPITAL OUTLAY	R - Proj# 4319205			Length: .000 MI Lead Agency: FDOT	*Non-SIS*	
			ERS SWITCH INSTALLATION/ XX (CONTRACTUAL SERVIC		/IENT) 55150200-100777-17-\$15,0	000(PARKING LOT SE	EAL COAT)
CST	FCO	85,000	0	0	0	0	85,000
CST	DIH	2,000	0	0	0	0	2,000
MNT	D	15,000	0	0	0	0	15,000
Тс	otal	102,000	0	0	0	0	102,000
	Prior Years Cost		Future Years Cost		Total	Project Cost	102,000

APPENDIX A

GLOSSARY

NAME
Capital
Construction Scheduled
Design Build
Environmental
Contract Incentives
Maintenance
Miscellaneous Construction Scheduled
Operations
Project Development and Environmental
Preliminary Engineering Scheduled
Planning Scheduled
Right of Way Acquisition Scheduled
Railroad & Utilities

^{*}For Fund Code Glossary, please see Fund Summary on page 13.

APPENDIX B

MPO Priority Projects
(Available on www.PalmBeachMPO.org/priority-projects)

APPENDIX C

Annual Listing of Obligated Projects (Available on www.PalmBeachMPO.org/TIP)

APPENDIX D

TIP Amendments and Modifications

(Available on www.PalmBeachMPO.org/TIP)

APPENDIX E

Eastern Federal Lands Highway Division FY17-20 TIP

(Available on www.PalmBeachMPO.org/TIP)